# **UK Micro Cap Fund**

# **Fund objective**

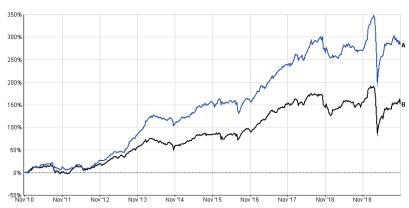
To achieve long-term capital growth through investment primarily in equities of UK companies. Investment will primarily be in an actively managed portfolio of equities of smaller UK companies traded on AIM and other UK markets which are considered to have potential for capital growth.

Investing in smaller companies, including AIM companies, can carry greater risks than those usually associated with investing in larger companies and your capital is at risk.

### **Fund rank**

Financial Express (FE) Rank 4/43 over 10 years to 31 October 2020.

# **Fund performance**



- A LF Gresham House UK Micro Cap A Acc in GB (283.58%)
- B IA UK Smaller Companies TR in GB (152.22%)

Source: Data from Financial Express based on the returns of the A share class, 10-year return to 31 October 2020.

# **Cumulative performance**

| Cumulative returns                    | 1 month | YTD    | 1 year | 3 year | 5 year | 10 year | Since launch<br>(19 May 2009) |
|---------------------------------------|---------|--------|--------|--------|--------|---------|-------------------------------|
| LF Gresham House UK<br>Micro Cap Fund | -1.2%   | -10.1% | 3.4%   | 14.0%  | 50.9%  | 283.6%  | 346.9%                        |
| IA UK Smaller Companies               | 0.4%    | -12.0% | -1.2%  | -0.5%  | 36.7%  | 152.2%  | 283.2%                        |
| Quartile                              | 4       | 2      | 2      | 1      | 2      | 1       | 2                             |

# Discrete performance

| Discrete annual returns to month ending 31 October | 2020  | 2019 | 2018  | 2017  | 2016 |
|--|-------|------|-------|-------|------|
| LF Gresham House UK<br>Micro Cap Fund              | 3.4%  | 1.2% | 9.0%  | 29.6% | 2.2% |
| IA UK Smaller Companies                            | -1.2% | 4.6% | -3.7% | 31.6% | 4.4% |

Source: Financial Express



# **Fund Managers**







**Co-Manager**Brendan Gulston
10 years' experience

### **Fund information**

Launch date 19 May 2009

Fund size £231.1m

**Fund sector**IA UK Smaller Companies

Number of holdings

Portfolio turnover rate 36%

**Fund price** 172.81p C Acc, (as at 31.10.2020)

Pricing 12:00 noon (GMT)

ISA eligible

# Ratings









© 2019 Morningsta; Inc. All rights reserved. The information contained herein: (I) is proprietary to Morningstar and/or its content providers; (2) may not be copied or distributed, and (3) is not warranted to be accurate, complete, or timely. Neither Morningstar nor its content providers are responsible for any damages or losses action from a wur, sed this information. Dest nethorizones is no a recenter of future resist.

# **Fund stats**

| Risk ratio | 3 year | 5 year | 10 year |
|------------|--------|--------|---------|
| Volatility | 18.30  | 15.56  | 13.45   |
| Alpha      | 4.04   | 2.40   | 5.31    |
| Beta       | 0.88   | 0.84   | 0.84    |
| Sharpe     | 0.05   | 0.33   | 0.81    |
| Info Ratio | 0.83   | 0.33   | 0.68    |



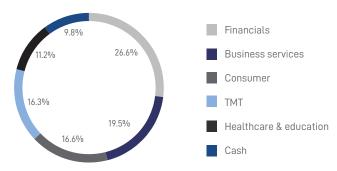
# Top 10 holdings

| Holding                               | Description   | NAV  |
|---------------------------------------|---|------|
| XPS Pensions Group                    | Actuarial consultancy                                 | 4.4% |
| Mattioli Woods                        | Pensions consultancy                                  | 4.0% |
| Inspired Energy                       | Energy procurement consultancy                        | 3.4% |
| Alpha Financial Markets<br>Consulting | Financial consultancy services                        | 3.3% |
| Knights Group                         | Legal services  | 3.3% |
| Diaceutics                            | Pharmaceutical data analytics and services            | 3.3% |
| Randall & Quilter                     | Legacy acquisitions and programme management services | 3.2% |
| Kape Technologies                     | Online security platform and software solutions       | 3.0% |
| Mortgage Advice Bureau                | Advisory network                                      | 3.0% |
| S4 Capital                            | Digital advertising and marketing services company    | 2.9% |

# Platforms hosting the Fund

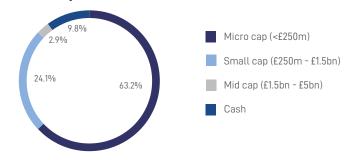
- + Aegon
- + All funds
- + Alliance Trust
- + Ascentric
- + Aviva
- + Black Diamond
- + BNY Mellon
- + Defaqto
- + FNZ
- + FundsNetwork
- + Hubwise
- + James Hay
- + Novia
- + Nucleus
- + Raymond James
- + Seven Investment
- + Standard Life Wrap
- Standard Life WrapStandard Life Elevate
- \_
- + Zurich

#### **Sector allocation**



Source: Gresham House Asset Management (portfolio at 31 October 2020)

# Market cap breakdown



Source: Gresham House Asset Management (portfolio at 31 October 2020)

# Primary share class information

|                                   | C Institutional Class |              |  |
|-----------------------------------|-----------------------|--------------|--|
| Туре                              | Acc                   | Inc          |  |
| Minimum investment                | £10,000               | £10,000      |  |
| Minimum top up                    | £1,000                | £1,000       |  |
| Minimum regular savings plan      | n/a                   | n/a          |  |
| Initial charge (fully discounted) | Up to 2.50%           | Up to 2.50%  |  |
| Annual management charge          | 0.90%                 | 0.90%        |  |
| Ongoing Charges                   | 0.98%                 | 0.98%        |  |
| ISIN code                         | GB00BV9FYS80          | GB00BV9FYT97 |  |
| SEDOL code                        | BV9FYS8               | BV9FYT9      |  |
| MEX ID                            | CGAAOU                | CGAAOV       |  |

#### **Contact details**

Mike Woolley Head of Wholesale Retail Funds 0203 903 0561 m.woolley@greshamhouse.com Andy Gibb Director, Sales 0203 372 2808 a.gibb@greshamhouse.com

# Index weighting

| AIM       | 72.0% |
|-----------|-------|
| Small Cap | 11.2% |
| Other     | 7.0%  |
| Cash      | 9.8%  |

### **Portfolio Manager**

Gresham House Asset Management Ltd (GHAM)
As the operating business of Gresham House
plc, GHAM manages funds and co-investments
across a range of differentiated alternative
investment strategies for third-party clients.
Gresham House plc (ticker: LON:GHE) is a
London Stock Exchange quoted specialist
asset manager with c.£3.3bn assets under
management, as at 30 June 2020.

#### **Risks**

- The value of the fund and the income from it is not guaranteed and may fall as well as rise. As your capital is at risk you may get back less than you originally invested
- + Past performance is not a reliable indicator of future performance
- Funds investing in smaller companies may carry a higher degree of risk than funds investing in larger companies. The shares of smaller companies may be less liquid than securities in larger companies
- You should note that your tax treatment in relation to any investments will depend
  on your individual circumstances and may be subject to change in the future.
   Governments may change the tax rules which affect you or the funds in which you
  have invested

Gresham House is authorised and regulated by the Financial Conduct Authority. Unless otherwise indicated, all information is as at 31 October 2020 and refers to the A share class and is sourced from Financial Express and Gresham House. The information should not be construed as an invitation, offer or recommendation to buy or sell investments, shares or securities or to form the basis of a contract to be relied on in any way. Gresham House provides no guarantees, representations or warranties regarding the accuracy of this information. No third-party liability is accepted by Gresham House, its members and employees, or its affiliates and their directors, in respect of errors and omissions, other than under the duties and liabilities of the Financial Services and Markets Act 2000. Before entering into an investment agreement in respect of an investment referred to in this document, you should consult your own professional and / or investment adviser. This document is provided for the purpose of information only and before investing you should read the Prospectus and the key investor information document (KIID) as they contain important information regarding the fund, including charges, tax and fund specific risk warnings and will form the basis of any investment. The prospectus, KIID and application forms are available from Link Fund Solutions, the Authorised Corporate Director of the Fund (Tel. No. 0345 922 0044). Investors are reminded that past performance is not indicative of future results. No person, especially those who do not have professional experience in matters relating to investments, must rely on the contents of this Factsheet. If you are in any doubt as to the matters contained in this Factsheet, you should seek independent advice where necessary. This Factsheet has not been submitted to or approved by the securities regulatory authority of any state or jurisdiction. This Factsheet is intended for distribution in the United Kingdom only. Any dissemination or unauthorised use of this Factsheet outs

committed to meeting the needs and expectations of all stakeholders and welcomes any suggestions to improve its service delivery. www.greshamhouse.com

Important Information: This document is a financial promotion issued by Gresham House Asset Management Limited (Gresham House) under Section 21 of the Financial Services and Markets Act 2000.