

Specialists in sustainable alternatives

Gresham House plc

Shareholder webinar

15 March 2022



Capturing the growth opportunity

Notice to recipients



This presentation (the Presentation) is issued on a confidential basis by Gresham House for information purposes only. This Presentation, its contents and any information provided or discussed in connection with it are strictly private and confidential and may not be reproduced, redistributed or passed on, directly or indirectly, to any other person or published, in whole or in part, for any purpose, without the consent of Gresham House (provided that you may disclose this Presentation on a confidential basis to your legal, tax or investment advisers (if any) for the purposes of obtaining advice).

Your acceptance of delivery of any part of the Presentation constitutes unconditional acceptance of the terms and conditions of this notice.

This Presentation does not itself constitute an offer to subscribe for or purchase any limited partnership interests or other securities. This Presentation is not intended to be relied upon as the basis for an investment decision, and is not, and should not be assumed to be, complete. It is provided for information purposes only. Any investment is subject to various risks, none of which are outlined herein. All such risks should be carefully considered by prospective investors before they make any investment decision.

You are not entitled to rely on this Presentation and no responsibility is accepted by Gresham House or any of its directors, officers, partners, members, agents or advisers or any other person for any action taken on the basis of the content of this Presentation. Gresham House does not undertake to provide the recipient with access to any additional information or to update this Presentation or to correct any inaccuracies therein which may become apparent.

No undertaking, representation, warranty or other assurance, express or implied, is made or given by or on behalf of Gresham House or any of its respective directors, officers, partners, members, agents or advisers or any other person as to the accuracy or completeness of the information or opinions contained in this Presentation and no responsibility or liability is accepted by any of them for any such information or opinions.

Past performance is not indicative of future results. The value of investments may fall as well as rise and investors may not get back the amount invested. Changes in rates of foreign exchange may cause the value of investments to go up or down.

No representation is being made that any investment will or is likely to achieve profits or losses similar to those achieved in the past, or that significant losses will be avoided.

The internal rates of return or IRRs presented on a "gross" basis do not reflect any management fees, carried interest, taxes and allocable expenses of the kind that will be borne by investors in a fund, which in the aggregate may be substantial.

Statements contained in this Presentation that are not historical facts are based on current expectations, estimates, projections, opinions and beliefs of Gresham House. Such statements involve known and unknown risks, uncertainties and other factors, and undue reliance should not be placed thereon. In addition, this Presentation contains "forward-looking statements." Actual events or results or the actual performance of the Fund may differ materially from those reflected or contemplated in such forward-looking statements.

Certain economic and market information contained herein has been obtained from published sources prepared by third parties and in certain cases has not been updated through the date hereof. While such sources are believed to be reliable, neither Gresham House nor any of its directors, partners, members, officers or employees assumes any responsibility for the accuracy or completeness of such information.

No person, especially those who do not have professional experience in matters relating to investments, must rely on the contents of this Presentation. If you are in any doubt as to the matters contained in this Presentation you should seek independent advice where necessary. This Presentation has not been submitted to or approved by the securities regulatory authority of any state or jurisdiction.

For the Attention of United Kingdom Investors

This Presentation is intended for distribution in the United Kingdom only to persons who: (i) have professional experience in matters relating to investments, who are investment professionals, high net worth companies, high net worth unincorporated associations or partnerships or trustees of high value trusts, and investment personnel of any of the foregoing (each within the meaning of the Financial Services and Markets Act 2000 (Financial Promotion) Order 2005).

'Gresham House' pertains to, as relevant: Gresham House plc, Gresham House Asset Management Ltd, Gresham House Holdings Ltd

Presentation team





Tony Dalwood

Chief Executive

- Leads the Group and is Chairman of the Investment Committee, overseeing balance sheet capital allocation
- Background in fund management (public and private equity) and building asset management businesses
- Previously CEO at SVG Advisers (formerly Schroder Ventures (London) Limited) and Director of PDFM (UBS Global Asset Management)



Kevin Acton
Chief Financial Officer

- Oversees the Group finance function for Gresham House plc, including divisional entities
- Chartered Accountant with background in finance and operations within private equity and debt opportunity funds
- Formerly at Oaktree Capital, 3i Group, Deloitte



Specialists in alternatives



Gresham House is a specialist alternative asset management group, quoted on the London Stock Exchange (GHE.LN), providing funds, direct investments and tailored investment solutions, including co-investment.

- Specialists in five areas of alternative investment
- Growing organically and through acquisition, developing our investment pipeline
- Committed to operating responsibly and sustainably, building long-term value across our portfolio







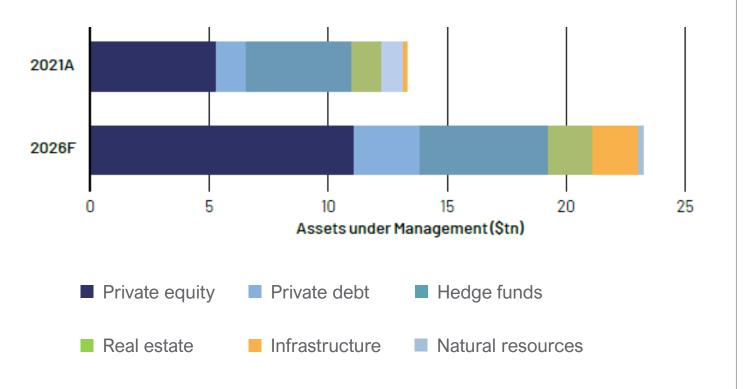




Supported by strong market trends



Alternative assets under management and Forecast 2010-2026¹



- Alternative assets under management set to continue to grow strongly from \$13.32tn globally at the end of 2021 to \$23.21tn by 2026¹
- Global sustainable fund assets doubled in just a six-month period to reach \$3.9tn in September 2021²
- ESG funds have shown resilience in the face of global crises
- Gresham House well positioned at both product and group levels

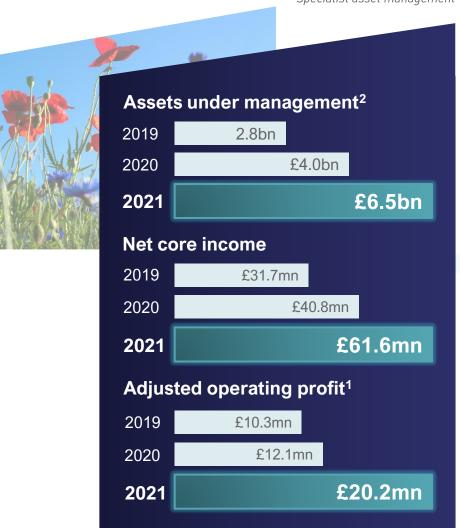
^{1.} Preqin Forecasts, January 2022

^{2.} Morningstar, November 2021

2021 Annual Results

Gresham House
Specialist asset management

- AUM up 65% in FY21 to £6.5bn
- Organic AUM growth of £1.9bn, an increase of c.50%
- Net core income increased by 51% to £61.6mn³
- Adjusted operating profit¹ of £20.2mn up 67% on FY20
- Adjusted operating margin improved to 32.7% (FY20 29.6%)
- ROCE³ of **34.1%** (FY20 16.0%)
- Strong cash generation and balance sheet to capture growth opportunities in 2022



^{1.} The net trading profit of the Group after charging interest, before depreciation, amortisation, share-based payments relating to acquisitions, profits and losses on disposal of tangible fixed assets, net performance fees, net development gains and exceptional items

^{2.} As at 31 December 2021

^{3.} For the 12 month period to 31 December 2021

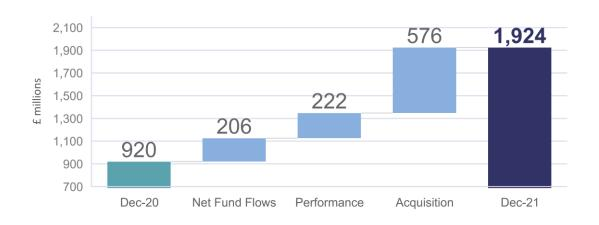


2021 AUM progression update +£2.5bn



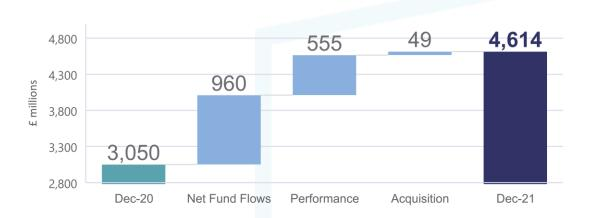
Strategic Equity

- AUM growth of £1.0bn (+109%)
- Robust net fund inflows of £206mn from open-ended funds and Baronsmead VCTs
- Portfolio value increased by £222mn as market recovers
- Appian and Mobeus VCTs acquisitions added £576mn to AUM



Real Assets

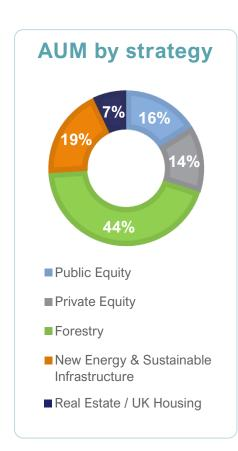
- AUM growth of £1.5bn (+51%)
- Fundraising of £960mn, including c.£430mn in Australia
- Performance added a further £555mn
- Acquisition of Appian added £49mn to Housing funds



Figures from 31 December 2020 to 31 December 2021

Quality and diversification of AUM









- Operate in specialist markets with average gross revenue margin of c.1%
- Asset classes less correlated to equity market movements
- Long-term lock up funds
- 14-year weighted average LP fund life
- c.90% AUM in closed-ended/listed vehicles

Income statement



Exceptional growth in a challenging environment

- Net core income +51% to £61.6mn (FY20: £40.8mn)
- Long-term revenue streams weighted average length of management contract of 14 years on £2.0bn of AUM
- Adjusted operating profit up 67% to £20.2mn
- Adjusted operating margin improved to 33% (FY20 30%)
- Portfolio performance driving net performance fees of £1.7mn (FY20: nil)
- Net development gains of £1.8mn (FY20: £1.0mn)

Income Statement for the 12 months to 31 December	2021 £mn	2020 £mn
Net core income	61.6	40.8
Administrative overheads (excl. Amortisation, Depreciation and Exceptional items)	(41.1)	(28.7)
Finance costs	(0.3)	-
Adjusted operating profit	20.2	12.1
Performance fees net of costs	1.7	-
Realised gains of development projects net of costs	1.8	1.0
Adjusted operating profit, performance fees and realised gains net of costs	23.7	13.1
Amortisation, depreciation and profit on disposal of fixed assets	(9.5)	(8.9)
Exceptional items	(3.2)	(1.8)
Share based payments and remuneration related to acquisitions	(1.1)	(0.6)
Gains/(losses) on investments (incl. associates and other fair value movements)	6.2	0.1
Tax	(4.1)	(1.1)
Net operating profit/ (loss) after tax	12.1	0.8
Adjusted operating margin	33%	30%

Past performance is not necessarily an indicator of future performance. Capital at risk.

Balance sheet



A strong balance sheet: well positioned for growth

- Tangible / realisable assets comprise cash and investments totalling £78.3mn (2020: £45.1mn)
- **Cash of £40.3mn** (2020: £21.9mn)
- Undrawn RCF of £20.0mn
- Opportunities for balance sheet use in the next
 12-24 months
 - Product development renewables and battery storage projects
 - Cornerstone new fund products

Balance Sheet as at	Dec 2021 £mn	Dec 2020 £mn
Assets		
Investments ¹	38.0	23.2
Cash	40.3	21.9
Tangible / realisable assets	78.3	45.1
Intangible assets	95.0	60.0
Other assets	36.2	18.1
Total assets	209.5	123.2
Liabilities		
Borrowing	-	-
Contingent consideration	22.7	6.9
Other creditors	40.4	19.8
Total liabilities	63.1	26.7
Net assets	146.4	96.5

The above presentation of the Group's balance sheet highlights the Group's direct exposure to those vehicles and entities that it has invested in. We have therefore adjusted the IFRS statement of financial position for the following items which are required to be consolidated under IFRS 10 to present the Group on an investment basis: DevCo Projects - included the "Assets of a disposal group held for sale" (£15.7m) and "Liabilities of a disposal group classified as held for sale" (£6.4m); included "investment in associates" (£11.0mn); included "investments in development projects (£2.0m); Gresham House Forestry Friends and Family Fund LP - reduced the value by the non-controlling interest amount (£0.8mn) to show the Group's underlying exposure to this fund. Past performance is not necessarily an indicator of future performance. Capital at risk.

Cash flow



Investing to grow the business

- Cash at 31 December 2021 of £40.3mn
- Raised net £40.5mn in September 2021 for acquisition of Mobeus VCTs and growth opportunities
- Deployed £9.6mn in growth areas of:
 - Battery storage and renewables: £12.3mn investment and £4.2mn sale of existing projects
 - Warehousing assets to aide new fund launches: £1.1mn
 - GP investment in new fund launches £1.0mn ReSI LP

Cash flow for the 12 months to 31 December	2021 £mn	2020 £mn
Net cash generated from operations	21.1	17.6
Corporation Tax & Interest paid	(1.1)	(1.9)
Net cash flow from operating activities	20.0	15.7
Devco investments & sales	(8.1)	4.4
Investments and Associates	1.4	2.2
Deferred consideration paid	(1.4)	(9.8)
Acquisitions	(0.3)	(8.0)
Purchase/ sale of fixed assets	(1.2)	(0.8)
Net cash flow from investing activities	(9.6)	(12.0)
Net shares issuance proceeds	20.5	7.9
Share based payments settled in cash	(9.7)	(7.1)
Dividends, lease and other	(2.8)	(2.0)
Net cash flow from financing activities	8.0	1.2
Increase in cash and cash equivalents	18.4	2.5
Opening cash	21.9	19.4
Closing cash	40.3	21.9

Balance sheet - potential uses of capital



Forestry



• £5-7mn - warehouse assets and GP commitments

New Energy & Sustainable Infrastructure



New Energy: £8-15mn - Battery storage projects

New Energy: £10mn - Renewables

Climate Transition: £5mn - Seeding potential product

Housing



Up to £2mn - GP commitments

Public Equity



£5mn - alignment through investment in SEC plc

Private Equity



Up to £5mn - alignment through potential new mandate

- Target 20% ROCE in medium term
- £40mn cash and £20mn RCF
- Opportunities to invest up to £40mn via disciplined IC process
- Well positioned to use capital to target key growth business areas
 - Warehousing pipeline prior to launching new funds
 - Investing in pipeline to support growth of existing funds
 - Investing alongside clients to enhance alignment

Potential uses of capital includes opportunities for the Group to invest in a number of projects or funds. This investment is not guaranteed and is subject to IC and in some instances Board approval. Targets only and not guaranteed.



Gresham House five-year plan - GH25



Financial targets

- Double shareholder value
- AUM £8bn+
- EBITDA margins 40%+
- ROCE 15%+ increased to +20%¹
- Dividend policy of 3x cover²

Strategic targets

- Leaders in ESG and sustainable investing
- Majority investment products outperforming
- Significant market share in specialist products
- International presence established
- Client diversification and depth
- Gresham House brand and goodwill recognition

^{1.} Return on Capital Employed (ROCE) defined as (adjusted operating profit + net performance fees + net Development Gains) / opening Net Assets. Target is over the medium term by the end of GH25 2. Target adjusted operating profit cover by the end of GH25

^{2.} ranget adjusted operating profit cover by the end of GH25

Strategic highlights

- International expansion
 - Ireland: Appian acquisition
 - Australia: further forestry mandate
- Recognised for leadership in sustainable investment through fund performance and award wins
- Increased client diversification
- Mobeus VCTs acquisition
- New Audit Committee Chair Designate appointed Sarah Ing







Sustainable investment highlights

- Listed as a signatory to 2020 UK Stewardship Code
- Board-level Sustainability Committee established
- Corporate Sustainability Strategy launched
- Initial TCFD reporting roadmap to setting net zero targets and Group climate impact scenario modelling









Creating shareholder value



Continuing to develop through acquisition and organic growth

Successful delivery of our business model creates long-term sustainable management fees and carried interest, creating value for clients and shareholders.

- Partnership with clients
- S Long-term alignment
- Sustainable investment outperformance
- **Attracting and retaining top talent**

Remaining focused on

- □ Profit growth
- Cash generation and balance sheet



Why invest?



Quality of earnings and long-term revenue visibility

LP funds average contract life: 14 years

90% of AUM in closed-ended / listed vehicles

High gross revenue margins: 1%

Delivering strategic goals



Organic growth 50% in 2021

Sustainability leadership in ESG

International expansion Ireland, Australia

Why invest?



Proven acquisition and investment track record



Acquisition performance typically 20%+ ROCE

Balance sheet capital accelerates
AUM growth

Long-term alignment



Senior management and employees own c.10%

LTIP aligned with GH25 delivery and shareholder
value creation

2022 growth priorities



Forestry



- Fundraising for forestry 'Growth and sustainability' fund
- International Forestry Fund use of balance sheet for warehousing

New Energy & Sustainable Infrastructure



Continue to grow GRID and develop international battery energy storage platform opportunity

- Develop utility-scale battery energy storage projects as part of the exclusive pipeline with GRID to enable continued growth and recognition of development gains by the Group
- Further closes of BSIF II and Climate Transition opportunities

Housing



Further closes of Gresham House ReSI LP fund, the shared ownership housing fund

- Residential Secure Income plc capital raise opportunities
- Build to Rent and PRS platform scaling

Public Equity



 Expand fundraising for LF Gresham House UK Multi Cap Income Fund, alongside growing LF Gresham House UK Smaller Companies Fund. Both have strong investment performance

Private Equity



Fundraising for Baronsmead and Mobeus VCTs, alongside successful deployment of capital

The growth opportunity



Gresham House's asset classes demonstrate considerable potential for market growth.

	Current position	Pipeline	Market opportunity
New Energy Battery energy storage	0.4GW capacity	1.1GW pipeline in GRID	15GW by 2025 ¹
Sustainable Infrastructure	£0.2bn capital committed	£1.6bn pipeline	£1trn across six subsectors ²
Real Estate Housing	£0.3bn committed 1,499 homes	£1.4bn pipeline 13,000 homes	£10bn per annum UK market ³
Forestry	£0.6bn acquired in 2021	£0.5bn pipeline	£10bn international acquisition market ⁴
Strategic Equity	£1.0bn AUM Public £0.9bn AUM Private (VCT)	Maintain top performanceInvestment in distributionContinued demand for VCTs	£2.5bn Public Equity strategy UK capacity £1.5bn VCT capacity ⁵

^{1.} National Grid Future Energy Scenarios paper

^{2.} Estimated investible universe across the six target subsectors of Resource Efficiency, Digital inclusion, Regeneration, Waste Solutions, Decarbonisation and Health & Education

^{3. £5}bn of shared ownership housing per <u>UK House Price Index for October 2021 (gov.uk) Shared ownership (England): the fourth tenure? - House of Commons Library (parliament.uk)</u>. £5bn of build to rent properties per Savills Build to Rent paper Prepared for the British Property Federation (bpf.org.uk), Q1 2021

^{4.} Gresham House estimated international forestry acquisition market

^{5.} Gresham House estimated market capacity for small cap funds in the UK of £2.5bn and the UK VCT market capacity of £1.5bn

Conclusion



Strong period of AUM growth in 2021 - AUM increased by 65% to £6.5bn Strong adjusted operating profit growth of 67% to £20.2mn (2020: £12.1mn) Completed acquisition of Mobeus VCTs, enhancing our specialist VCT business International expansion delivered through completion of Appian Asset Management acquisition and Australian forestry mandate Sustainable investment solutions continue to make a positive social impact Cash of £40.3mn and RCF of £20.0mn leaves the Group well positioned for opportunities in 2022 Identified platforms to scale in 2022 and upgraded GH25 targets

Past performance is not necessarily a guide to future performance. Capital at risk.



Get in touch



Media relations

Houston PR

gh@houston.co.uk

+44 (0)20 4529 0549

Broker support

Canaccord Genuity Limited - Nominated Adviser and Joint Broker

Bobbie Hilliam / Georgina McCooke

+44 (0)20 7523 8000

Jefferies International Limited - Financial Adviser and Joint Broker

Paul Nicholls / Max Jones

+44 (0)20 7029 80