LF Gresham House

December 2021

UK Multi Cap Income Fund

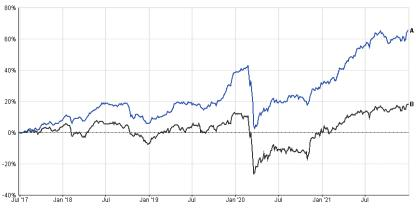
Fund objective

To achieve income with the potential for capital growth, over any five year period, after all costs and charges have been taken. Capital invested is at risk and there is no guarantee the objective will be achieved over any time period.

Fund rank

FE Analytics rank 2/84 over 3 years to 31 December 2021.

Fund performance



• A - LF Gresham House UK Multi Cap Income C Acc in GB (65.44%)

• B - IA UK Equity Income TR in GB (18.35%)

Source: FE Analytics based on the returns of the C share class, net of charges, since launch to 31 December 2021.

Cumulative performance

Cumulative returns month ending 31 December	1 month	3 months	1 year	3 years	Since launch (30 June 2017)
LF Gresham House UK Multi Cap Income Fund	4.6%	2.8%	26.3%	55.8%	65.4%
IA UK Equity Income	4.8%	3.2%	18.4%	26.9%	18.4%
Quartile	3	3	1	1	1

Discrete performance

2021	2020	2019	2018	2017	2016
26.3%	-5.6%	30.6%	-2.4%	-	-
18.4%	-10.7%	20.1%	-10.5%	11.3%	8.8%
	26.3%	26.3% -5.6%	26.3% -5.6% 30.6%	26.3% -5.6% 30.6% -2.4%	26.3% -5.6% 30.6% -2.4% -

Source: FE Analytics, net of charges, as at 31 December 2021.

Fund statistics

Risk ratios month ending 31 December	Volatility	Alpha	Beta	Sharpe	Info Ratio	
LF Gresham House UK Multi Cap Income Fund	16.38	8.05	0.81	0.76	0.95	
IA UK Equity Income	18.30	0.00	1.00	0.26	0.00	

Source: FE Analytics, based on three years to 31 December 2021. Volatility, Alpha, Beta, Sharpe and Info Ratio are benchmarked against the Fund's own sector average.

Dividends

XD date	Pay date	Dividend	
March 2021	May 2021	0.90p	
June 2021	August 2021	1.76p	
September 2021	November 2021	1.64p	
December 2021	February 2022	1.12p*	
	XD date March 2021 June 2021 September 2021	XD datePay dateMarch 2021May 2021June 2021August 2021September 2021November 2021	

*Estimated rates, actual rates to be confirmed prior to 28 February 2022

Capital at risk. Past performance is not a reliable indicator of future performance. Portfolio investments in smaller companies typically involve a higher degree of risk.

Gresham House

Fund managers





Co-Manager Ken Wotton 21 years' experience **Co-Manager** Brendan Gulston 11 years' experience

Fund information

Launch date 30 June 2017

Fund size £205.2m

Fund sector IA UK Equity Income

Number of holdings 47

Portfolio turnover rate

Fund price 165.44p (as at 31 December 2021)

Pricing 12:00 noon (GMT)

ISA eligible Yes

Ratings



© 2020 Morningstar, Inc. All rights reserved. The information contained herein: (1) is proprietary to Morningstar and/or its content providers, (2) may not be copied or distributed; and (3) is not warranted to be accurate, complete, or timely. Neither Morningstar nor its content providers are responsible for any damages or losses arising from any use of this information. Past performance is no guarantee of future results.

Useful definitions

Volatility

is a statistical measurement that, when applied to an investment fund, expresses its volatility, or risk. It shows how widely a range of returns varied from the fund's average return over a particular period.

Alpha

is a measure of a fund's over-or-underperformance in comparison to the benchmark of the fund. Alpha represents the extra value the manager's activities have contributed, the greater the alpha, the greater the outperformance.

Beta

is a statistical estimate of a fund's volatility in comparison to its benchmark. It depicts how sensitive the fund is to movements in the section of the market that comprises the benchmark.

Sharpe Ratio

is the level of a fund's return over and above the return of a notional risk-free investment, such as cash or government bonds. The difference in returns is then divided by the fund's standard deviation (volatility). This is an indication of the amount of excess return generated per unit of risk. In general it is considered that the higher the Sharpe ratio, the better.

Information Ratio

is a risk-adjusted measure of actively managed fund performance. It assesses the degree to which a manager uses skill and knowledge to enhance the fund returns. The higher the information ratio, the better. It is generally considered that a figure of 0.5 reflects a good performance, 0.75 very good, and 1 outstanding.



Top 10 holdings

Holding	Description	NAV
Telecom Plus	Multi-utility supplier	3.4%
B&M	General merchandise discount retailer	3.4%
GlaxoSmithKline	Multinational pharmaceutical company	3.2%
3i	International investor focused on private equity, infrastructure, and debt management	3.2%
XPS Pensions Group	Actuarial consultancy	2.7%
Balfour Beatty	International construction group	2.7%
Duke Royalty	Specialist royalty investment company	2.5%
Currys	Electrical and telecommunications retailer and services provider	2.5%
FRP Advisory Group	Insolvency practitioner	2.4%
Premier Foods	Manufacturer of a range of branded and proprietary products	2.4%

Platforms hosting the Fund				
+ Aegon	+ Cofunds	+ Novia		
+ AJ Bell	+ Defaqto	+ Nucleus		
+ All funds	+ Embark	+ Raymond James		
+ Alliance Trust	+ FNZ	+ Seven Investment		
+ Ascentric	+ FundsNetwork	Management		
+ Aviva	+ Hubwise	+ Standard Life Wrap		
+ Black Diamond	+ Interactive Investor	+ Standard Life Elevate		
+ BNY Mellon	+ James Hay	+ Transact		
		+ Zurich		

Primary share class information

	C Sterling	
Туре	Acc	Inc
Minimum investment	£10,000	£10,000
Minimum top up	£1,000	£1,000
Minimum regular savings plan	n/a	n/a
Initial charge (fully discounted)	Up to 2.50%	Up to 2.50%
Annual management charge	0.75%	0.75%
Ongoing Charges	0.84%	0.84%
ISIN code	GB00BYXVGS75	GB00BYXVGT82
SEDOL code	BYXVGS7	BYXVGT8
MEX ID	CGAFC	CGAFD

Contact details

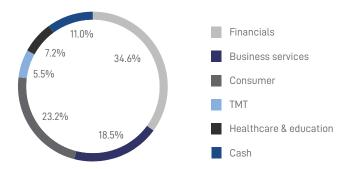
Chris Elliott Head of Wholesale Retail Funds +44 (0) 78279 20066 c.elliott@greshamhouse.com

Andy Gibb Director, Sales +44 (0) 78490 88033 a.gibb@greshamhouse.com

Important Information:

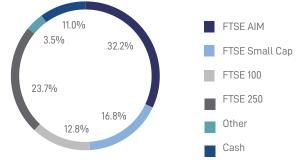
The information contained in this document (the "Document") is being communicated in the United Kingdom for the purposes of section 21 of Financial Services and Markets Act and has been approved by Gresham House Asset Management Limited ("GHAM" or the "Manager"). GHAM whose registered office is at 5 New Street, London, EC4A 3TW is a company authorised and regulated by the Financial Conduct Authority. The information should not be construed as an invitation, offer or recommendation to buy or sell investments, shares, or securities or to form the basis of a contract to be relied on in any way. GHAM provides no guarantees, representations, or warranties regarding the accuracy of this information. No third-party liability is accepted by GHAM, its members and employees, or its affiliates and their directors, in respect of errors and omissions, other than under the duties and liabilities of the Financial Services and Markets Act 2000. Potential investors are advised to independently review and/or obtain independent professional advice and draw their own conclusions regarding the economic benefit and risks of investing in the securities and legal, regulatory, credit, tax, and accounting aspects in relation to their particular circumstances. The recipient should consult its tax, legal, and accounting or other advisers about the issues discussed herein and shall be solely responsible for evaluating the risks and merits involved in the content of this document. This document. The prospectus, MID and application forms are available from Link Fund Solutions, the Authorised Corporate Director of the Fund (TeL No. 0345 922 0044). Investors are reminded that past performance is not indicative of future results. No person, especially those who do not have professional experience in matters relating to investments, must rely on the contents of this document tip our agric regulatory authority of any state or jurisdiction. This document is intended for distribution in the United Kingdom only. Any dissemination or unauthorised use

Sector allocation



Source: Gresham House Asset Management (portfolio at 31 December 2021)

Index weighting



Source: Gresham House Asset Management (portfolio at 31 December 2021)

Market cap breakdown

Micro Cap (<£250m)	15.5%
Small Cap (£250m - £1.5bn)	52.3%
Mid Cap (£1.5bn - £5bn)	7.6%
Large Cap (>£5bn)	13.6%
Cash	11.0%

Portfolio manager

Gresham House Asset Management Ltd (GHAM)

As the operating business of Gresham House plc, GHAM manages and advises funds and co-investments across a range of differentiated alternative investment strategies for third-party clients. Gresham House plc (ticker: LON:GHE) is a London Stock Exchange quoted specialist asset manager and adviser with c.£5.4bn AUM pro forma post-acquisition as at 10 September 2021. *Source: Gresham House plc*

Key risks

- + The value of the Fund and the income from it is not guaranteed and may fall as well as rise. As your capital is at risk you may get back less than you originally invested
- + Past performance is not a reliable indicator of future performance
- + Funds investing in smaller companies may carry a higher degree of risk than funds investing in larger companies. The shares of smaller companies may be less liquid than securities in larger companies