# LF Gresham House June 2021 UK Smaller Companies Fund

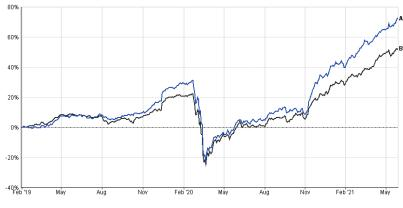
# **Fund objective**

To provide capital growth over the long term (in excess of five years). The fund will directly invest at least 70% of its assets in shares of smaller-sized UK companies. These are listed companies with a market capitalisation within the lowest 10% of the listed UK equities markets.

# Fund rank

Financial Express (FE) rank 7/51 over 1 year to 30 June 2021.

# **Fund performance**



• A - LF Gresham House UK Smaller Companies C Acc in GB (71.82%)

• B - IA UK Smaller Companies TR in GB (53.24%)

Source: Financial Express based on the returns of the C share class, net of charges, since launch to 30 June 2021.

# **Cumulative performance**

Cumulative returns month ending 30 June	1 month	YTD	3 months	1 year
LF Gresham House UK Smaller Companies Fund	-0.6%	22.3%	10.1%	67.9%
IA UK Smaller Companies	0.5%	19.9%	10.0%	53.1%
Quartile	3	2	2	1

# **Discrete performance**

Discrete annual returns month ending 30 June	2021	2020	2019	2018	2017	
LF Gresham House UK Smaller Companies Fund	67.9%	-3.2%	-	-	-	
IA UK Smaller Companies	53.1%	-6.6%	-6.2%	17.2%	36.3%	

Source: Financial Express, net of charges, as at 30 June 2021.



#### **Fund Manager**



**Fund Manager** Ken Wotton 20 years' experience

#### **Fund information**

**Launch date** 1 February 2019

Fund size £6.7m

**Fund sector** IA UK Smaller Companies

Number of holdings

**Fund price** 171.82p (as at <u>30 June 2021)</u>

**Pricing** 12:00 noon (GMT)

**ISA eligible** Yes

Past performance is not a reliable indicator of future performance.



# Top 10 holdings

Holding	Description	NAV
Augean	Waste management services provider	3.7%
Reach	Newspaper, magazine and digital publisher	3.4%
M&C Saatchi	Advertising agency	2.6%
LSL Property Services	Residential property services	2.5%
RPS Group	Professional services firm of consultants and service provider	2.4%
Redde Northgate	Commercial vehicle rental services	2.2%
Watkin Jones	Property development and construction	2.1%
Flowtech Fluidpower	Distributes technical fluid power products	2.1%
Alpha Financial Markets Consulting	Financial consulting services provider	1.9%
ULS Technology	Technology based services provider for mortgage brokers, solicitors, estate agents and lenders in housing market	1.9%

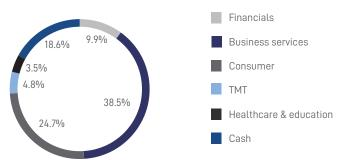
# Primary share class information

C Sterling	
Acc	Inc
£10,000	£10,000
£1,000	£1,000
n/a	n/a
2.50%	2.50%
0.90%	0.90%
1.71%	1.70%
GB00BH416G53	GB00BH416F47
BH416G5	BH416F4
LIUYA	LIOKJ
	Acc           £10,000           £1,000           n/a           2.50%           0.90%           1.71%           GB00BH416G53           BH416G5

# Key risks

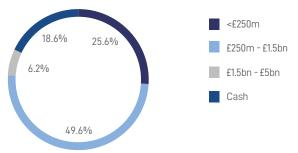
- + The value of the Fund and the income from it is not guaranteed and may fall as well as rise. As your capital is at risk you may get back less than you originally invested.
- + Past performance is not a reliable indicator of future performance.
- + Funds investing in smaller companies may carry a higher degree of risk than funds investing in larger companies. The shares of smaller companies may be less liquid than securities in larger companies

#### Sector allocation



Source: Gresham House Asset Management (portfolio at 30 June 2021)

#### Market cap breakdown



Source: Gresham House Asset Management (portfolio at 30 June 2021)

#### Index weighting

FTSE AIM	35.7%
FTSE Fledgling	0.0%
FTSE Small Cap	30.4%
FTSE 250	15.3%
Cash	18.6%

#### **Portfolio Manager**

#### Gresham House Asset Management Ltd (GHAM)

As the operating business of Gresham House plc, GHAM manages funds and co-investments across a range of differentiated alternative investment strategies for third-party clients. Gresham House plc (ticker: LON:GHE) is a London Stock Exchange quoted specialist asset manager with c.£4.0bn assets under management, as at 31 December 2020.

#### **Contact details**

Chris Elliott Head of Wholesale Retail Funds +44 (0) 78279 20066 c.elliott@greshamhouse.com Andy Gibb

Director, Sales +44 (0) 78490 88033 a.gibb@greshamhouse.com

# **Important Information**

This document is a financial promotion issued by Gresham House Asset Management Limited (Gresham House) under Section 21 of the Financial Services and Markets Act 2000. Gresham House is authorised and regulated by the Financial Conduct Authority. Unless otherwise indicated, all information is as at 30 June 2021 and refers to the C Accumulation share class and is sourced from Financial Express and Gresham House. The information should not be construed as an invitation, offer or recommendation to buy or sell investments, shares or securities or to form the basis of a contract to be relied on in any way. Gresham House provides no guarantees, representations or warranties regarding the accuracy of this information. No third-party liability is accepted by Gresham House, its members and employees, or its affiliates and their directors, in respect of errors and omissions, other than under the duties and liabilities of the Financial Services and Markets Act 2000. Before entering into an investment agreement in respect of an investment referred to in this document, you should consult your own professional and / or investment adviser. This document is provided for the purpose of information only and before investing you should read the Prospectus and the key investor information document (KIID) as they contain important information regarding the fund, including charges, tax and fund specific risk warnings and will form the basis of any investment. The prospectus, KIID and application forms are available from Link Fund Solutions, the Authorised Corporate Director of the Fund (TeL No. 0345 922 0044). Investors are reminded that past performance is not indicative of future results. No person, especially those who do not have professional experience in matters relating to investments, must rely on the contents of this Factsheet. If you are in any doubt as to the matters contained in this Factsheet, you should seek independent advice where necessary. This Factsheet has not been submitted to or approved by the securities regul