BARONSMEAD

Baronsmead Second Venture Trust plc

2020

Half-yearly report for the six months ended 31 March 2020



About Baronsmead Second Venture Trust plc

Our Investment Objective

Baronsmead Second Venture Trust is a tax efficient listed company which aims to achieve long-term investment returns for private investors.

Investment Policy

- To invest primarily in a diverse portfolio of UK growth businesses, whether unquoted or traded on AIM.
- Investments are made selectively across a range of sectors in companies that have the potential to grow and enhance their value.

Dividend Policy

- The Board will, wherever possible, seek to pay two dividends to Shareholders in each calendar year, typically an interim in September and a final dividend following the Annual General Meeting in February/March;
- The Board will use, as a guide, when setting the dividends for a financial year, a sum representing 7 per cent of the opening NAV of that financial year.

Shareholder choice

The Board wishes to provide shareholders with a number of choices that enable them to utilise their investment in Baronsmead Second Venture Trust in ways that best suit their personal investment and tax planning requirements and in a way that treats all shareholders equally.

- **Fund raising** | From time to time the Company seeks to raise additional funds by issuing new shares at a premium to the latest published net asset value to account for issue costs. This enables shareholders seeking additional investments to do so with taxation relief.
- **Dividend Reinvestment Plan** | The Company offers a Dividend Reinvestment Plan which enables shareholders to purchase additional shares through the market in lieu of cash dividends. Approximately 1,140,000 shares were bought in this way during the six months to 31 March 2020.
- **Buy back of shares** | From time to time the Company buys its own shares through the market in accordance with its share price discount policy. Subject to certain conditions, the Company seeks to maintain a mid market share price discount of approximately 5 per cent to net asset value.
- **Secondary market** | The Company's shares are listed on the London Stock Exchange and can be bought or sold by shareholders using a stockbroker or authorised share dealing service in the same way as shares of any other listed company.

Half-yearly report for the six months ended 31 March 2020

Financial Headlines

£18m

Funds raised

£18m raised in the period (£17.9m after costs).



Net asset value total return¹

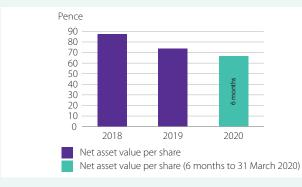
Net Asset Value ("NAV") total return to shareholders for every 100.0p invested at launch.

274.0p

3.0p

Dividends in the period

Interim dividend declared, to be paid 11 September 2020.



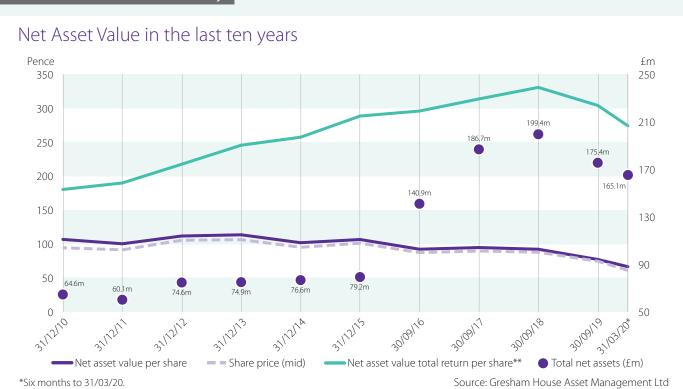
Net asset value per share¹

NAV per share decreased 9.8 per cent to 66.4p in the six month period ended 31 March 2020, before deductions of dividends.

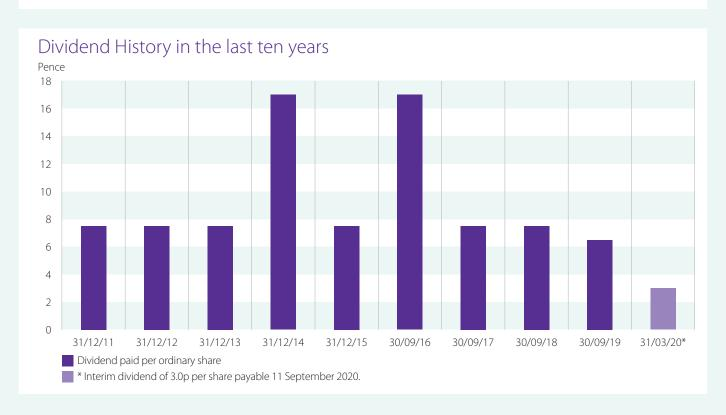
(9.8)%

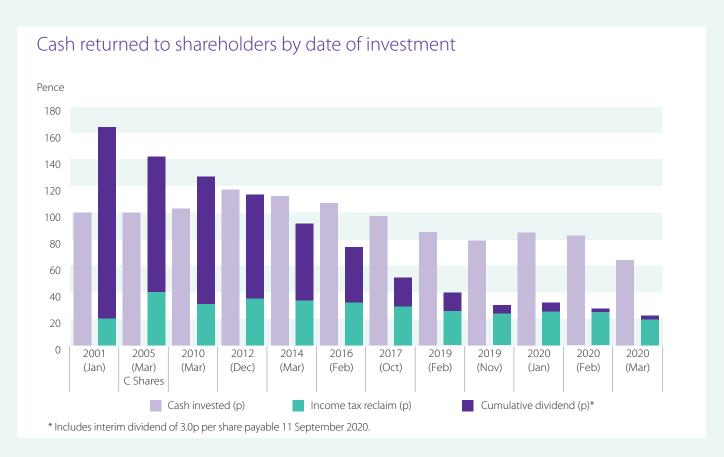
1. Alternative Performance Measure (APM) – please refer to glossary on page 20 for definitions.

Performance Summary



^{**}Net asset value total return (gross dividends reinvested) rebased to 100p.





The table below shows the cash returned to shareholders that invested in Baronsmead Second Venture Trust plc dependent on their subscription cost, including the income tax available to be reclaimed on the subscription.

				Cumulative	
		Income tax	Net cash	dividends	Return on
	Cash invested	reclaim	invested	paid#	cash invested#
Year subscribed	(p)	(p)	(p)	(p)	(%)
2001 (January)	100.0	20.0	80.0	144.3	164.3
2005 (March) - C share*	100.0	40.0	60.0	102.1	142.1
2010 (March)	103.1	30.9	72.2	96.0	123.1
2012 (December)	117.4	35.2	82.2	78.0	96.4
2014 (March)	112.4	33.7	78.7	58.0	81.6
2016 (February)	107.2	32.2	75.0	41.5	68.7
2017 (October)	97.5	29.2	68.2	21.5	52.1
2019 (February)	85.3	25.6	59.7	14.0	46.4
2019 (November)	78.9	23.7	55.2	6.5	38.2
2020 (January)	84.8	25.4	59.4	6.5	37.7
2020 (February)	82.5	24.8	57.7	3.0	33.6
2020 (March)	64.3	19.3	45.0	3.0	34.7

The total return could be higher for those shareholders who were able to defer a capital gain on subscription and the net sum invested may be less.

^{*} Dividends paid to C shareholders post conversion have been adjusted by the conversion ratio (0.85642528).

[#] Includes interim dividend of 3.0p per share payable 11 September 2020.

Chairman's Statement



Sarah Fromson
Chairman

The six months to 31 March 2020 produced an unprecedented challenge for the portfolio as the spread of COVID-19 accelerated and the UK went into lock down. Gresham House, the Investment Manager, has been working closely with investee companies to help them navigate through this highly disruptive and uncertain environment. While the near-term value of the portfolio has clearly been impacted, the Manager has been pleased with the responses from the portfolio company management teams to the crisis. We are also encouraged by the follow-on investments that are being made to continue supporting the growth plans of our ambitious and innovative investee companies.

The Board is pleased to declare an interim dividend of 3p to be paid in September 2020. The dividend will be paid from realised capital profits generated from portfolio companies.

RESULTS

During the six months to 31 March 2020, the Company's NAV per share decreased 9.8 per cent. from 73.6p to 66.4p after the payment of a final dividend of 3.5p per share on 6 March 2020. The fall in NAV was a result of both the exposure to falling equity markets through the AIM listed holdings and Equity Fund investments, along with a decrease in the value of a number of unquoted companies due to the impact of the COVID-19 pandemic.

The table below shows the impact of the market volatility in February and March following a strong performance in the portfolio during the first quarter of the financial year.

NAV		NAV		NAV			
30 Sep 191	Performance	31 Dec 191	Performance	31 Mar 20			
73.6p	7.9%	79.4p	(16.4%)	66.4p			
¹ Adjusted for 2019 final dividend paid 6 March 2020.							

The NAV on 30 April 2020 has since increased by 7.8 per cent to 71.6p following a material recovery in the value of the quoted portfolio during the month.

PORTFOLIO REVIEW

The table below provides a summary of each asset class and the return during the period.

Gresham House ("Investment Manager") has undertaken a thorough review of each investment to identify risks and prioritise activity across the portfolio. The Investment Manager is engaging with the management teams of the companies within the portfolio to share insight and best practice proactively, as well as providing access to operational and financial support.

			Number of	% return
	NAV	% of	investees	during the
Asset class	(£m)	NAV	companies	period
Unquoted	45	27	32	(14)
AIM-traded companies	61	37	45	(7)
LF Gresham House UK				
Micro Cap Fund	20	12	44	(13)
LF Gresham House UK Multi Cap Income Fund	d 3	2	47	(10)
LF Gresham House UK Smaller Companies Fur	nd 2	1	35	(20)

The impact within the unquoted portfolio has been most significant across our multi-site casual dining and nursery chain businesses. Investments in consumer travel and fashion have also seen a material decline in demand. The Investment Manager is working actively with our unquoted portfolio companies to help them develop short term plans to mitigate the impact of the current crisis. The Investment Manager has also worked closely with each of these businesses to develop plans to reduce costs and preserve cash to weather the storm. Conversely, the technology and healthcare businesses in the portfolio have been more resilient and are now starting to take advantage of new opportunities driven by the changes in consumer demand and ways of working.

The direct AIM investments and our Equity Fund portfolios both experienced a material reduction in share prices between mid-February and mid-March, reflecting deteriorating sentiment and uncertainty about the economy, corporate earnings and, in some cases, balance sheet resilience. The weighting of the quoted portfolio towards the technology and healthcare sectors, which have proven more resilient to the early impact of COVID-19, has enabled share

Half-yearly report for the six months ended 31 March 2020

prices to recover materially towards the end of the period and further during April 2020.

The Investment Manager's assessment of the quoted portfolio shows that the health of the majority of the quoted portfolio companies continues to be robust. Many of the larger quoted investments have been long-term holdings and are well known to the Investment Manager. These companies are typically profitable, cash generative businesses with low levels of financial gearing and continue to have attractive long-term growth prospects.

INVESTMENTS AND DIVESTMENTS

The Company's investments and divestments during the period are set out in the tables on page 8.

Investments

I am pleased to report that the Company made three new investments totalling £2.7m and four follow-on investments totalling £1.3m in the six months to 31 March 2020. Below are descriptions of the new investments made:

- Rezatec Ltd (unquoted) has developed a data-as-a-service platform which analyses satellite imagery and other geospatial data to deliver actionable insight to customers who own and operate distributed land-based assets, such as utility providers and forestry managers.
- Glisser Ltd (unquoted) is a slide sharing and audience response software platform for live and virtual events, driving higher audience engagement and allowing organisers to measure event effectiveness.
- Funding Xchange (unquoted) connects SME borrowers and lenders using its own technology platform. It also sells the lending data back into banks to automate their underwriting decisions.

Following the period end, further follow on investments have been made into four investments totalling £2.3m.

Realisations

As reported in the Annual Accounts, the investment in CR7 was sold for nil proceeds in October 2019. CR7 required further investment beyond the levels expected and, rather than invest, the shareholders agreed to sell the business to a strategic trade buyer. The investment was fully provided for during the last financial year.

Proceeds of £6.1m were received during the period from sales of quoted investments, including:

- Synnovia a producer of technical plastic components, fully exited after a takeover approach from Camelot Capital Partners and delivering a 1.3x return on cost; and
- Ideagen a governance risk and compliance software provider, partially exited to realise some profits on the investment and realising a 5.5x return on cost

Given the ongoing uncertainty, the Investment Manager expects the sale of unquoted investments to be delayed or put on hold.

The sale of Glide was successfully completed on 31 May 2020, however, the sale process for this business was well progressed before the COVID-19 crisis. The sale delivered total proceeds of £6.2m for a total gross money multiple of 2.6x cost. This return is in addition to the 4.8x return made on the original partial exit in 2013 and represents a strong long-term investment return for shareholders.

There continues to be liquidity in the public markets and the Investment Manager has made a select number of divestments within the quoted portfolio where share prices have rallied strongly since the initial fall during March.

Following the end of the financial period, partial realisations have been made in CentralNic Group plc realising proceeds of £0.7m and a 2.5x return on cost and Bioventix plc realising proceeds of £0.3m and a 16.4x return on cost. In addition to the partial divestment in the six month period to 31 March 2020, further sales have been made in Ideagen plc realising proceeds of £3.1m and a 6.3x return on cost.

COVID-19 OPERATIONAL RISKS

In addition to the investment portfolio risks facing the Company due to COVID-19, the current pandemic has presented operational risks for the Company in respect to the resilience of third party service providers. The Board has appreciated the swift response of key service providers including the Investment Manager (Gresham House), the Registrar (Computershare) and Link Asset Services who provide both Company Secretarial support and fund administration to the Company. All key service providers have been able to implement their business continuity plans and move to working from home in line with Government advice. The Directors are pleased to have seen no increase in errors or control issues in any of their key third party service providers.

DIVIDENDS

The Board is pleased to declare an interim dividend of 3p per share for the year to 30 September 2020. This will be paid on 11 September 2020 to shareholders on the register as of 14 August 2020.

Chairman's Statement

In September 2019, the Board announced a change to the dividend policy. The updated policy targets an annual dividend yield based on 7 per cent. of the NAV at the start of the financial year. The Company has good levels of realised reserves to fund future dividends and the Investment Manager continues to focus on consistently selling investments and generating realised profits across the portfolio.

I must, of course, remind shareholders that the payment date and the amount of future dividends depends on the level and timing of profitable realisations and cannot be guaranteed and inevitably, as in the past, there will be variations in the amounts and dates on which dividends are paid.

FUNDRAISING

During the period, the Company raised £18m (before costs) through an offer for subscription which closed in March 2020. The Directors are pleased to welcome the 559 new shareholders who invested for the first time and to thank the 653 existing shareholders who continue to support the Company.

The Board will consider whether to raise new funds in the 2020/21 tax year which will be determined by the Company's cashflow and its anticipated requirements to fund new investments over the next two years. The Board appreciates that shareholders would like as much notice as possible of its fundraising intentions and will ensure that shareholders are informed as soon as possible.

DIRECTOR CHANGES

During the period, two Directors have retired from the Board, John Davies and Ian Orrock. John served as a Director of Baronsmead VCT 5 from February 2006 until the Merger on 30 November 2016. He became interim Chairman of Baronsmead Second Venture Trust in November 2018.

lan Orrock joined the board in 2010 and has provided particularly valuable business experience following VCT legislation changes as the Company moved to investing in earlier stage companies. We would like to thank both Directors for their contributions to the Company and wish them all the best for the future.

Following lan's retirement on 30 April 2020, we are delighted to have appointed Tim Farazmand as a new Non-Executive Director. Tim has spent 30 years in private equity and his last

full-time role was as a Managing Director at LDC. He brings a wide experience of supporting private companies through their challenges to ensure investment returns. He was previously Chair of the British Venture Capital Association and a Director of BVCA Impact Investment Advisory Group.

OUTLOOK

The impact of COVID-19 has been significant for us all, across our personal and business lives. The Board has been reassured by the swift reaction of the Investment Manager and their support given to investee companies.

While COVID-19 presents an unprecedented challenge to the country and economy, the Board believes that Baronsmead is well prepared to play its role in the economic recovery by continuing to support entrepreneurial, high growth SMEs. We remain focused on delivering value for shareholders and providing support to our existing portfolio companies while looking for new investment opportunities.

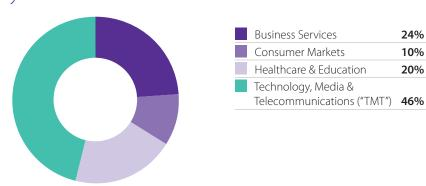
Sarah Fromson

Chairman

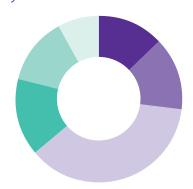
3 June 2020

Investment Portfolio at 31 March 2020

Sector by value



Total assets by value



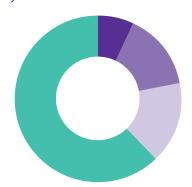
Unquoted – loan notes	13%
Unquoted – equity	14%
AIM – quoted	37%
Collective investment vehicles	15%
Cash liquidity funds	13%
Net current assets	8%

24%

10%

20%

Time investments held by value



Less than 1 year	7%
Between 1 and 3 years	15%
Between 3 and 5 years	16%
Greater than 5 years	62%

Investments in the period

Company	Location	Sector	Activity	Book cost £'000
Unquoted investments New				
Rezatec Ltd	Oxfordshire	TMT	A geospatial data analytics business selling into the forestry and utilities sectors worldwide	1,620
Glisser Ltd	London	Business Services	Audience response software	662
Funding Xchange Ltd	London	Business Services	SME lending marketplace	397
Follow on				
Storyshare Holdings Ltd	London	TMT	Business App developer	530
Tribe Digital Holdings Pty Ltd	London	TMT	Influencer marketing platform	279
Munnypot Ltd	West Sussex	TMT	Automated online investment platform	273
Total unquoted investments				3,761
AIM-traded investments Follow on				
Eden Research plc	Gloucestershire	Business Services	Developer of biological fungicides and bio equivalents	275
Total AIM-traded investments				275
Total investments in the period				4,036

Realisations in the period

Company		First investment date	Original book cost‡ £'000	Proceeds £'000	Overall multiple return
Unquoted realisations					
CR7 Services Ltd	Write Off	Aug 14	2,209	0	0.0
Total unquoted realisations			2,209	0	
AIM-traded realisations					
Synnovia plc	Takeover	Nov 07	2,539	3,182	1.3
ldeagen plc	Market sale	Jan 13	425	2,321	5.5
STM Group plc	Market sale	Mar 08	466	284	0.6
Synectics plc	Market sale	Jun 06	481	268	0.6
APC Technology Group plc†	Exchange	Sep 14	118	33	0.3
Brady plc	Market sale	Dec 10	653	22	0.0
MXC Capital Ltd	Repurchase	May 15	6	6	0.9
Total AIM-traded realisations			4,688	6,116	
Total realisations in the period			6,897	6,116	

[‡] Residual book cost at realisation date.

[†] APC shares were received as part of an exchange; book cost of APC shares when received is listed here.

Responsibility Statement Baronsmead Second Venture Trust plc Half-yearly report for the six months ended 31 March 2020 of the Directors in respect of the Half-Yearly Financial Report

We confirm that to the best of our knowledge:

- the condensed set of financial statements has been prepared in accordance with FRS 104 Interim Financial Reporting
- the interim management report includes a fair review of the information required by:
 - a) DTR 4.2.7R of the *Disclosure Guidance and Transparency Rules*, being an indication of important events that have occurred during the first six months of the financial year and their impact on the condensed set of financial statements; and a description of the principal risks and uncertainties for the remaining six months of the year; and
 - b) DTR 4.2.8R of the *Disclosure Guidance and Transparency Rules*, being related party transactions that have taken place in the first six months of the current financial year and that have materially affected the financial position or performance of the entity during that period; and any changes in the related party transactions described in the last annual report that could do so.

The Half-yearly Financial Report was approved by the Board of Directors and the above responsibility statement was signed on its behalf by:

Sarah Fromson

Chairman

3 June 2020

Condensed Income Statement (unaudited)

For the six months to 31 March 2020

		Six months to 31 March 2020	Six months to 31 March 2019	Year to 30 September 2019		
	Notes	Revenue Capital Total £'000 £'000 £'000	Revenue Capital Total £'000 £'000 £'000	Revenue Capital Total £'000 £'000 £'000		
Losses on investments Income Investment management fee Other expenses	7	- (15,852) (15,852) 519 - 519 (529) (1,586) (2,115) (362) - (362)	- (14,455) (14,455) 1,328 - 1,328 (532) (1,596) (2,128) (356) - (356)	- (14,442) (14,442) 3,258 - 3,258 (1,079) (3,236) (4,315) (695) - (695)		
(Loss)/profit on ordinary activities before taxation Taxation on ordinary activities		(372) (17,438) (17,810)	440 (16,051) (15,611) – – –	1,484 (17,678) (16,194) (41) 41 –		
(Loss)/profit on ordinary activities after taxation		(372) (17,438) (17,810)	440 (16,051) (15,611)	1,443 (17,637) (16,194)		
Return per ordinary share: Basic and Diluted	2	(0.16p) (7.35p) (7.51p)	0.20p (7.30p) (7.10p)	0.64p (7.87p) (7.23p)		

All items in the above statement derive from continuing operations.

There are no recognised gains and losses other than those disclosed in the Income Statement.

The revenue column of the Income Statement includes all income and expenses. The capital column accounts for the realised and unrealised profit or loss on investments and the proportion of the management fee charged to capital.

The total column of this statement is the unaudited Statement of Total Comprehensive Income of the Company prepared in accordance with the Financial Reporting Standard ("FRS"). The supplementary revenue return and capital return columns are prepared in accordance with the Statement of Recommended Practice issued by the Association of Investment Companies ("AIC SORP").

Condensed Statement Baronsmead Second Venture Trust Half-yearly report for the six months ended 31 March 2020 of Changes in Equity (unaudited)

Baronsmead Second Venture Trust plc ended 31 March 2020

For the six months to 31 March 2020

		Non-distributable reserves			Distributabl		
N	lotes	Called-up share capital £'000	Share premium £'000	Revaluation reserve £'000	Capital reserve £'000	Revenue reserve £'000	Total £'000
At 1 October 2019		24,802	31,191	25,492	92,316	1,575	175,376
Loss after taxation		_	-	(13,985)	(3,453)	(372)	(17,810)
Net proceeds of share issues & share							
buybacks	4	2,345	15,584	-	(1,911)	-	16,018
Dividends paid	6	_	-	-	(7,407)	(1,093)	(8,500)
At 31 March 2020		27,147	46,775	11,507	79,545	110	165,084

	Non-distributable reserves			Distributable		
For the six months to 31 March 2019 Notes	Called-up share capital £'000	Share premium £'000	Revaluation reserve £'000	Capital reserve £'000	Revenue reserve £'000	Total £'000
At 1 October 2018 (Loss)/profit on ordinary activities	23,279	20,080	47,205	105,243	3,583	199,390
after taxation Net proceeds of share issues, share buybacks & sale of shares from treasury	1,523	- 11,111	(12,811)	(3,240)	440	(15,611) 11,016
Dividends paid	_	_	_	(6,901)	(3,451)	(10,352)
At 31 March 2019	24,802	31,191	34,394	93,484	572	184,443

	Non-di	Non-distributable reserves		Distributabl		
For the Year to 30 September 2019 Note	Called-up share capital £'000	Share premium £'000	Revaluation reserve £'000	Capital reserve £'000	Revenue reserve £'000	Total £'000
At 1 October 2018	23,279	20,080	47,205	105,243	3,583	199,390
(Loss)/profit on ordinary activities after taxation	_	_	(21,713)	4,076	1,443	(16,194)
Net proceeds of share issues, share buybacks & sale of shares from treasury	1,523	11,111	_	(3,283)	_	9,351
Dividends paid	_	_	_	(13,720)	(3,451)	(17,171)
At 30 September 2019	24,802	31,191	25,492	92,316	1,575	175,376

Condensed Balance Sheet (unaudited)

As at 31 March 2020

Notes	As at	As at	As at
	31 March	31 March	30 September
	2020	2019	2019
	£'000	£'000	£'000
Fixed assets Unquoted investments 7 Traded on AIM 7 Collective investment vehicles 7	45,107	52,008	48,930
	61,218	78,014	71,556
	46,317	53,687	45,618
Current assets Debtors Cash at bank and on deposit	2,258 11,543	183,709 112 1,943	166,104 406 10,992
Creditors (amounts falling due within one year) Net current assets	13,801	2,055	11,398
	(1,359)	(1,321)	(2,126)
	12,442	734	9,272
Net assets	165,084	184,443	175,376
Capital and reserves Called-up share capital Share premium Capital reserve Revaluation reserve 7 Revenue reserve	27,147	24,802	24,802
	46,775	31,191	31,191
	79,545	93,484	92,316
	11,507	34,394	25,492
	110	572	1,575
Equity shareholders' funds	165,084	184,443	175,376
Basic net asset value per share Number of ordinary shares in circulation	As at 31 March 2020 66.44p 248,485,874	As at 31 March 2019 80.28p 229,737,714	As at 30 September 2019 77.05p 227,627,173

Condensed Statement of Cash Flows (unaudited)

Baronsmead Second Venture Trust plc Half-yearly report for the six months ended 31 March 2020

For the six months to 31 March 2020

	Six months to 31 March 2020 £'000	Six months to 31 March : 2019 £'000	Year to 30 September 2019 £'000
Net cash outflow from operating activities	(1,919)	(1,047)	(1,764)
Net cash (outflow)/inflow from investing activities	(3,127)	1,229	19,721
Equity dividends paid	(8,500)	(10,352)	(17,171)
Net cash (outflow)/inflow before financing activities	(13,546)	(10,170)	786
Net cash inflow from financing activities	14,097	11,017	9,110
Increase in cash	551	847	9,896
Reconciliation of net cash flow to movement in net cash Increase in cash Opening cash at bank and on deposit	551	847	9,896
	10,992	1,096	1,096
Closing cash at bank and on deposit	11,543	1,943	10,992
Reconciliation of loss on ordinary activities before taxation to net cash outflow from operating activities Loss on ordinary activities before taxation Losses on investments Changes in working capital and other non-cash items	(17,810)	(15,611)	(16,194)
	15,852	14,455	14,442
	39	109	(12)
Net cash outflow from operating activities	(1,919)	(1,047)	(1,764)

Notes

- 1. The condensed financial statements for the six months to 31 March 2020 comprise the unaudited financial statements set out on pages 10 to 13 together with the related notes on pages 13 to 15. The Company applies FRS 102 and the AlC's Statement of Recommended Practice ('the SORP') for its annual Financial Statements. The condensed financial statements for the six months to 31 March 2020 have therefore been prepared in accordance with FRS 104 'Interim Financial Reporting' and the principles of the SORP. They have also been prepared on a going concern basis. The financial statements have been prepared on the same basis as the accounting policies set out in the Company's Annual Report and Financial Statements for the year ended 30 September 2019.
 - The financial information contained in this half-yearly financial report does not constitute statutory accounts as defined in sections 434 436 of the Companies Act 2006. The information for the year to 30 September 2019 has been extracted from the latest published audited financial statements, which have been filed with the Registrar of Companies. The report of the auditor for the audited financial statements for the year to 30 September 2019 was: (i) unqualified; (ii) did not include a reference to any matters to which the auditor drew attention by way of emphasis without qualifying their report; and (iii) did not contain a statement under section 498 (2) or (3) of the Companies Act 2006. No statutory accounts in respect of any period after 30 September 2019 have been reported on by the Company's auditors or delivered to the Registrar of Companies.
- 2. Return per share is based on a weighted average of 237,173,550 ordinary shares in issue (31 March 2019 219,850,847 ordinary shares; 30 September 2019 224,063,666 ordinary shares).
- 3. Earnings for the first six months to 31 March 2020 should not be taken as a guide to the results of the full financial year to 30 September 2020.
- 4. During the six months to 31 March 2020 the Company issued 23,446,326 shares at net proceeds of £17,928,000 (after costs). During the same period, the Company purchased 2,587,625 shares to be held in treasury at a cost of £1,911,000 (including costs). At 31 March 2020, the Company held 22,980,780 ordinary shares in treasury. Shares may be sold out of treasury below Net Asset Value as long as the discount at issue is narrower than the average discount at which the shares were bought into treasury.

Notes (continued)

- 5. Excluding treasury shares, there were 248,485,874 ordinary shares in circulation at 31 March 2020 (31 March 2019 229,737,714 ordinary shares; 30 September 2019 227,627,173 ordinary shares).
- 6. The final dividend for the year ended 30 September 2019 of 3.5p per share (3.05p capital, 0.45p revenue) was paid on 6 March 2020 to shareholders on the register on 7 February 2020. The ex-dividend date was 6 February 2020. During the year to 30 September 2019, the Company paid an interim dividend on 27 September 2019 of 3.0p per share (3.0p capital, 0.0p revenue).
- 7. All investments are initially recognised and subsequently measured at fair value. Changes in fair value are recognised in the Income Statement.

The methods of fair value measurement are classified into a hierarchy based on reliability of the information used to determine the valuation.

- Level 1 Fair value is measured based on quoted prices in an active market.
- Level 2 Fair value is measured based on directly observable current market prices or indirectly being derived from market prices.
- Level 3 Fair value is measured using a valuation technique that is not based on data from an observable market. The valuation of unquoted investments contained within level 3 of the Fair Value hierarchy involves key assumptions dependent upon the valuation methodology used. The primary methodologies applied are:
- Rebased Cost
- Earnings Multiple
- Offer Less 10 per cent

The earnings multiple approach involves more subjective inputs than the Rebased Cost and Offer approaches and therefore presents a greater risk of over or under estimation. Key assumptions for the Multiples approach are the selection of comparable companies and the use of either historic or forecast earnings, as considered most appropriate. Other assumptions include the appropriateness of the discount magnitude applied for reduced liquidity and other qualitative factors. These assumptions are described in more detail in note 2.3 in the Company's Report and Financial Statements for the year to 30 September 2019. The techniques used in the valuation of unquoted investments have not changed materially since the date of that report.

Notes (continued)

Investments (continued)	Level 1	Level 2		Lev		
	Traded on AIM	Traded on AIM	Collective investment vehicles	Traded on AIM	Unquoted	Total
	£′000	£'000	£′000	£′000	£′000	£'000
Opening book cost	62,148	8,443	32,865	_	37,156	140,612
Opening unrealised appreciation/(depreciation)	1,659	(694)	12,753	_	11,774	25,492
Opening valuation	63,807	7,749	45,618	_	48,930	166,104
Movements in the period:		·	-			
Transfer between levels	4,239	(8,443)	_	3,429	775	_
Purchases at cost	275	_	11,470	_	3,761	15,506
Sale - proceeds	(6,116)	_	(7,000)	_	_	(13,116)
- realised losses on sales	(76)	_	_	-	-	(76)
Unrealised gains/(losses) realised during the year	418	_	_	_	(2,209)	(1,791)
(Decrease)/increase in unrealised appreciation/(depreciation)	(1,345)	694	(3,771)	(3,413)	(6,150)	(13,985)
Closing valuation	61,202	_	46,317	16	45,107	152,642
Closing book cost	60,888	_	37,335	3,429	39,483	141,135
Closing unrealised appreciation/(depreciation)	314	_	8,982	(3,413)	5,624	11,507
Closing valuation	61,202	_	46,317	16	45,107	152,642
Equity shares	61,202	_	_	16	21,582	82,800
Preference shares	_	_	_	-	2,524	2,524
Loan notes	_	_	-	_	21,001	21,001
Collective investment vehicles	_	_	46,317	_	_	46,317
Closing valuation	61,202	_	46,317	16	45,107	152,642

Two investments held, MXC Capital Ltd (previously Level 1) and Mi-Pay Group plc (previously Level 2) were transferred to Level 3 following their delisting from AIM. The investment in Hawkwing plc (previously Level 1) has been transferred to Level 3 following a temporary suspension from trading on AIM. The AIM traded investments held in Level 2 as at 30 September 2019 have been transferred to Level 1 after recent trading activity in the period.

- 8. The Company has one reportable segment being investing in primarily a portfolio of UK growth businesses, whether unquoted or traded on AIM.
- 9. Copies of the half-yearly financial report have been made available to shareholders and are available from Gresham House, Octagon Point, 5 Cheapside, London EC2V 6AA.

Principal Risks and Uncertainties

The Company's assets consist of equity and fixed interest investments, shares in collective investment schemes, cash and liquid resources. Its principal risks are therefore market risk, credit risk and liquidity risk. Other risks faced by the Company include loss of approval as a Venture Capital Trust, legislative, investment performance, economic, political and other external factors, regulatory and compliance and operational risks. These risks, and the way in which they are managed, are described in more detail in the Principal Risks and Uncertainties table within the Strategic Report section in the Company's Annual Report and Accounts for the year ended 30 September 2019. The Board continues to regularly review the risk environment in which the Company operates. Other than the impact of the COVID-19 pandemic, there have been no significant changes to the key risks described in that report.

The COVID-19 pandemic has presented the Company with additional immediate risks in respect of the performance and valuation of portfolio companies and operational risks such as the resilience of third party providers. These risks are discussed in detail in the Chairman's statement.

Investment in Associates

The Company has made the presumption that the following holdings are investments in associates, owing to the proportion of equity held and representation on the board representing significant influence over the operations of the company. The investments held are held as part of an investment portfolio, and are therefore measured at fair value through profit and loss, as detailed in note 7 rather than using the equity method, as permitted by Section 14 of FRS 102:

Name	Location	Class of Shares held	% of Equity	Profit (£m)	Net Assets (£	Results for year ended
Happy Days Consultancy	UK	A Ordinary	31.5	(1.9)	(8.2)	31 December 2018 ¹
Armstrong Craven	UK	A, B & C Ordinary	24.0	(0.2)	(0.1)	31 December 2018 ¹

Latest published set of financial statements available at Companies House. 31 December 2019 financial statements due at Companies House by 30 September 2020.

Related Parties

Gresham House Asset Management Ltd ('the Manager') manages the investments of the Company. The Manager also provides or procures the provision of secretarial, accounting, administrative and custodian services to the Company. Under the management agreement, the Manager receives a fee of 2.5 per cent per annum of the net assets of the Company. This is described in more detail under the heading 'The Investment Management Agreement' within the Strategic Report in the Company's Annual Report and Accounts for the year ended 30 September 2019. During the period the Company has incurred management fees of £2,115,000 (31 March 2019 – £2,128,000; 30 September 2019 – £4,315,000) and secretarial and accounting fees of £87,000 (31 March 2019 – £86,000; 30 September 2019 – £172,000) payable to the Manager. No performance fee has been accrued at 31 March 2020 (31 March 2019 - £nil; 30 September 2019 - £nil). This is described in more detail under the heading 'Performance fees' within the Strategic Report in the Company's Annual Report and Financial Statements for the year to 30 September 2019.

A related party relationship exists between Baronsmead Second Venture Trust and Happy Days Consultancy Limited, owing to the significant influence deemed to be held over the operations of the company. As at 31 March 2020, the loan balance stood at \pm 6,298,000, including \pm 2,536,000 of capitalised interest, as provided for in the Agreement with the company.

A related party relationship exists between Baronsmead Second Venture Trust and Armstrong Craven, owing to the significant influence deemed to be held over the operations of the company. As at 31 March 2020, the loan balance stood at £866,000 including £126,000 of capitalised interest, as provided for in the Agreement with the company.

Half-yearly report for the six months ended 31 March 2020

Going Concern

The Board has considered a detailed assessment of the company's ability to meet its liabilities as they fall due, including stress and liquidity tests which modelled the effects of substantial falls in markets and significant reductions in market liquidity (including further stressing the current economic conditions caused by the COVID-19 pandemic) on the Company's assets and liabilities. In light of the results of these tests, the Company's cash balances, the liquidity of the Company's investments and the absence of any gearing, the Directors are satisfied that the Company has adequate financial resources to continue in operation for at least the next 12 months and that, accordingly, it is appropriate to adopt the going concern basis in preparing the financial statements.

Post balance sheet events

The following events occurred between the balance sheet date and the signing of these financial statements:

- The COVID-19 pandemic continues to adversely impact the UK and world economy. This has had an effect on both the unquoted and quoted portfolios which have been reflected in the fair value of the investments at 31 March 2020. As the full impact of the pandemic and Government restrictions is unknown, there may be further information that emerges but the impact of this could not be known at 31 March 2020.
 - The 30 April 2020 NAV of 71.55p was announced on 12 May 2020. At the date of publishing this report, the Board is unaware of any matter that will have caused the NAV per share to have changed significantly since the latest NAV.
- Three partial realisations: Ideagen plc realising proceeds of £3.1m and a return of 6.3x cost, CentralNic Group plc realising proceeds of £0.7m and a return of 2.5x cost and Bioventix plc realising proceeds of £0.3m and a return of 16.4x cost.
- Full realisation: Glide Ltd was sold on 31 May 2020 realising proceeds of £6.2m and a return of 2.6x cost.
- Four follow on investments, totalling £2.3m.

Appendices

Full Investment Portfolio

Company	Sector	Original Book cost† £'000	Accounting Book cost† £'000	31 March 2020 Valuation £'000	30 September 2019 Valuation £'000	% of net	% of Equity held by Baronsmead Second Venture Trust plc	% of Equity held by all funds*
Unquoted								
Carousel Logistics Ltd	Business Services	2,336	2,967	7,634	9,812	4.6	14.7	26.7
Glide Ltd	TMT	2,500	2,731	5,970	4,892	3.6	4.0	8.1
Ten10 Group Ltd	Business Services	2,331	2,626	4,277	4,185	2.6	11.4	20.8
Custom Materials Ltd	TMT	1,952	1,952	4,102	3,664	2.5	8.9	16.1
Pho Holdings Ltd	Consumer Markets	2,422	3,435	4,016	5,391	2.4	15.8	28.6
Happy Days Consultancy Ltd	Healthcare & Education	4,180	4,482	3,749	6,144	2.3	31.5	57.2
Rezatec Ltd	TMT	1,620	1,620	1,620	0,144	1.0	0.0	0.0
IWP Holdings Ltd	Business Services	1,587	1,587	1,587	1,587	1.0	4.2	9.0
SecureCloud+ Ltd	TMT	789	789		789	0.9	8.8	16.6
				1,466				
Storyshare Holdings Ltd	TMT	1,135	1,135	1,135	605	0.7	24.6	49.4
Tribe Digital Holdings Pty Ltd	TMT	1,067	1,067	1,067	788	0.6	3.5	6.7
Your Welcome Ltd	TMT	1,030	1,030	1,031	1,030	0.6	8.3	15.6
Vinoteca Ltd	Consumer Markets	1,054	1,054	1,007	1,054	0.6	6.7	14.3
Cisiv Ltd	TMT	789	789	789	789	0.5	9.3	17.5
Pointr Ltd	TMT	526	526	743	526	0.4	2.8	5.3
Glisser Ltd	Business Services	662	662	662	-	0.4	5.7	12.3
Munnypot Ltd	TMT	546	546	611	273	0.4	1.5	2.7
TravelLocal Ltd	Consumer Markets	795	795	596	795	0.4	4.5	9.5
Equipsme (Holdings) Ltd	Business Services	579	579	579	579	0.4	5.3	10.0
Yappy Ltd	Consumer Markets	530	530	530	530	0.3	7.6	16.3
CMME Group Ltd	Consumer Markets	1,137	1,204	452	678	0.3	7.6	13.9
Funding Xchange Ltd	Business Services	397	397	397	-	0.2	1.9	4.2
Rainbird Technologies Ltd	TMT	789	789	395	592	0.2	3.3	6.3
RockFish Group Ltd	Consumer Markets	789	789	394	789	0.2	6.6	12.5
Key Travel Ltd	Business Services	255	255	298	286	0.2	0.0	0.0
Armstrong Craven Ltd	Business Services	905	1,622	0	972	0.0	24.0	43.7
InterQuest Group plc	Business Services	620	726	0	0	0.0	2.2	4.3
Labrador Ltd	TMT	263	263	0	0	0.0	3.2	6.0
Mi-Pay Group plc	Business Services	800	474	0	42	0.0	1.4	2.8
MXC Capital Ltd	Business Services	270	301	0	220	0.0	0.3	0.6
Samuel Knight International Ltd	Business Services	795	795	0	595	0.0	7.0	15.0
SilkFred Ltd	Consumer Markets	966	966	0	1,585	0.0	2.8	5.1
Total unquoted	Consumer Markets	36,416	39,483	45,107	1,505	27.3	2.0	5.1
AIM – traded		30,710	39,403	45,107		27.5		
Ideagen plc	TMT	1,225	1,812	7,374	8,950	4.5	2.0	4.7
Bioventix plc	Healthcare & Education	391	1,190	5,443	5,517	3.3	2.9	6.0
· · · · · · · · · · · · · · · · · · ·	TMT	2,200	2,432	5,210	4,979	3.2	9.8	17.8
Cerillion plc				,	,			
Netcall plc	TMT	2,616	5,983	4,142	3,994	2.5	10.3	20.4
IDOX plc	TMT	1,028	2,972	3,750	3,496	2.3	2.5	3.9
Inspired Energy plc	Business Services	861	2,682	3,558	4,133	2.2	3.8	15.7
Wey Education plc	Healthcare & Education	523	516	3,344	1,567	2.0	10.8	19.6
Anpario plc	Healthcare & Education	662	2,239	2,972	3,068	1.8	4.2	6.1
Diaceutics plc	Healthcare & Education	1,590	1,590	2,511	1,904	1.5	3.0	8.6
CentralNic Group plc	TMT	1,122	1,354	2,245	1,382	1.4	1.5	7.0
CloudCall Group plc	TMT	2,608	2,478	1,971	2,777	1.2	7.3	13.2
IXICO plc	Healthcare & Education	825	825	1,650	1,473	1.0	6.3	11.4
Property Franchise Group plc	Consumer Markets	838	1,032	1,216	1,325	0.7	3.2	7.9
Vianet Group plc	Business Services	2,092	1,724	1,194	1,907	0.7	5.7	14.3

Full Investment Portfolio (continued)

	Control	Original Book cost [†]	Accounting Book cost [†]	31 March 2020 Valuation	30 September 2019 Valuation	% of net	% of Equity held by Baronsmead Second Venture	% of Equity held by
Company	Sector	£′000	£′000	£′000	£′000	assets	Trust plc	all funds*
AIM – traded (continued)	D	1.520	1 7 4 7	4 4 7 2	1.466	0.7	5.6	15.1
Driver Group plc	Business Services	1,529	1,747	1,173	1,466	0.7	5.6	15.1
Everyman Media Group plc	Consumer Markets	956	1,010	1,153	2,098	0.7	1.6	2.8
Eden Research plc	Business Services	1,375	1,380	1,072	885	0.7	7.4	13.4
Dods (Group) plc	TMT	3,268	4,253	1,028	2,673	0.6	7.4	12.3
Begbies Traynor Group plc	Business Services	545	513	936	936	0.6	0.9	1.8
Entertainment Al plc	TMT	1,590	1,590	883	1,767	0.5	7.1	13.3
Access Intelligence plc	Business Services	716	716	861	932	0.5	2.3	4.2
Belvoir Lettings plc	Consumer Markets	919	826	698	797	0.4	2.2	6.1
SysGroup plc	TMT	1,579	1,578	684	937	0.4	5.1	25.1
Beeks Financial Cloud Group plc	TMT	413	413	660	709	0.4	1.6	2.9
Castleton Technology plc	TMT	247	499	607	849	0.4	1.1	2.1
Fusion Antibodies plc	Healthcare & Education	550	550	604	436	0.4	3.0	5.5
Fulcrum Utility Services Ltd	Business Services	438	1,650	575	917	0.3	1.6	3.4
Open Orphan plc	Healthcare & Education	1,496	1,488	446	432	0.3	1.3	2.4
The Panoply Holdings plc	TMT	660	660	446	758	0.3	1.6	3.1
Rosslyn Data Technologies plc	TMT	527	527	410	842	0.2	6.1	11.0
LoopUp Group plc	TMT	616	640	382	339	0.2	1.1	2.0
PCI-PAL plc	TMT	495	495	308	286	0.2	2.6	4.7
Scholium Group plc	Consumer Markets	1,100	682	308	407	0.2	8.1	14.7
KRM22 plc	TMT	550	550	264	275	0.2	2.6	4.8
Gresham House plc*	Business Services	137	145	249	273	0.2	0.2	0.3
Gama Aviation plc	Business Services	1,004	1,171	211	416	0.1	0.9	1.7
Science In Sport plc	Consumer Markets	352	330	184	309	0.1	0.5	0.9
One Media iP Group plc	TMT	276	180	130	122	0.1	2.0	3.6
Collagen Solutions plc	Healthcare & Education	551	551	110	386	0.1	2.5	4.5
Tasty plc	Consumer Markets	2,033	6,085	75	160	0.0	3.5	14.2
Totally plc	Healthcare & Education	86	197	57	45	0.0	0.3	0.5
Zoo Digital Group plc	TMT	817	586	56	82	0.0	0.1	0.3
CloudCoco Group plc (formerly Adept4 plc)	TMT	535	359	26	81	0.0	0.7	3.9
I-nexus Global plc	TMT	688	688	26	218	0.0	2.9	5.4
Hawkwing plc	Business Services	2,136	3,429	16	106	0.0	7.4	12.5
Total AIM – traded		46,765	64,317	61,218		37.1		
Collective investment vehicles								
LF Gresham House UK Micro Cap Fund		6,189	10,335	19,615	22,573	11.9		
BlackRock Sterling Liquidity Fund		11,000	11,000	11,000	8,765	6.7		
JPMorgan Sterling Liquidity Fund		11,000	11,000	11,000	8,765	6.7		
LF Gresham House UK Multi Cap Income Fund		2,500	2,500	2,689	2,999	1.6		
LF Gresham House UK Smaller Companies Fund	1	2,500	2,500	2,013	2,516	1.2		
Total collective investment vehicles		33,189	37,335	46,317		28.1		
Total investments		116,370	141,135	152,642		92.5		
Net current assets				12,442		7.5		
Net assets				165,084		100.0		

[†] The original cost column provides the combined cost of investments made by BVCT3, BVCT4 and BVCT5 prior to the merger of the three VCT's to become BSVT. This is included for information purposes for shareholders reviewing the portfolio.

The accounting cost column ties into the investment note on page 15 of these accounts. For Investments owned before the assets of BVCT 4 and BVCT 5 were acquired by BVCT 3 the accounting book cost is a sum of the original cost of the investments held in BVCT 3 and the market value of the investment in BVCT 4 and BVCT 5 at the date of each of the mergers.

[#] All funds managed by the same investment manager, Gresham House Asset Management Ltd.

^{*} Acquired November 2014, pre change of Investment Manager on 30 November 2018.

Glossary

AIM	The Alternative Investment Market, a sub-market of the London Stock Exchange
	designed to help smaller companies access capital from the public market.
Annual Dividend Yield	The rate of dividend paid/declared for financial year divided by opening net
	asset value per share.
Book Cost (Original)	Total acquisition value, including transaction costs, less the value of any
	disposals or capitalised distributions allocated on a weighted average cost basis.
Book Cost (Accounting)	The original book cost of an asset, rebased to the value at which it was used in
	a subsequent transaction, such as a transfer between entities.
Collective Investment Vehicle	An entity which allows investors to pool their money, investing the pooled
	funds on their behalf.
Discount/Premium	If the share price is lower than the NAV per share it is said to be trading at a
	discount. The size of the Company's discount is calculated by subtracting the
	share price from the NAV per share and is usually expressed as a percentage of
	the NAV per share. If the share price is higher than the NAV per share, this
	situation is called a premium.
EBITDA	Earnings before Interest, Tax, Depreciation and Amortisation – a proxy for the
	cash flow generated by a business, most commonly used for businesses that do
	not (yet) generate operating or shareholder profits.
IFA	Independent Financial Advisors, professionals who offer independent advice to
	their clients and recommend suitable financial products.
Key Performance Indicators ("KPIs")	A measurable value that demonstrates how effectively the Company is
	achieving core business objectives.
NAV	The total value of all the Company's assets, at current market value, having
	deducted all liabilities at their carrying value.
NAV per share	Total Net Asset Value divided by the number of shares.
NAV total return	A measure showing how the Net Asset Value has performed over a period of
	time, taking into account both capital returns and dividends paid to
	shareholders.
Return on Cash Invested to shareholders	The amount of cash returned to shareholders through income tax reclaimed,
	and cumulative dividends paid, expressed as a percentage of the initial
	investment.
Shares Held in Treasury	Shares in the Company repurchased by itself, reducing the number of freely
	traded shares.
SME	Small and medium-sized entities. These are independent companies which
	meet two of the three recognition criteria for small or medium companies
	according to EU Legislation.
TMT	Technology, Media and Telecommunications
Total Assets	All assets, both current and non-current. An asset is an economic resource
	owned by an entity that can lead to an increase in economic value.
VCT Value	The value of an investment when acquired, rebased if the holding is added to or
	any payment is made which causes an increase or decrease in its value.
80 per cent test	Ensuring that the Company meets the requirement to hold 80 per cent of its

Shareholder Information and Contact Details

Baronsmead Second Venture Trust plc Half-yearly report for the six months ended 31 March 2020

Shareholder Account Queries

The Registrar for **Baronsmead Second Venture Trust** is Computershare Investor Services PLC ("Computershare").

The Registrar will deal with all of your queries with regard to your shareholder account, such as:

- Change of address
- Latest share price
- Your current share holding balance
- Your payment history, including any outstanding payments
- Your payment options (cheque, direct payment to your bank/building society account, reinvestment)
- Paper or electronic communications
- Request replacement cheques or share certificates (for which there may be additional administrative and other charges)

You can contact Computershare with your queries in several ways:

Telephone:	0800 923 1534	 This is an automated self-service system
		 It is available 24 hours a day, 7 days a week
		 You should have your Shareholder Reference Number ("SRN") to hand, which is available on your share certificate and dividend tax voucher and which you should always keep confidential for security reasons
		 Press '0' if you wish to speak to someone
		 The Contact Centre in Bristol is available on UK business days between 8.30am – 5.00pm Monday to Friday
On-line:	Investor Centre www.investorcentre.co.uk	Computershare's secure website, Investor Centre, allows you to manage your own shareholding online
		 You will need to register to use this service on the Investor Centre web site
		 You should have your SRN to hand, which is available on your share certificate and dividend tax voucher and which you should always keep confidential for security reasons
Email:	web.queries@computershare.co.uk	
Post:	Computershare Investor Services PLC The Pavilions Bridgwater Road Bristol BS99 6ZZ	

Shareholder Information and Contact Details

Share Price

The Company's shares are listed on the London Stock Exchange. The mid-price of the Company's shares is given daily in the Financial Times in the Investment Companies section of the London Share Service. Share price information can also be obtained from the link on the Company's website and many financial websites.

Financial Calendar

August 2020 – Quarterly factsheet to 30 June 2020

November 2020 – Announcement of final results for the period to 30 September 2020

February 2021 – Annual General Meeting

Additional Information

The information provided in this report has been produced in order for shareholders to be informed of the activities of the Company during the period it covers. Gresham House Asset Management Ltd does not give investment advice and the naming of companies in this report is not a recommendation to deal in them.

Baronsmead Second Venture Trust plc is managed by Gresham House Asset Management Ltd which is Authorised and regulated by the FCA. Past performance is not necessarily a guide to future performance. Stock market and currency movements may cause the value of investments and the income from them to fall as well as rise and investors may not get back the amount they originally invested. Where investments are made in unquoted securities and smaller companies, their potential volatility may increase the risk to the value of, and the income from, the investment.

Secondary Market in the Shares of Baronsmead Second Venture Trust plc

The existing shares of the Company are listed on the London Stock Exchange and can be bought and sold using a stockbroker in the same way as shares of any other listed company.

The market makers in the shares of Baronsmead Second Venture Trust plc are:

Panmure Gordon & Co. 020 7886 2500 (the Company's broker)

Winterflood 020 3400 0251

Qualifying investors* who invest in the existing shares of the Company can benefit from:

- Tax free dividends;
- Realised gains are not subject to capital gains tax (although any realised losses are not allowable);
- No minimum holding period; and
- No need to include VCT dividends in annual tax returns.

The UK tax treatment of VCTs is on a first in first out basis and therefore tax advice should be obtained before shareholders dispose of their shares and also if they deferred a capital gain in respect of new shares acquired prior to 6 April 2004.

* UK income tax payers, aged 18 or over, who acquire no more than £200,000 worth of VCT shares in a tax year.

Half-yearly report for the six months ended 31 March 2020

Warning to Shareholders

It is possible that shareholders in the Company may be targeted by fraudsters. Information for shareholders concerning share fraud is set out below.

Share fraud includes scams where investors are called out of the blue and offered shares that often turn out to be worthless or non-existent, or an inflated price for shares they own or are otherwise told to transfer their shares. These calls come from fraudsters operating in 'boiler rooms' that are mostly based abroad.

While high profits are promised, those who buy or sell shares in this way usually lose their money.

Protect Yourself

If you are offered unsolicited investment advice, discounted shares, a premium price for shares you own, or free company or research reports, you should take these steps before handing over any money or share certificates:

- 1. Get the name of the person and organisation contacting you.
- 2. Check the FCA Register at www.fca.org.uk/register to ensure they are authorised (or www.fca.org.uk/publication/systems-information/aifmd-small-register.pdf).
- 3. Use the details on the FCA Register to contact the firm.
- 4. Call the FCA Consumer Helpline on **0800 111 6768** (freephone) from 8am to 6pm, Monday to Friday (except public holidays) and 9am to 1pm, Saturday (from abroad call **+44 20 7066 1000**) if there are no contact details on the Register or you are told they are out of date.
- 5. Search the FCA's list of unauthorised firms and individuals to avoid doing business with.
- 6. REMEMBER: if it sounds too good to be true, it probably is!

If you use an unauthorised firm to buy or sell shares or other investments, you will not have access to the Financial Ombudsman Service (https://www.financial-ombudsman.org.uk/) or Financial Services Compensation Scheme (https://www.fscs.org.uk/) if things go wrong.

Report a Scam

If you are approached about a share scam you should tell the FCA using the Share Fraud Reporting Form (www.fca.org.uk/consumers/report-scam-unauthorised-firm), where you can find out about the latest investment scams. You can also call the FCA Consumer Helpline on **0800 111 6768**.

If you have already paid money (or otherwise dealt with share fraudsters) you should contact ActionFraud on 0300 123 2040 or use the ActionFraud (https://www.actionfraudalert.co.uk/) Online Reporting Tool.

More detailed information on this or similar activity can be found on the FCA web site.

Corporate Information

Directors

Sarah Fromson (Chair)† Malcolm Groat* Anthony Townsend Tim Farazmand

Secretary

Gresham House Asset Management Ltd

Registered Office

5 New Street Square London EC4A 3TW

Investment Manager

Gresham House Asset Management Ltd 5 New Street Square London EC4A 3TW 020 3875 9862

Registered Number

04115341

† Chairman of Management Engagement and Remuneration Committee, Chairman of the Nomination Committee.

Registrars and Transfer Office

Computershare Investor Services PLC The Pavilions Bridgwater Road Bristol BS99 6ZZ 0800 923 1534

Brokers

Panmure Gordon & Co One New Change London EC4M 9AF 020 7886 2500

Auditor

KPMG LLP Saltire Court 20 Castle Terrace Edinburgh EH1 2EG

Solicitors

Dickson Minto Broadgate Tower 20 Primrose Street London EC2A 2EW

VCT Status Adviser

PricewaterhouseCoopers LLP 1 Embankment Place London WC2N 6RH

Website

www.baronsmeadvcts.co.uk

^{*} Senior Independent Director and Chairman of the Audit Committee.

