BARONSMEAD

Baronsmead Second Venture Trust plc

2019

Audited Annual Report and Financial Statements for the year ended 30 September 2019



About Baronsmead Second Venture Trust plc

Our Investment Objective

Baronsmead Second Venture Trust plc is a tax efficient listed company which aims to achieve long-term investment returns for private investors.

Investment Policy

- To invest primarily in a diverse portfolio of UK growth businesses, whether unquoted or traded on AIM.
- Investments are made selectively across a range of sectors in companies that have the potential to grow and enhance their value.

Dividend Policy

- The Board will, where possible, seek to pay two dividends to Shareholders in each calendar year, typically an interim dividend in September and a final dividend following the Annual General Meeting in February/March;
- The Board will use, as a guide, when setting the dividends for a financial year, a sum representing 7 per cent of the opening NAV of that financial year.

Key elements of the Business Model

Access to an attractive, diverse portfolio

Baronsmead Second Venture Trust plc gives shareholders access to a diverse portfolio of growth businesses.

The Company will make investments in growth businesses, whether unquoted or traded on AIM, which are substantially based in the UK in accordance with the prevailing VCT legislation. Investments are made selectively across a range of sectors.

The Manager's approach to investing

The Manager endeavours to select the best opportunities and applies a distinctive selection criteria based on:

- Primarily investing in parts of the economy which are experiencing long term structural growth.
- Businesses that demonstrate, or have the potential for, market leadership in their niche.
- Management teams that can develop and deliver profitable and sustainable growth.
- Companies with the potential to become an attractive asset appealing to a range of buyers at the appropriate time to sell.

In order to ensure a strong pipeline of opportunities, the Manager invests in building deep sector knowledge and networks and undertakes significant proactive marketing to interesting target companies in preferred sectors. This approach generates a network of potentially suitable businesses with which the Manager maintains a relationship ahead of possible investment opportunities.

The Manager as an influential shareholder

For unquoted investments, the Manager is an engaged shareholder (on behalf of the Company) and representatives of the Manager often join the investee board. The role of the Manager, with investees is to ensure that strategy is clear, the business plan can be implemented and that the management resources are in place to deliver profitable growth. The intention is to build on the business model and grow the company into an attractive target able to be either sold or potentially floated in the medium term.

A more detailed explanation of how the business model is applied is provided in the Other Matters section of the Strategic Report on pages 18 to 21. The full investment policy can be found on page 63.

Contents

Baronsmead Second Venture Trust plc

Audited Annual Report & Financial Statements for the year ended 30 September 2019

Strategic Report	
Financial Headlines Performance Summary	2
Chairman's Statement	4
Manager's Review	7
Ten Largest Investments	12
Principal Risks & Uncertainties	16
Other Matters	18
Directors' Report	
Report of the Directors	22
Board of Directors	22
Corporate Governance	25
Directors' Remuneration Report	33
Statement of Directors' Responsibilities	37
KPMG Independent Auditor's Report	38
Financial Statements	
Income Statement	45
Statement of Changes in Equity	46
Balance Sheet	47
Statement of Cash Flows	48
Notes to the Financial Statements	49
Appendices	
Investment Policy	63
Dividend History in the Last Ten Years	64
Dividends Paid Since Launch	64
Performance Record Since Launch	65
Cash Returned to Shareholders	65
Full Investment Portfolio	66
Glossary	68
Information	
Shareholder Information and Contact Details	70
Corporate Information	72

Some examples of our recent Investments



Yappy

Yappy is an online personalised dog product business founded in 2018 and operating in the UK and US. The Manager has successfully backed the founder of Yappy in a high growth, e-commerce business previously. The platform offers a seamless customer experience, with each user having their own personalised shop front with a large range of available products all tailored to the individual consumer.



Diaceutics

Diaceutics is a data analytics business in the pharma sector. Diaceutics aggregates and cleanses multiple data points specific to diagnostic testing from thousands of laboratories globally. It then uses the data and insights to help pharma companies either launching new drugs or accelerating growth of existing drugs.



The Panoply Holdings

The Panoply is a European IT services company focused on digital transformation in private companies and the public sector. Founded in 2016, The Panoply is pursuing a buy-and build strategy, initially consolidating four companies at IPO. The Company provides a range of services including consultancy and software development which supports customers to digitally enhance their businesses.



TravelLocal

TravelLocal is a global online travel marketplace, which through its technology platform connects consumers directly to vetted local travel experts to help design, organise and deliver bespoke holidays; resulting in a more authentic and personal holiday experience for each consumer.

If you have sold or otherwise transferred all of your shares in Baronsmead Second Venture Trust plc, please forward this document and the accompanying form of proxy as soon as possible to the purchaser or transferee, or to the stockbroker, bank or other agent through whom the sale or transfer was, or is being, effected, for delivery to the purchaser or transferee.

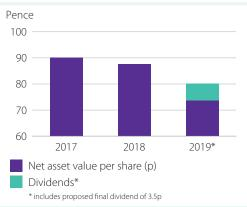
Financial Headlines



Net asset value total return¹

Net asset value ("NAV") total return to shareholders for every 100.0p invested at launch.

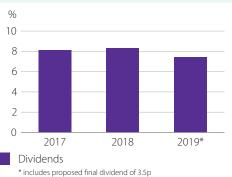
303.8p



Net asset value per share 1,2

NAV per share decreased 8.6 per cent to 80.1p in the 12 months to 30 September 2019, before deduction of dividends.

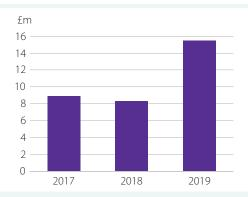
(8.6%)



Annual tax free dividend yield^{1,3}

Annual tax free dividend yield based on 6.5p dividends (including proposed final dividend of 3.5p) and opening NAV of 87.6p.

7.4%



New Investments

Investments made into 13 new and 7 follow on opportunities during the year.

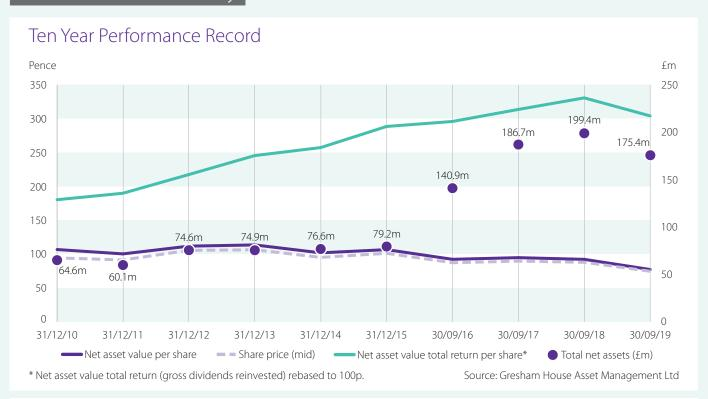
£15.6m

Alternative Performance Measures ("APM") – please refer to glossary on page 68 for definitions.

² Please refer to table on page 4 for breakdown of NAV per share movement.

³ New APM in 2019.

Performance Summary



Cash Returned to Shareholders by Date of Investment

The chart below shows the cash returned to shareholders based on the subscription price and the income tax reclaimed on subscription.



The Chairman's Statement forms part of the Strategic Report.

Chairman's Statement



John Davies
Chairman

This year has seen a downturn in NAV for the first time in 10 years as a result of the fall in quoted markets. However, we have seen steady, positive progress from our unquoted investments – including successful realisations.

Results

The Company's NAV per share decreased 8.6 per cent from 87.6p to 80.1p before payments of dividends during the year.

Results

	Pence per ordinary share
NAV as at 1 October 2018 (after final dividend)	87.6
Valuation decrease 8.6 per cent	(7.5)
NAV as at 30 September 2019 before dividends	80.1
Less:	
Interim dividend paid on 27 September 2019	(3.0)
Proposed final dividend of 3.5p payable, after shareholder approval, on 6 March 2020	(3.5)
NAV as at 30 September 2019 after dividends	73.6

Portfolio Review

At 30 September 2019, the Company's investment portfolio was valued at £120 million and comprised direct investments in a total of 80 companies of which 28 are unquoted and 52 are AIM-traded companies. The Company's investments in the LF Gresham House UK Micro Cap Fund ("Micro Cap"), LF Gresham House UK Multi Cap Income Fund ("Multi Cap") and LF Gresham House UK Smaller Companies Fund ("Smaller Companies") provide additional

diversity giving investment exposure to an additional 63 AIM-traded and fully listed companies and thus spreading investment risk across some 143 companies.

During the 12 months to 30 September 2019, the underlying value of the unquoted portfolio increased by 11 per cent. It was disappointing to see a decrease in the value of the AIM-traded portfolio of 19 per cent and a decrease of 7 per cent in the Micro Cap fund while the Multi Cap and Smaller Companies fund performance was flat over the period with a small increase of 1 per cent, following volatile trading since October 2018.

The quoted portfolios have been impacted by negative sentiment towards the UK equity markets due to the uncertainty surrounding Brexit and wider economic conditions. Smaller UK listed companies, and domestically focused businesses where your Trust's investee companies typically sit, have underperformed their larger and more international peers since the referendum result in 2016. The Manager believes that the underlying health and prospects of the portfolio remain strong and valuations are depressed. This view has been supported by an elevated level of takeover offers within UK small cap companies during 2019 coming from international trade as well as private equity buyers.

Investments and Divestments

The Manager has continued to build its investment activity to focus on the provision of development capital to earlier stage companies. The Board is pleased to report that the

Audited Annual Report & Financial Statements for the year ended 30 September 2019

investment rate has continued to grow and during the year the Company invested a total of nearly £16 million in 20 companies. The new investments in earlier stage opportunities may result in greater volatility in returns over time. However, the more mature, established portfolio of existing investments should assist in sustaining returns for shareholders as the new portfolio develops and grows.

There have been a number of strong realisations during the year. Firstly, from the unquoted portfolio, there was a total of £18 million realised from full and partial sales. Full realisations included a post-2015 investment, Symphony Ventures, a robotic process automation consultancy business, resulting in a successful return on cost of 2.4x. Other notable full realisations during the year were Create Health for 3.6x cost and Kirona for 3.1x cost. Upper Street Events and IP Solutions were sold for 0.7x cost and 0.4x cost respectively.

Three quoted investments were fully realised during the period. Sanderson Group was realised after a takeover resulting in a return of 2.7x cost and a partial divestment of STM Group realised 0.8x cost. A notable additional success was the partial profitable sale of shares in Bioventix. The Manager carefully reviews its larger quoted holdings and decided to crystallise some of the value in Bioventix resulting in an outstanding return of 15.0x cost. Our investments in Crawshaw Group, a chain of butchers and Paragon Entertainment were written off in the period, although the majority of the value of these investments had decreased in previous years.

The Board is delighted to see realised capital profits being created to continue to fund current and future dividends for shareholders.

Change of Dividend policy

The Board announced a change to the dividend policy on 23 September 2019. The previous policy was to sustain an annual dividend level at an average of 6.5p per ordinary share. The Board believes this is no longer appropriate for two reasons. Firstly, the number of shares has increased and will increase further through future fundraisings and the absolute level of this dividend may in time become too high to sustain consistently as a percentage of NAV and secondly, as the proportion of investments in earlier stage companies increases, following the VCT rule changes in 2015, it is expected that the timing of returns will be less predictable. The Board feels it is therefore prudent to adopt a yield based dividend.

The new policy is as follows:

The Board will decide the annual dividends each year and the level of the dividends will depend on investment performance, the level of realised returns and available liquidity. The dividend policy guidelines below are not binding and the Board retains the ability to pay higher or lower dividends relevant to prevailing circumstances. However, the Board confirms the following two guidelines that shape its dividend policy:

- The Board will, wherever possible, seek to pay two dividends to Shareholders in each calendar year, typically an interim in September and a final dividend following the AGM in February/March; and
- The Board will use, as a guide, when setting the dividends for a financial year, a sum representing 7 per cent of the opening NAV of that financial year.

7.4% annual dividend yield (including proposed final dividend of 3.5p)

£24.6m realised from full and partial sales during the year

NAV total return of 303.8p per 100p invested for founder shareholders.

Change of Manager

The change of Investment Manager from Livingbridge VC LLP ("Livingbridge") to Gresham House Asset Management Ltd ("Gresham House") on 30 November 2018 has been a smooth and well planned transition. The team that moved to Gresham House has continued to work in accordance with the terms of the original investment management and co-investment agreements, with continued support from Livingbridge partners, Andrew Garside and Sheenagh Egan.

The Board is pleased with the smooth and swift integration of the team into Gresham House and with the high level of support and investment provided by our new Investment Manager.

Fundraising

In August 2019 the Board announced its intention to raise new funds to enhance the Company's resources available for new and follow on investments over the next two to three years. Consequently, on 4 October 2019 the Company launched an offer for subscription to raise £20 million (before costs). As at the date of this statement there has been £9 million invested by shareholders and the offer remains open. We would like to thank existing shareholders for their continued support and to welcome new shareholders.

Annual General Meeting

I look forward to meeting as many shareholders as possible at the Annual General Meeting ("AGM") to be held at 11.00am on 27 February 2020, at Saddlers' Hall, 40 Gutter Lane, London, EC2V 6BR. As usual I will present my own review of the year and will be joined by the Manager. We would be delighted if you would then join us for lunch afterwards.

Director Appointment

We are pleased to welcome Sarah Fromson as a new Director. Sarah has recently retired as Head of Risk at The Wellcome Trust Ltd and the Board believes that her extensive risk and governance experience will provide increased breadth and

additional expertise to the Board for the benefit of our shareholders.

The Directors intend to review Board succession in due course.

Brexit

The impact of the uncertainty caused by the long-awaited Brexit deal has been most keenly felt in the volatile performance of our AIM portfolio over the year. The Board and Investment Manager have considered the risks Brexit poses to the unlisted investments in the portfolio. The impact of changes in foreign currency exchange rates, the supply of labour and short-term fluctuations in demand has been assessed across the portfolio of unlisted investments. The Board and the Investment Manager continue to believe that the investment portfolio is robustly positioned to withstand the potential impact of Brexit.

The Investment Manager continues to consider the risks and opportunities that Brexit may present in all new investment and portfolio management decisions. The early stage investment arena remains highly active in the UK and Brexit does not appear to be reducing demand for investment from young, innovative and ambitious UK companies. The Board will continue to monitor Brexit developments as they occur.

Outlook

There are macro-economic risks arising from external factors including a General Election, Brexit and trade wars and the quoted markets have experienced volatility this year. As always, the Investment Manager endeavours to focus on fundamentals of company performance and looks to the long term, as supported by the VCT evergreen structure. Risk mitigation also comes in part from increasing diversity across a large portfolio of now 80 direct investees.

John Davies

Chairman

22 November 2019

Manager's Review



Ken WottonHead of Quoted Investments



Steve Cordiner
Head of Unquoted Investments



Bevan Duncan
Head of Portfolio Management



Tania Hayes

Divisional Finance Director



Andrew Hampshire
Gresham House
Chief Operating Officer

It is disappointing to report a decline in the net asset value total return over the year. This has been driven by the underperformance of the quoted portfolio primarily linked to the negative market sentiment towards UK small cap stocks. We continue to believe that there is an attractive long-term investment case for the majority of the large quoted holdings. The unquoted portfolio has seen steady performance with some strong realisations during the year helping offset some of the quoted portfolio decline.

PORTFOLIO REVIEW

Overview

The net assets of £175 million were invested as follows:

	NAV (£m)	% of NAV*	Number of investees	% return in the year**
Unquoted	49	28	28	11
AIM-traded companies	72	41	52	(19)
LF Gresham House UK Micro Cap Fund	23	13	45	(7)
LF Gresham House UK Multi Cap Income Fund	3	2	42	1
LF Gresham House UK Smaller Companies Fund	3	2	39	1†
Liquid assets#	25	14	N/A	
Totals	175	100	206	

^{*} By value as at 30 September 2019.

During the year there were:

- 13 new and 7 follow on investments in unquoted and quoted companies totalling £15.6m
- 11 realisations and 1 loan note repayment that delivered proceeds totalling £24.6m

Each quarter the direction of general trading and profitability of all investee companies is assessed so that the Board can monitor the overall health and trajectory of the portfolio. At 30 September 2019, 88 per cent of the 80 companies directly held in the portfolio (excluding the investments held by Collective Investment Vehicles) were progressing steadily or better.

The tables on pages 10 and 11 show the breakdown of new investments and realisations over the course of the year and overleaf is commentary on some of the key highlights in both the unquoted and quoted portfolios.

^{**} Return includes interest received on unquoted realisations during the year.

[†] Return since investment, June 2019.

[#] Represents cash, OEICs and net current liabilities.

Investment Activity – Unquoted and Quoted

During the year, £15.6 million was invested in 20 companies including 13 new additions to the portfolio and 7 follow on investments. Below are descriptions of a selection of the new investments made;

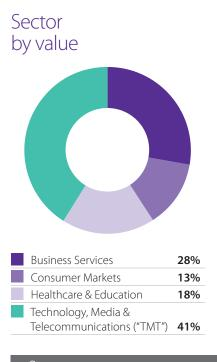
- Diaceutics plc (quoted) is a data analytics business in the pharma sector.
- Rockfish Group Limited (unquoted) is a chain of specialist seafood restaurants based in Devon. Rockfish specialise in serving fresh local & sustainable seafood from their chain of six restaurants.
- Storyshare Holdings Ltd (unquoted) provides learning and employee engagement software for large businesses with mobile or international workforces
- The Panoply Holdings plc (quoted) is an IT services company focused on digital transformation in private companies and the public sector. The Company provides a range of services including consultancy and software development which supports customers to digitally enhance their businesses.
- TravelLocal Ltd (unquoted) is an online travel agent that
 differentiates itself from traditional bespoke holiday operators
 by putting customers directly in touch with experts who live in
 each country to help arrange itineraries, providing a more
 authentic and unique experience.

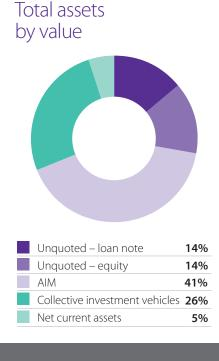
- Vinoteca Ltd (unquoted) is a wine bar and restaurant business built around an extensive wine choice and seasonal contemporary food. The company operates a chain of five wine bars and restaurants in London with a sixth site currently in development in Birmingham.
- Your Welcome (unquoted) supplies tablets and software into vacation rental, Airbnb and corporate letting properties, with their proprietary software improving the guest experience through an information portal, providing tips and recommendations on the local area and a guest communication tool.

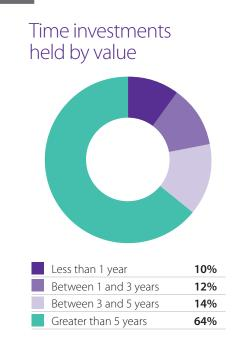
The company continues to execute its investment strategy developed since the November 2015 VCT rule changes. The strategy is to diversify investment across a number of smaller investments with the expectation of selectively providing follow on funding as these companies grow.

As Investment Manager we have a hands-on approach with each investment company working with the management teams to help them accelerate growth. In addition to our in-house portfolio team, we have a network of operating partners who have deep experience of supporting investee companies and in delivering key business milestones and unlocking growth.

Investment Diversification at 30 September 2019







Baronsmead Second Venture Trust plc

Audited Annual Report & Financial Statements for the year ended 30 September 2019

Unquoted Portfolio

Performance

The unquoted portfolio has had a steady year of progress with a performance of 11 per cent increase over the course of the year. The portfolio is valued by the Board using a consistent valuation methodology every quarter. The majority of the value created by portfolio companies comes from trading and operational improvements including revenue and margin growth, rather than financial leverage.

Divestments

During the year the unquoted portfolio returned £18 million in proceeds following the full realisation of Create Health (3.6x cost), Kirona (3.1x cost) and Symphony Ventures Ltd (2.4x cost). This represents an excellent trio of realisations.

Along with the three successful realisations, two companies were fully realised at a loss. Upper Street Events was sold for 0.7x cost and IP Solutions was fully realised for 0.4x cost. Armstrong Craven made a loan note repayment within the year and has now returned 1.7x original invested cost over the course of our hold period. There was also a partial loan note write off in CMME as part of a balance sheet restructure.

After the year end the Company realised its investment in CR7 at a full loss.

Quoted Portfolio (AIM-traded investments)

Performance

The quoted portfolio has had disappointing performance during the year with a decrease of 19 per cent as a result of difficult market conditions.

The three top performers were Sanderson Group, a software and IT services business focused on digital retail technology and enterprise software to manufacturing, wholesale distribution and logistics sectors, which was fully realised during the year after announcing a recommended cash offer by Aptean Limited; Bioventix, a manufacturer and supplier of sheep monoclonal antibodies for global diagnostic applications, driven by strong interim results earlier in the year and lxico a pharma-focused data analytics and services business specialising in neurodegenerative diseases, after a strong trading update announcing contract wins and results expected to be materially ahead of expectations.

Detractors to performance were Netcall, a customer engagement software provider who issued a profit downgrade due to delayed contracts, LoopUp Group, a conference calling solutions provider following a profit warning due to lower activity in the existing customer base and Dods Group, a provider of business intelligence, conference and media services to the political, public sector and corporate markets, following a profit warning due to softer trading conditions in the UK driven by political uncertainty towards the end of 2018.

While we have seen valuation decreases in a number of the companies in our quoted portfolio we believe the drop in performance is largely due to market sentiment. We closely monitor our AIM portfolio with a rolling programme of independent reviews of top AIM holdings and broadly continue to be positive on the long-term investment prospects of these companies.

Divestments

Proceeds totalled £6.2 million during the year following three full and two partial realisations. Sanderson Group was fully realised following a takeover by Aptean Limited realising 2.7x cost while Crawshaw Group and Paragon Entertainment were written off for zero proceeds during the year. The opportunity to crystallise some profits was taken in two companies with proceeds of £2 million in Bioventix representing a 15.0x cost and a small realisation in STM Group realising 0.8x cost.

Collective Investment Vehicles

LF Gresham House UK Micro Cap Fund ("Micro Cap") had a negative return of 7 per cent over the year (2018, 19 per cent). At 30 September 2019, Baronsmead Second Venture Trust's cumulative £6.2 million investment was valued at £22.6 million. As at 30 September 2019, the Micro Cap fund held investments in 45 AlM-traded and main market listed companies.

The investment in LF Gresham House UK Multi Cap Income Fund ("Multi Cap") has had a modest increase of 1 per cent over the year. At 30 September 2019, Baronsmead Second Venture Trust's investment was valued at £3.0 million. At the year end the Multi Cap fund held investments in 41 AIM-traded and main market listed companies.

During the year Baronsmead Second Venture Trust plc invested £2.5 million in LF Gresham House UK Smaller Companies Fund ("Smaller Companies"). Since investment in June the fund has increased by 1 per cent. As at 30 September 2019, the Smaller Companies fund had a portfolio of 39 AIM traded and Main market listed companies. The Investment Manager does not receive any additional fees from the Company for managing these investments.

Liquid assets (cash and near cash)

Baronsmead Second Venture Trust plc had cash and liquidity OEICs of approximately £29 million at the year-end. This asset class is conservatively managed to take minimal or no capital risk.

OUTLOOK

We anticipate further periods of market volatility during the remainder of 2019 and into 2020, given the wider political and macro-economic uncertainties. However, we continue to believe that in an uncertain market environment our focus on investing in a diverse portfolio of companies with strong fundamental attributes has the potential to outperform over the cycle.

Gresham House Asset Management Ltd

Investment Manager

22 November 2019

Investments in the year

Company	Location	Sector	Activity	Book cost £'000
Unquoted investments New				
IWP Holdings Ltd	London	Business Services	Investment management advisory services	1,587
Vinoteca Ltd	London	Consumer Markets	Chain of wine bars / restaurants	1,054
Samuel Knight International Ltd	Newcastle Upon Tyne	Business Services	Global recruitment specialists	795
TravelLocal Ltd	London	Consumer Markets	Online travel agent specialising in tailor-made holidays	795
Cisiv Ltd	London	TMT	Pharmaceutical web-based software platform	789
Rainbird Technologies Ltd	Norfolk	TMT	Decision support software with a focus on professional services and the financial services sector	789
RockFish Group Ltd	Devon	Consumer Markets	Seafood restaurant chain	789
Tribe Digital Holdings Pty Ltd	London	TMT	Influencer marketing interface	788
Storyshare Holdings Ltd	London	TMT	Business App developer	605
Yappy Ltd	Manchester	Consumer Markets	Supplier of customisable pet products	530
Follow on				
Custom Materials Ltd (trading as Moteefe)	London	TMT	Retailer of customisable products	955
Your Welcome Ltd	London	TMT	Supplier of tablets and software for vacation rental properties	662
Equipsme (Holdings) Ltd	London	Business Services	SME Health Insurance Plans Provider	158
SilkFred Ltd	London	Consumer Markets	Online Fashion market place	141
Total unquoted investments				10,437
AIM-traded investments New				
Diaceutics plc	Belfast	Healthcare & Education	Pharmaceutical data analytics and services	1,590
Entertainment Al plc	London	TMT	Provides automated platform for analysis and monetisation of video content	1,590
The Panoply Holdings plc	London	TMT	Information technology services company operating in the digital transformation sector	660
Follow on				
CloudCall Group plc	Leicestershire	TMT	Cloud based telephony platform	1,051
Collagen Solutions plc	London	Healthcare & Education	Develops and manufactures medical grade collagen	139
Access Intelligence plc	London	Business Services	Provider of corporate communications and reputation management software	83
Total AIM-traded investment	s			5,113
Total investments in the year				15,550

Realisations in the year

Company		First investment date	Original book cost* £'000	Proceeds‡ £'000	Overall multiple return*
Unquoted realisations					
Create Health Ltd	Trade sale	Mar 13	679	6,017	3.6
Kirona Ltd	Trade sale	Dec 14	1,303	5,308	3.1
Symphony Ventures Ltd	Trade sale	Aug 17	1,925	4,280	2.4
Upper Street Events Ltd	Trade sale	Dec 14	2,329	1,471	0.7
Armstrong Craven Ltd	Loan repayment	Jun 13	740	1,142	1.7
IP Solutions Ltd	Trade sale	Dec 14	1,690	165	0.4
CMME Group Ltd	Loan note restructure	Apr 15	1,198	0	0.0
Total unquoted realisations		9,864	18,383		
AIM-traded realisations					
Sanderson Group plc	Take over	Dec 04	1,324	3,568	2.7
Bioventix plc	Market sale	Jun 13	164	2,449	15.0
STM Group plc	Market sale	Mar 08	289	232	0.8
Crawshaw Group plc	Write Off	Jul 14	835	0	0.0
Paragon Entertainment Ltd	Write Off	Dec 11	1,020	0	0.0
Total AIM-traded realisations			3,632	6,249	
Total realisations in the year			13,496	24,632 [†]	

[#] Residual book cost at realisation date.

[‡] Proceeds at time of realisation including interest.

^{*} Includes interest/dividends received, loan note redemptions and partial realisations accounted for in prior periods.

 $^{\ \ \, \}text{1} \ \, \text{Deferred consideration of £24,000 was received in respect of Eque2 which had been sold in a prior period.}$

The top ten investments by current value at 30 September 2019 illustrate the diversity of investee companies within the portfolio. For consistency across the top ten and based on guidance from the AIC, data extracted from the last set of published audited accounts is shown in the tables below. However, this may not always be representative of underlying financial performance for several reasons. Published accounts lodged at Companies House are out of date and the Manager works from up to date management accounts and has access to draft but unpublished annual audited accounts prepared by the companies. In addition, pre-tax profit in statutory accounts is often not a representative indicator of underlying profitability as it can be impacted by, for example, deductions of non-cash items such as amortisation that relate to investment structures rather than operating performance.

Ten Largest Investments

Carousel Logistics Ltd
Sittingbourne

Unquoted

http://www.carousel.eu



Carousel Logistics based in Kent, designs and manages bespoke supply chain management solutions for clients with time critical, challenging or high touch customer care needs. Carousel has a wide range of international clients for whom it delivers a complete integrated service including e-fulfilment, procurement, warehousing, distribution, reverse logistics and international innight services. Carousel acquired BDA in 2019, cementing its position as an industry leader underpinned by cutting edge technology. The acquisition increased company revenue by 50 per cent.

All funds managed by Gresham House

First investment: October 2013 Total original cost: £4,245,000 Total equity held: 26.7%

Baronsmead Second Venture Trust only

Original cost: £2,336,000 Valuation: £9,812,000

Valuation basis: Earnings Multiple Income recognised in the year: £205,000

% of equity held: 14.7% Voting rights: 15.8%

Year ended 31 December

	2018	2017
	£ million	£ million
Sales:	38.5	31.8
Pre-tax profits:	(1.6)	0.0
Net Assets:	2.3	1.8
No. of Employees:	124	128

Source: Carousel Logistics Holdings Limited, Annual Report and Financial Statement 31 December 2018

2 Ideagen Plc
Nottinghamshire
Quoted
www.ideagen.com



Ideagen is a governance, risk management and compliance ("GRC") software and solutions business operating predominantly in the healthcare, transport, aerospace & defence, manufacturing and financial services sectors. It provides content lifecycle solutions that enable organisations to meet their regulatory and compliance standards, helping them to reduce corporate risks and deliver operational excellence. Its solutions cover enterprise and incident risk management, operational safety and quality management, audit risk management, as well as content and clinical solutions for the NHS. Since the Baronsmead VCTs invested, the company has successfully executed a buy-and-build strategy in the GRC software market to add capability and build on its market position.

All funds managed by Gresham House[†]

First investment: January 2013 Total original cost: £3,000,000 Total equity held: 5.0%

Baronsmead Second Venture Trust only

Original cost: £1,650,000 Valuation: £8,950,000 Valuation basis: Bid Price

Income recognised in the year: £16,000

% of equity held: 2.8% Voting rights: 2.8%

Year ended 30 April

	2019	2018
	£ million	£ million
Sales:	46.7	36.1
Pre-tax profits:	1.4	1.4
Net Assets:	73.7	50.5
No. of Employees:	451	375

Source: Ideagen plc, Annual Report and Accounts, 30 April 2019

[†] Excludes collective investment vehicles

Baronsmead Second Venture Trust plc

Audited Annual Report & Financial Statements for the year ended 30 September 2019

Happy Days Consultancy Ltd Cornwall

Unquoted

www.happydaysnurseries.com



Happy Days is a leading child day care and early years education provider operating from 21 settings across the South West. The business focusses on delivering outstanding quality childcare in premium settings within its target geographic markets.

The investment has enabled Happy Days to continue its UK expansion strategy through supporting the funding to develop new leasehold nursery settings in attractive markets.

All funds managed by Gresham House

First investment: April 2012 Total original cost: £7,600,000 Total equity held: 57.2%

Baronsmead Second Venture Trust only

Original cost: £4,180,000 Valuation: £6,144,000

Valuation basis: Earnings Multiple Income recognised in the year: £Nil

% of equity held: 31.5% Voting rights: 19.4%

Year ended 31 December

	2018	2017
	£ million	£ million
Sales:	9.8	8.0
Pre-tax profits:	(1.9)	(2.2)
Net Assets:	(8.2)	(6.5)
No. of Employees:	371	336

Source: H. Days Holdings Ltd, Annual Report and Financial Statements 31 December 2018

4 Bioventix Plc Surrey
Quoted
www.bioventix.com



Bioventix manufactures and supplies high affinity sheep monoclonal antibodies for use in diagnostic applications such as clinical blood testing. The company was founded in 2003 as a biotechnology company and their strategy is to identify new or existing commercial assays for which there is a need for improved antibodies. They supply antibodies to almost all of the global multinational immunodiagnostics companies. Since the Baronsmead VCTs first invested in 2013, the company has tripled its revenues and almost quadrupled profits.

All funds managed by Gresham House[†]

First investment: June 2013 Total original cost: £711,000 Total equity held: 5.3%

Baronsmead Second Venture Trust only

Original cost: £391,000 Valuation: £5,517,000 Valuation basis: Bid Price

Income recognised in the year: £256,000

% of equity held: 2.9% Voting rights: 2.9%

Year ended 30 June

2019	2018
£ million	£ million
9.3	8.0
7.0	6.9
10.8	11.0
16	15
	£ million 9.3 7.0 10.8

Source: Bioventix plc, Annual Report and Financial Statements 30 June 2019

[†] Excludes collective investment vehicles

Pho Holdings Ltd London

Unquoted www.phocafe.co.uk



Pho is a fast casual restaurant chain serving Vietnamese street food. Pho - a noodle soup is the national dish of Vietnam. Pho also offer an array of Vietnamese dishes and drinks.

Pho was founded in 2005 and now successfully operates from 29 sites in several different channels: London High St sites (e.g. Soho, Clerkenwell); regional sites (e.g. Brighton, Leeds); and food courts in shopping centres (e.g. Westfield). Sales through the home delivery channel also continue to grow strongly.

All funds managed by Gresham House

First investment: July 2012 Total original cost: £4,402,000 Total equity held: 28.6%

Baronsmead Second Venture Trust only

Original cost: £2,422,000 Valuation: £5,391,000

Valuation basis: Earnings Multiple Income recognised in the year: £Nil

% of equity held: 15.8% Voting rights: 15.8% Year ended 25 February

million
25.9
0.0
4.5
540

Source: Pho 2012 Ltd, Directors' Report and Financial Statements 25 February 2018.

Cerillion Plc London Ouoted

www.cerillion.com



Cerillion provides carrier-grade enterprise CRM and billing software to telecoms companies globally. Cerillion's core product provides mission critical functionality to allow customers to manage their billing, charging, network provisioning, workflow and CRM processes, all of which are key from a business operations, revenue delivery and customer pipeline management perspective. Currently Cerillion provide solutions to customers across 43 countries, which include their core product as well as Cerillion Skyline, an industry agnostic software as a service billing application.

All funds managed by Gresham House

First investment: November 2015 Total original cost: £4,000,000 Total equity held: 17.8%

Baronsmead Second Venture Trust only

Original cost: £2,200,000 Valuation: £4,979,000 Valuation basis: Bid Price

Income recognised in the year: £133,000

% of equity held: 9.8% Voting rights: 9.8%

Year ended 30 September

	2018	2017
	£ million	£ million
Sales:	17.4	16.0
re-tax profits:	1.8	2.0
Vet Assets:	14.4	13.8
No. of Employees:	189	171

Source: Cerillion plc, Annual Report and Accounts

Glide Ltd Somerset Unquoted

www.glidegroup.co.uk



Glide provides broadband and WiFi connections to student accommodation, build to rent properties and business parks, and utilities & bill-sharing to students and landlords. It delivers niche connectivity to harder-to-serve parts of the market. Glide acquired its Shared Living division, focused on bill splitting, in May 2016 and Warwicknet in December 2016. The business reaches over 100,000 premises and 350,000 students, and is active internationally, selling in the UK, Ireland, Spain, Italy, Germany, Austria and The Netherlands.

All funds managed by Gresham House

First investment: May 2007 Total original cost: £5,000,000 Total equity held: 8.1%

Baronsmead Second Venture Trust only

Original cost: £2,500,000 Valuation: £4,892,000

Valuation basis: Earnings Multiple Income recognised in the year: £Nil

% of equity held: 4.0% Voting rights: 4.0% Year ended 31 January

	2019	2018*
	£ million	£ million
Sales:	52.3	11.1
Pre-tax profits:	(15.1)	(4.2)
Net Assets:	(56.1)	(40.5)
No. of Employees:	278	235
Source: Glide Tonco Ltd. Report	and Financial S	tatements

31 January 2019. 3 month period ended 31 January 2018.

^{* 52} week Period ended 25 February 2018.

^{**52} week Period ended 26 February 2017.

Baronsmead Second Venture Trust plc

Audited Annual Report & Financial Statements for the year ended 30 September 2019

Ten10 Group Ltd London Unquoted

www.ten10.com



Ten10 is one of the leading independent provider's of quality assured technical testing services in the UK onshore market. It achieves this by offering a unique, seamless set of dedicated testing services (with deep specialism in agile environments) from staff augmentation through managed delivery to outsource all deliveries through the Ten10 assurance wrapper ('Tenology').

In December 2015, Centre4Testing merged with The Test People and the combined organisation was rebranded as Ten10. Now, Ten10 has offices in both London and Leeds with over 200 specialists working alongside Enterprise and mid-market clients and helping to solve some of their most critical technical challenges.

All funds managed by Gresham House

First investment: February 2015 Total original cost: £4,237,000 Total equity held: 20.8%

Baronsmead Second Venture Trust only

Original cost: £2,331,000 Valuation: £4,185,000

Valuation basis: Earnings Multiple Income recognised in the year: £777,000

% of equity held: 11.4% Voting rights: 10.3% Year ended 30 April

•	2019	2018
	£ million	£ million
Sales:	24.9	20.8
Pre-tax profits:	(0.4)	(2.2)
Net Assets:	(0.1)	0.6
No. of Employees:	228	195
Source: Ten10 Group Limited	l, Annual Rep	ort and

Inspired Energy Plc Lancashire Ouoted

www.inspiredenergy.co.uk



Inspired Energy is an energy consultancy business for commercial and industrial clients, providing energy procurement, management and advisory services to optimise energy costs and carbon emissions. Established in 2000, the company now has a team of 240 energy professionals who advise and manage over 11,500 clients. The corporate division comprises five subsidiaries and provides review, analysis and negotiation of gas and electricity contracts on behalf of corporate clients; the SME division offers reduced tariffs and contracts based on unique customer situation. The Baronsmead VCTs first invested as cornerstone investors in the 2011 IPO and since then Inspired Energy has grown revenues 11.4x both organically and through acquisitions.

All funds managed by Gresham House[†] First investment: November 2011 Total original cost: £1,437,000

Financial Statements 30 April 2019.

Total equity held: 6.4%

Baronsmead Second Venture Trust only

Original cost: £861,000 Valuation: £4.133.000 Valuation basis: Bid Price

Income recognised in the year: £178,000

% of equity held: 3.8% Voting rights: 3.8% Year ended 31 December

	2018	2017
	£ million	£ million
Sales:	32.7	26.4
Pre-tax profits:	4.2	3.0
Net Assets:	45.3	24.6
No. of Employees:	332	257
Source: Inspired Energy pla	Annual Report and	Accounts

Netcall Plc Hertfordshire Quoted

www.netcall.com



Netcall is one of the UK's leading providers of customer engagement solutions. They support organisations to deliver outstanding customer service and achieve a realistic return on their investment. Some of the challenges their solutions can help to overcome include customer contact across multiple channels, resource utilisation, improving customer satisfaction ratings, process automation, unifying communications effectively and maximising available budget.

Currently over 700 organisations in the public, private and healthcare markets use one or more of the Netcall solutions which include contact management, business process management. workforce optimisation and enterprise content management.

All funds managed by Gresham House[†]

First investment: July 2010 Total original cost: £4,354,000 Total equity held: 17.2%

Baronsmead Second Venture Trust only

Original cost: £2,616,000 Valuation: £3,994,000 Valuation basis: Bid Price

Income recognised in the year: £78,000

% of equity held: 10.3% Voting rights: 10.3% Vear ended 30 June

	2019	2018
	£ million	£ million
Sales:	22.9	21.9
Pre-tax profits:	0.8	0.0
Net Assets:	21.9	21.5
No. of Employees:	230	217
Source: Netcall Plc, Annual Repo	ort and Account	ts, 30 June

[†] Excludes collective investment vehicles.

for the year ended 30 September 2019

Strategic Report

Principal Risks & Uncertainties

The Board has included below details of the principal risks & uncertainties facing the Company and the appropriate measures taken in order to mitigate these risks as far as practicable.

Principal Risk	Context	Specific risks	Possible impact	Mitigation
Loss of approval as a Venture Capital Trust	The Company must comply with section 274 of the Income Tax Act 2007 which enables its investors to take advantage of tax relief on their investment and on future returns.	Breach of any of the rules enabling the Company to hold VCT status could result in the loss of that status.	The loss of VCT status would result in shareholders who have not held their shares for the designated holding period having to repay the income tax relief they had already obtained and future dividends and gains would be subject to income tax and capital gains tax.	The Board maintains a safety margin on all VCT tests to ensure that breaches are unlikely to be caused by unforeseen events or shocks. The Investment Manager monitors all of the VCT tests on an ongoing basis and the Board reviews the status of these tests on a quarterly basis. Specialist advisors audit the tests on a bi-annual basis and report to the Audit Committee on their findings.
Legislative	VCTs were established in 1995 to encourage private individuals to invest in early stage companies that are considered to be risky and therefore have limited funding options. In return, the state provides these investors with tax reliefs which fall under the definition of state aid.	A change in government policy regarding the funding of small companies or changes made to VCT regulations to comply with EU State Aid rules could result in a cessation of the tax reliefs for VCT investors or changes to the reliefs that make them less attractive to investors.	The Company might not be able to maintain its asset base leading to its gradual decline and potentially an inability to maintain either its buy back or dividend policies.	The Board and the Investment Manager engage on a regular basis with HMT and industry representative bodies to demonstrate the cost benefit of VCTs to the economy in terms of employment generation and taxation revenue. In addition, the Board and the Investment Manager have considered the options available to the Company in the event of the loss of tax reliefs to ensure that it can continue to provide a strong investment proposition for its shareholders despite the loss of tax reliefs.
Investment performance	The Company invests in small, mainly UK based companies, both unquoted and quoted. Smaller companies often have limited product lines, markets or financial resources and may be dependent for their management on a smaller number of key individuals and hence tend to be riskier than larger businesses.	Investment in poor quality companies with the resultant risk of a high level of failure in the portfolio.	Reduction in both the capital value of investors shareholdings and in the level of income distributed.	The Company has a diverse portfolio where the cost of any one investment is typically less than 5 per cent of NAV thereby limiting the impact of any one failed investment. The Investment Management team has a strong and consistent track record over a long period. The Investment Manager undertakes extensive due diligence procedures on every new investment and reviews the portfolio composition maintaining a wide spread of holdings in terms of financing stage and industry sector.
Economic, political and external factors	Whilst the Company invests in predominantly UK businesses, it relies heavily on Europe as one of its largest trading partners. This, together with the increase in globalisation, means that economic unrest and shocks in other jurisdictions, as well as in the UK, can impact on UK companies, particularly smaller ones that are more vulnerable to changes in trading conditions. In addition the potential impact of leaving the European Union remains uncertain.	Events such as fiscal policy changes, Brexit, economic recession, movement in interest or currency rates, civil unrest, war or political uncertainty or pandemics can adversely affect the trading environment for underlying investments and impact on their results and valuations.	Reduction in the value of the Company's assets with a corresponding impact on its share price may result in the loss of investors through buybacks and may limit its ability to pay dividends.	The Company invests in a diversified portfolio of companies across a number of industry sectors, which provides protection against shocks as the impact on individual sectors can vary depending upon the circumstances. In addition, the Manager uses a limited amount of bank gearing in its investments which enables its investments to continue trading through difficult economic conditions. The Company always maintains healthy cash balances so that it can support portfolio companies with further investment should the investment case support it. The Board reviews the make up and progress of the portfolio each quarter to ensure that it remains appropriately diversified and funded.
Regulatory & Compliance	The Company is authorised as a self-managed Alternative Investment Fund Manager ("AIFM") under the Alternative Investment Fund Managers Directive ("AIFMD") and is also subject to the Prospectus and Transparency Directives. It is required to comply with the Companies Act 2006 and the UKLA Listing Rules.	Failure of the Company to comply with any of its regulatory or legal obligations could result in the suspension of its listing by the UKLA and/or financial penalties and sanction by the regulator or a qualified audit report.	The Company's performance could be impacted severely by financial penalties and a loss of reputation resulting in the alienation of shareholders, a significant demand to buy back shares and an inability to attract future investment. The suspension of its shares would result in the loss of its VCT taxation status and most likely the ultimate liquidation of the Company.	The Board and the Investment Manager employ the services of leading regulatory lawyers, sponsors, auditors and other advisers to ensure the Company complies with all of its regulatory obligations. The Board has strong systems in place to ensure that the Company complies with all of its regulatory responsibilities. The Investment Manager has a strong compliance culture and employs dedicated compliance specialists within its team who support the Board in ensuring that the Company is compliant.
Operational	The Company relies on a number of third parties, in particular the Investment Manager, to provide it with the necessary services such as registrar, sponsor, custodian, receiving agent, lawyers and tax advisers.	The risk of failure of the systems and controls of any of the Company's advisers leading to an inability to service shareholder needs adequately, to provide accurate reporting and accounting and to ensure adherence to all VCT legislation rules.	Errors in shareholders records or shareholdings, incorrect marketing literature, non compliance with listing rules, loss of assets, breach of legal duties and inability to provide accurate reporting and accounting all leading to reputational risk and the potential for litigation.	The Board has appointed an Audit Committee who review the internal control (ISAE3402) and/or internal audit reports from all significant third party service providers, including the Investment Manager, on a bi-annual basis to ensure that they have strong systems and controls in place including Business Continuity Plans. The Board regularly reviews the performance of its service providers to ensure that they continue to have the necessary expertise and resources to provide a high class service and always where there has been any changes in key personnel or ownership.

The financial risks faced by the Company are covered within the Notes to the Financial Statements on pages 58 to 61.

16 www.baronsmeadvcts.co.uk www.baronsmeadvcts.co.uk 17

Other Matters

Applying the Business Model

This section of the Strategic Report sets out the practical steps that the Board has taken in order to apply the business model, achieve the investment objective and adhere to the investment policy. The investment policy, which is set out in full on page 63, is designed to ensure that the Company continues to qualify, and is approved, as a VCT by HM Revenue and Customs.

Investing in the Right Companies

Investments are primarily made in companies which are substantially based in the UK, although many of these investees may have some trade overseas. Investments are selected in the expectation that the application of private equity disciplines, including an active management style for unquoted companies, will enhance value and enable profits to be realised from planned exits.

The Board has delegated the management of the investment portfolio to Gresham House. The Manager has adopted a 'top-down, macro economic and sector-driven' approach to identifying and evaluating potential investment opportunities, by assessing a forward view of firstly the broader business environment, then the sector and finally the specific potential investment opportunity.

Based on its research, the Manager has selected a number of sectors that it believes will offer attractive growth prospects and investment opportunities. Diversification is also achieved by spreading investments across different asset classes and making investments for a variety of different periods.

The Manager's Review on pages 7 to 9 provides a review of the investment portfolio and of market conditions during the year, including the main trends and factors likely to affect the future development, performance and position of the business.

Risk is spread by investing in a number of different businesses within different qualifying industry sectors using a mixture of securities. The maximum the Company will invest in a single company (including a collective investment vehicle) is 15 per cent of its investments by value of its investments calculated in accordance with Section 278 of the Income Tax Act 2007 (as amended) ("VCT Value"). The value of an individual investment is expected to increase over time as a result of trading progress and a continuous assessment is made of its suitability for sale.

The Company invests in a range of securities including, but not limited to, ordinary and preference shares, loan

stocks, convertible securities and permitted non qualifying investments as well as cash. Unquoted investments are usually structured as a combination of ordinary shares and loan stocks or preferred shares, while AIM-traded investments are primarily held in ordinary shares. Pending investment in VCT qualifying investments, the Company's cash and liquid funds are held in permitted non qualifying investments.

VCTs are required to comply with a number of different regulations and the Company has appointed PricewaterhouseCoopers LLP ("PwC") as VCT Tax Status Advisers to advise it on compliance with VCT requirements. PwC reviews new investment opportunities, as appropriate, and regularly reviews the investment portfolio of the Company. PwC works closely with the Manager and reports directly to the Board.

Environmental, Human Rights, Employee, Social and Community Issues

The Company seeks to conduct its affairs responsibly and the Manager is encouraged to consider environmental, human rights, social and community issues, where appropriate, with regard to investment decisions.

The Company is required, by company law, to provide details of environmental (including the impact of the Company's business on the environment), employee, human rights, social and community issues; including information about any policies it has in relation to these matters and the effectiveness of these policies. The Company does not have any employees and as a result does not maintain specific policies in relation to these matters.

As a signatory to the UN-supported Principles for Responsible Investment, Gresham House is committed to operating responsibly and sustainably, and believes its strategy of taking the long view in delivering sustainable investment solutions will continue to be a growing factor in the strength of its market position.

Gresham House has an Environmental, Social and Governance ("ESG") policy. The six principles of the Gresham House policy are:

- 1) Encourage a work environment which values and respects all employees.
- 2) Adopt a responsible and ethical approach to governance.

Audited Annual Report & Financial Statements for the year ended 30 September 2019

- 3) Incorporate ESG considerations into all investment analysis and decision-making processes where relevant.
- 4) Ensure Group-wide awareness of ESG issues and compliance with the Group ESG policy.
- 5) Promote awareness and adoption of ESG considerations.
- 6) Inform our investors of this ESG policy and provide them with information on our approach to ESG issues.

Within the Strategic Equity division of Gresham House, our investment teams judge sound corporate governance to be a significant factor in a company's ability to create and sustain long-term shareholder value. ESG considerations are integrated into our investment processes. Gresham House supports the UK Stewardship Code and complies with its guidelines regarding proxy voting and engagement. Gresham House is currently undertaking a review looking at how it can further integrate ESG considerations across all aspects of the investment lifecycle. As part of that, Gresham House is implementing tailored versions of its overarching policy for each asset class. Within those policies it is looking at how its approach to Sustainable Investing will contribute towards the UN Sustainable Development Goals alongside improvements to the reporting and engagement with investee companies on the subjects of governance, social impact, the environment and climate change where appropriate.

Global Greenhouse Gas Emissions

The Company has no greenhouse gas emissions to report from the operations of the Company, nor does it have responsibility for any other emissions producing sources under the Companies Act 2006 (Strategic Report and Directors' Reports) Regulations 2013, including those within its underlying investment portfolio.

Gender Diversity

The Board of Directors of the Company comprises four male Directors and one female Director.

Appointment of the Manager

The Board expects the Manager to continue to deliver a performance which meets the objective of achieving long-term investment returns, including tax free dividends. A review of the Company's performance during the financial year, the position of the Company at the year end and the outlook for the coming year is contained within the Chairman's Statement on pages 4 to 6. The Board assesses the performance of the Manager in meeting the Company's objective against the KPIs.

The management agreement

Under the management agreement, the Manager receives a fee of 2.5 per cent per annum of the net assets of the Company. In addition, the Manager is responsible for providing all secretarial, administrative and accounting services to the Company for an additional fee. The Manager has appointed Link Alternative Fund Administrators Limited to provide these services to the Company on its behalf. The Company is responsible for paying the fee charged by Link Alternative Fund Administrators Limited to the Manager in relation to the performance of these services.

Annual running costs are capped at 3.5 per cent of the net assets of the Company (excluding any performance fee payable to the Manager and irrecoverable VAT), any excess being refunded by the Manager by way of an adjustment to its management fee. The running cost as at 30 September 2019 was 2.7 per cent.

The management agreement may be terminated at any date by either party giving 12 months' notice of termination and, if terminated, the Manager is only entitled to the management fees paid to it and any interest due on unpaid fees.

Performance fees

A performance fee is payable to the Manager when the total return on net proceeds of the ordinary shares exceeds 8 per cent per annum (simple). To the extent that the total return exceeds the threshold over the relevant period then a performance fee of 10 per cent of the excess will be paid to the Manager. The amount of any performance fee which is paid in an accounting period is capped at 5 per cent of net assets.

No performance fee is payable for the year to 30 September 2019 (2018: £nil).

Management retention

The Board is keen to ensure that the Manager continues to have one of the best investment teams in the VCT and private equity sector. A VCT incentive scheme was introduced in November 2004 under which members of the Manager's investment team invest their own money into a proportion of the ordinary shares of each eligible unquoted investment made by the Baronsmead VCTs. The Board regularly monitors the VCT incentive scheme arrangements but considers the scheme to be essential in order to attract, retain and incentivise the best talent. The scheme is in line with current market practice in the private equity industry and the Board believes that it aligns the interests of the Manager with those of the Baronsmead VCTs.

Executives have to invest their own capital in every eligible unquoted transaction and cannot decide selectively which investments to participate in. In addition, the VCT incentive scheme only delivers a return after each VCT has realised a priority return built into the structure. The shares held by the members of the VCT incentive scheme in any portfolio company can only be sold at the same time as the investment held by the Baronsmead VCTs is sold. Any prior ranking financial instruments, such as loan stock, held by the Baronsmead VCTs have to be repaid in full together with the agreed priority annual return before any gain accrues to the ordinary shares. This ensures that the Baronsmead VCTs achieve a good priority return before profits accrue to the VCT incentive scheme.

Prior to January 2017, executives participating in the VCT incentive scheme subscribed jointly for a proportion (12 per cent) of the ordinary shares (but not the prior ranking financial instruments) available to the Baronsmead VCTs in each eligible unquoted investment. The level of participation was increased from 5 per cent in 2007 when the Manager's performance fee was reduced from 20 per cent to its current level of 10 per cent. With effect from January 2017, an additional limb was added to the VCT incentive scheme to accommodate the increasing number of "permanent equity" investments being made by the Baronsmead VCTs. "Permanent equity" investments are those in which the Baronsmead VCTs hold a relatively lower proportion of prior ranking instruments (if any at all) and a higher proportion of permanent equity or ordinary shares. This means that there are fewer prior ranking instruments yielding a priority return for the Baronsmead VCTs before any gain accrues to the ordinary shares, hence this additional limb to create a hurdle described below. The cut off to define a "permanent equity" investment is one where permanent equity is greater than 25 per cent of the total or where permanent equity is greater than £250,000.

Under the terms of the amended VCT incentive scheme, in circumstances where the Baronsmead VCTs hold a sufficient number of prior ranking financial instruments (a "Traditional Structure"), the terms are identical to those set out above. However, in circumstances where the Baronsmead VCTs make a "permanent equity" investment, the executives participating in the incentive scheme are required to co-invest pari passu alongside the Baronsmead VCTs for a proportion (currently 0.75 per cent) of all instruments available to the Baronsmead VCTs and they also receive an option over a further proportion (currently 12 per cent) of the ordinary shares available to the

Baronsmead VCTs. The ordinary shares can only be sold and the option can only be exercised by the scheme participants when the investment held by the Baronsmead VCTs is sold. The option exercise price has a built in hurdle rate to ensure that the options are only "in the money" if the Baronsmead VCTs achieve a good return (equivalent to the priority return they would have to achieve prior to any value accruing to the ordinary shares in a Traditional Structure).

Since the formation of the scheme in 2004, 82 executives have invested a total of £1,033,000 in 67 companies. At 30 September 2019, 42 of these investments have been realised generating proceeds of £338,000,000 for the Baronsmead VCTs and £18,000,000 for the VCT incentive scheme. For Baronsmead Second Venture Trust the average money multiple on these 42 realisations was 1.8 times cost. Had the VCT incentive shares been held instead by the Baronsmead VCTs, the extra return to shareholders would have been the equivalent of 4.1p a share over 15 years (based on the current number of shares in issue). The Board considers this cost to retain quality people to be in the best interests of shareholders.

Advisory and Directors' fees

During October and November 2018, Livingbridge VC LLP received £Nil (2018: £16,000) advisory fees, £62,000 (2018: £356,000) directors' fees for services provided to companies in the investment portfolio and incurred abort costs of £50,000 (2018: £42,000) with respect to investments attributable to Baronsmead Second Venture Trust plc.

For the remainder of the year, Gresham House Asset Management Ltd received £121,000 (2018: £Nil) advisory fees, £232,000 (2018: £Nil) directors' fees for services provided to companies in the investment portfolio and incurred abort costs of £26,000 (2018: £Nil) with respect to investments attributable to Baronsmead Second Venture Trust plc.

Alternative Investment Fund Manager's Directive ("AIFMD")

The AIFMD regulates the management of alternative investment funds, including VCTs. On 22 July 2014 the Company was registered as a Small UK registered Alternative Investment Fund Manager under the AIFMD.

Viability Statement

In accordance with principle 21 of the Association of Investment Companies Code of Corporate Governance ("AIC Code"), the Directors have assessed the prospects of the Company over the three year period to 30 September 2022. This

Baronsmead Second Venture Trust plc

Audited Annual Report & Financial Statements for the year ended 30 September 2019

period is used by the Board during the strategic planning process and is considered reasonable for a business of our nature and size. The three year period is considered the most appropriate given the forecasts that we request from the Manager and the estimated time line for finding, assessing and completing investments.

In making this statement the Board carried out a robust assessment of the principal risks facing the Company, including those that might threaten its business model, future performance, solvency, or liquidity. The Directors have considered the ability of the Company to comply on an ongoing basis with the conditions for maintaining VCT approval status.

The Board also considered the ability of the Company to raise finance and deploy capital. Their assessment took account of the availability and likely effectiveness of the mitigating actions that could be taken to avoid or reduce the impact of the underlying risks, and the large listed portfolio that could be liquidated if necessary.

This review has considered the principal risks as outlined on pages 16 and 17. The Board concentrated its efforts on the major factors which affect the economic, regulatory and political environment. The Board also paid particular attention to the importance of its close working relationship with the Manager, Gresham House.

The Directors have also considered the Company's income and expenditure projections and find these to be realistic and sensible.

Based on the Company's processes for monitoring costs, share price discount, the Manager's compliance with the investment objective, policies and business model, asset allocation and the portfolio risk profile, the Directors have concluded that there is a reasonable expectation that the Company will be able to continue in operation and meet its liabilities as they fall due over the three year period to 30 September 2022.

Returns to Investors

Dividend policy

The Board will decide the annual dividends each year and the level of the dividends will depend on investment performance, the level of realised returns and available liquidity. The dividend policy guidelines below are not binding and the Board retains the ability to pay higher or lower dividends relevant to prevailing circumstances. However, the Board confirms the following two guidelines that shape its dividend policy:

- The Board will, wherever possible, seek to pay two dividends to Shareholders in each calendar year, typically an interim in September and a final dividend following the AGM in February/March; and
- The Board will use, as a guide, when setting the dividends for a financial year, a sum representing 7 per cent of the opening NAV of that financial year.

Shareholder choice

The Board wishes to provide shareholders with a number of choices that enable them to utilise their investment in Baronsmead Second Venture Trust in ways that best suit their personal investment and tax planning and in a way that treats all shareholders equally.

- Fund raising | From time to time the Company seeks to raise additional funds by issuing new shares at a premium to the latest published net asset value to account for costs. The Company currently has an Offer open to raise up to £20 million.
- Dividend Reinvestment Plan | The Company offers a Dividend Reinvestment Plan which enables shareholders to purchase additional shares through the market in lieu of cash dividends. Approximately 2,235,000 shares were bought in this way during the year to 30 September 2019.
- Buy back of shares | From time to time the Company buys its own shares through the market in accordance with its share price discount policy. Subject to certain conditions, the Company seeks to maintain a mid-share price discount of approximately 5 per cent to net asset value where possible. However, shareholders should note this discount may widen during the periods of market volatility.
- Secondary market | The Company's shares are listed on the London Stock Exchange and can be bought using a stockbroker or authorised share dealing service in the same way as shares of any other listed company.
 Approximately 229,000 shares were bought by investors in the Company's existing shares in the year to 30 September 2019.

On behalf of the Board **John Davies** Chairman

22 November 2019

Report of the Directors

The Chairman's Statement on pages 4 to 6, the Corporate Governance Statement on pages 25 to 32 and the Strategic Report on pages 2 to 21 forms part of the Report of the Directors.

Board of Directors



John Davies	Chairman
Appointed:	30 November 2016
Past experience	John served as a director of Baronsmead VCT 5 from February 2006 until the Merger on 30 November 2016. Previously, he was a Director of BlackRock Smaller Companies Trust plc until his retirement in July 2011. He was Managing Director of 3i Asset Management Ltd between 1985 and 2002, responsible for the management of three investment trusts and the group's quoted portfolio.
Other appointments	John is currently a director of Gardens Pensions Trustees Ltd, a corporate trustee of the 3i Group Pension Scheme and is a member of the investment committee of the scheme.
Beneficial Shareholding	182,557 Ordinary Shares



Anthony Townsend	Non-Executive Director
Appointed:	4 August 2009
Past experience	Anthony has over 40 years' experience in financial services. He was previously a director of Rea Brothers Group plc, a non-executive director of Worldwide Healthcare Trust plc and was chairman of the Association of Investment Companies. Anthony was also the previous Chairman of Baronsmead Second Venture Trust before the change of manager in 2018.
Other appointments	He is chairman of Gresham House plc, BMO Global Smaller Companies plc (formally F&C Global Smaller Companies plc), and Finsbury Growth & Income Trust plc and a non-executive director of Hansa Capital Ltd
Beneficial Shareholdin	g 221,381 Ordinary Shares



Malcolm Groat	Audit and Risk Committee Chair
Appointed:	11 March 2016
Past experience	Malcolm served as a director of Baronsmead VCT 4 plc from April 2014 until the Merger on 11 March 2016. During his career, Malcolm has worked as finance director for global businesses in engineering, construction and financial services. He is a fellow of the Institute of Directors, the Institute of Chartered Accountants in England and Wales and the Royal Society for the Encouragement of Arts, Manufactures and Commerce.
Other appointments	Malcolm currently holds directorships at established companies including Corps Security, Maritime House Limited, Tekcapital plc and Zoim Credit Systems plc, and at young ventures including daVictus plc, TomCo Energy plc and Golden Saint Technologies plc.
Beneficial Shareholding	147,312 Ordinary Shares



lan Orrock	Senior Independent Director	
Appointed:	21 October 2010	
Past experience	lan has wide business experience having founded, developed and sold a number of businesses particularly focusing on the international media, technology and telecoms sectors ("TMT") and has worked at board level in quoted global organisations. He was also a non-executive director of Henderson Private Equity Investment Trust plc.	
Other appointments	lan is currently a director of a number of TMT businesses including Nexus Midco Ltd, Kinghorn Management Limited, Orrock Holdings Limited, lotic-Labs Ltd and Silchester Limited.	
Beneficial Shareholding 205,348 Ordinary Shares		



Sarah Fromson	Non-Executive Director	
Appointed:	1 October 2019	
Past experience	Sarah has recently retired from her executive role as Head of Risk at Wellcome Trust. Sarah was previously at RBS Asset Management (formerly Coutts) where she held a number of senior positions, including Chief Investment Risk Officer, Co-Head of Investments and Head of the Long-Only Investment team.	
Other appointments	Sarah is Chair of JPMorgan Global Emerging Markets Income Trust plc, as well as being a non-executive board member of Boston-based Arrowstreet Capital Partners. Sarah is also a Pension Trustee Director of Genome Research Pensions Trustee Limited and Wellcome Trust Pensions Trustee Limited.	
Beneficial Shareholding 19,011 Ordinary Shares		

Audited Annual Report & Financial Statements for the year ended 30 September 2019

The Directors of Baronsmead Second Venture Trust plc (Reg: 04115341) present their Nineteenth Report and Audited Financial Statements of the Company for the year to 30 September 2019.

Shares and Shareholders

Share capital

During the year, the Company bought back a total of 5,064,941 ordinary shares to be held in Treasury, representing 2.04 per cent of the issued share capital as at 30 September 2019, with an aggregate nominal value of £506,494.10. The total amount paid for these shares was £3,985,433.29. The Company's remaining authority to buy back shares from the AGM held in 2019 is 26,738,756. During the year, there were 970,000 ordinary shares sold from Treasury.

Since the year end, on the 10 October 2019, the Company bought back 523,908 Ordinary Shares at a price of 74.0 pence to be held in Treasury. On 21 November 2019 the Company allotted 11,596,119 new ordinary shares pursuant to the offer for subscription set out in the prospectus published on 4 October 2019. These new shares were allotted at a price of 78.90 pence per share, representing 4.4 per cent of the issued share capital following the allotment with an aggregate nominal value of 1,159,611.9, raising a further £9,149,933 of new funds (before expenses).

As at the date of this report the Company's issued share capital was as follows:

Share	Total	% of Shares in issue	Nominal Value
In issue	259,616,447	100	£25,961,644.7
Held in Treasury	20,917,063	8.06	£2,091,706.3
In circulation	238,699,384	91.94	£23,869,938.4

The maximum number of shares held in Treasury during the year was 20,713,155. Shares will not be sold out of Treasury at a discount wider than the discount at which the shares were initially bought back by the Company.

Shareholders

Each 10p ordinary share entitles the holder to attend and vote at general meetings of the Company, to participate in the profits of the Company, to receive a copy of the Annual Report & Financial Statements and to a final distribution upon the winding up of the Company.

There are no restrictions on voting rights, no securities carry special rights and the Company is not aware of any agreement

between holders of securities that result in restrictions on the transfer of securities or on voting rights. There are no agreements to which the Company is party that may affect its control following a takeover bid.

In addition to the powers provided to the Directors under UK company law and the Company's Articles of Association, at each AGM the shareholders are asked to authorise certain powers in relation to the issuing and purchasing of the Company's own shares. Details of the powers granted at the AGM held in 2019, all of which remain valid, can be found in the previous Notice of AGM.

The Board is not, and has not been throughout the year, aware of any beneficial interests exceeding 3 per cent of the total voting rights.

Dividends

The Company has paid or declared the following dividends for the year to 30 September 2019:

Dividends	£′000
Interim dividend of 3.0p per ordinary share paid on 27 September 2019	6,819
Final dividend of 3.5p per ordinary share to be paid on 6 March 2020	7,967*
Total dividends paid for the year	14,786

^{*} Calculated on shares in circulation as at 30 September 2019.

Subject to shareholder approval at the AGM, a final dividend of 3.5p per share will be paid to shareholders on the register at 7 February 2020.

Annual General Meeting

The notice of the AGM of the Company to be held at 11.00am on 27 February 2020 at Saddlers' Hall, 40 Gutter Lane, London EC2V 6BR will be sent to shareholders and will be available on the Company's website.

Directors

Appointments

The rules concerning the appointment and replacement of Directors are contained in the Company's Articles of Association and the Companies Act 2006. Further details in relation to the appointed Directors and the governance arrangements of the Board can be found on page 22 and in the Corporate Governance Statement.

Report of the Directors

Directors are entitled to a payment in lieu of three months notice by the Company for loss of office in the event of a takeover bid.

Directors' Indemnity

Directors' and Officers' liability insurance cover is in place in respect of the Directors. The Company's Articles of Association provide, subject to the provisions of UK legislation, an indemnity for Directors in respect of costs which they may incur relating to the defence of any proceedings brought against them arising out of their positions as Directors, in which they are acquitted or judgement is given in their favour by the Court.

Save for such indemnity provisions in the Company's Articles of Association and in the Directors' letters of appointment, there are no qualifying third party indemnity provisions in force.

Conflicts of Interest

The Directors have declared any conflicts or potential conflicts of interest to the Board of Directors which has the authority to approve such situations. The Company Secretary maintains the Register of Directors' Conflicts of Interests which is reviewed quarterly by the Board. Directors advise the Company Secretary and the Board as soon as they become aware of any conflicts of interest. Directors who have conflicts of interest do not take part in discussions which relate to any of their conflicts.

Financial Instruments

The Company's financial instruments comprise equity and fixed interest investments, cash balances and liquid resources including debtors and creditors that arise directly from its operations such as sales and purchases awaiting settlement and accrued income. The financial risk management objectives and policies arising from its financial instruments and the exposure of the Company to risk are disclosed in note 3.3 of the accounts.

Responsibility for accounts

The Directors who held office at the date of approval of this Directors' Report confirm that, so far as they are each aware, there is no relevant audit information of which the Company's Auditor is unaware and each Director has taken all the steps

that they ought to have taken as a Director to make themselves aware of any relevant audit information and to establish that the Company's Auditor is aware of that information.

Going Concern

After making enquiries, and bearing in mind the nature of the Company's business and assets, the Directors consider that the Company has adequate resources to continue in operational existence for the foreseeable future. The going concern assumption assumes that the Company will maintain its VCT status with HMRC. In arriving at this conclusion the Directors have also considered the liquidity of the Company and its ability to meet obligations as they fall due for a period of at least 12 months from the date that these financial statements were approved. As at 30 September 2019, the Company held cash balances and investments in readily realisable securities with a value of £28.5 million. Cash flow projections have been reviewed and show that the Company has sufficient funds to meet both its contracted expenditure and its discretionary cash outflows in the form of the share buyback programme and dividend policy. The Company has no external loan finance in place and therefore is not exposed to any gearing or covenants.

The Directors have chosen to include their report on global greenhouse emissions in the Strategic Report under the section on environmental, human rights, employee, social and community issues.

Listing Rule Disclosure

The Company confirms that there are no items which require disclosure under the listing rule 9.4R in respect of the year ended 30 September 2019.

By Order of the Board

Gresham House Asset Management Ltd

Secretary 5 New Street Square, London EC4A 3TW

22 November 2019

Corporate Governance

Baronsmead Second Venture Trust plc

Audited Annual Report & Financial Statements for the year ended 30 September 2019

This Corporate Governance statement forms part of the Report of the Directors

The Board has considered the principles and recommendations of the AIC Code by reference to the AIC Corporate Governance Guide for Investment Companies ("AIC Guide"). The AIC Code, as explained by the AIC Guide, addresses all the principles set out in the UK Corporate Governance Code, as well as setting out additional principles and recommendations on issues that are of specific relevance to the Company.

The Board considers that reporting against the principles and recommendations of the AIC Code, and by reference to the AIC Guide (which incorporates the UK Corporate Governance Code), will provide better information to shareholders.

The Company has complied with the recommendations of the AIC Code and the relevant provisions of the UK Corporate Governance Code, except as set out below.

The UK Corporate Governance Code includes provisions relating to:

- the role of the chief executive
- executive directors' remuneration
- the need for an internal audit function

For the reasons set out in the AIC Guide, and as explained in the UK Corporate Governance Code, the Board considers these provisions are not relevant to the position of Baronsmead Second Venture Trust plc, being an externally managed investment company. In particular, all of the Company's day-to-day management and administrative functions are outsourced to third parties. As a result, the Company has no executive directors, employees or internal operations. The Company has therefore not reported further in respect of these provisions.

Following the publication of the 2019 edition of the AIC code, the Board has undertaken a full review of the Company's governance, which applies to the Company's financial year commencing 1 October 2019 and will report in due course.

The tables on pages 25 to 29 provide an explanation of how the Company has complied with the AIC Code during the year and provide explanations where the Company has not complied.

AIC Code	Principle	Evidence of compliance and/or explanation of departure from the Code
1	The Chairman should be independent.	As outlined in the Nomination Committee Report on page 31, the Company's independent directors (excluding the Chairman) undertook an evaluation of the Chairman as part of the Annual Board Evaluation and agreed that they do not consider that Mr Davies has any conflict of interest that compromises his independence.
2	A majority of the Board should be independent of the manager.	The Board currently comprises of five directors, all of whom are non-executive and, with the exception of Mr Townsend, are independent of the Investment Manager. Due to Mr Townsend's chairmanship of Gresham House plc, the Board have deemed him as non-independent due to his link with the investment manager. Having considered the performance and independence of each Director, the Board has determined that, save for Mr Townsend, each Director is independent in character and judgement and that there are no relationships or circumstances which are likely to affect their judgement or impair their independence. The majority of the Board remains independent of the Investment Manager.
		As explained in the disclosure relating to AIC Code Provision 4, the Board does not believe that length of service has a bearing on independence and the nature of the Company's business is such that an individual director's experience and continuity of board membership can significantly enhance the effectiveness of the board as a whole.

Corporate Governance

AIC Code	Principle	Evidence of compliance and/or explanation of departure from the Code				
3	Directors should be submitted for re-election at regular intervals. Nomination for re-election should not be assumed but be based on disclosed procedures and continued satisfactory	The Board has agreed that each Director will retire and, if appropriate, seek re-election annually, in line with best practice. Director performance is assessed during the annual Board evaluation process, as described on page 31, prior to nomination for re-election.				
4	performance. The Board should have a policy on tenure, which is disclosed in the annual report.	The Board has approved a tenure policy which encompasses the whole Board to ensure that the Board continues to have the right balance of skills and experience. In addition, the Nomination Committee regularly considers the composition of the Board and the succession plans for each Director. This ensures that its membership includes longer serving directors who provide a balance of knowledge and experience that is not present in the absence of executive directors.				
5	There should be full disclosure of information about the board.	The Board is profiled on page 22 and biographies are available on the Company's website. Details of the Board's committees are set out from page 29. The recommendation of the AIC Code under Principle 5 states that the Chairman may be a member of, but not chair, the Remuneration Committee. Having taken account of the size of the Board and the remit of the Management Engagement and Remuneration Committee, which extends only to consideration of non-executive remuneration, the Board believes that John Davies remains the most suitable Director to Chair the Committee. The Remuneration of the Chairman is considered by the Management Engagement and Remuneration Committee without him present.				
6	The Board should aim to have a balance of skills, experience, length of service and knowledge of the Company.	The profiles of each of the Directors are set out on page 22 and highlights their range of skills, experience, length of service and knowledge. The Board believes that diversity of experience and approach, including gender diversity, amongst board members is of great importance and the Board and its Nomination Committee give careful consideration to issues of board balance and diversity when considering the composition of the Board and making new appointments. As reported in the Nomination Committee report on page 31, Sarah Fromson was appointed to the Board on 1 October 2019.				
7	The Board should undertake a formal and rigorous annual evaluation of its own performance and that of its committees and individual directors.	During the year, the performance of the Board, Committees and individual Directors was evaluated through an assessment process by way of interviews. The results of the Board Evaluation were considered by the Nomination Committee which ultimately concluded that the Directors, the Board and its committee remained effective. The Directors will meet collectively to consider the output from the individual meetings. The performance of the Chairman is evaluated by the other Directors led by Ian Orrock, the Senior Independent Director.				
8	Director remuneration should reflect their duties, responsibilities and the value of their time spent.	The Board's Management Engagement and Remuneration Committee considers at least annually the level of the Board's fees, in accordance with the Remuneration Policy approved by shareholders at the AGM held in 2017 and will be presented to Shareholders for re-approval at the 2020 AGM. Further details on the Directors' remuneration is contained in the Directors' Remuneration Report on pages 33 to 36.				
9	The independent directors should take the lead in the appointment of new directors and the process should be disclosed in the annual report.	The Nomination Committee, which is comprised entirely of independent directors, (with the exception of Anthony Townsend) is responsible for overseeing the recruitment of new directors. Potential candidates are identified through either the appointment of a recruitment consultant or the Board's/Manager's knowledge of available individuals.				

Audited Annual Report & Financial Statements for the year ended 30 September 2019

AIC Code	Principle	Evidence of compliance and/or explanation of departure from the Code			
10	Directors should be offered relevant training and induction.	New Directors are provided with an induction pack containing key information and governance documents relating to the Company when they are appointed. In addition, they are offered a tailored induction programme with the Manager which covers the investment portfolio and the Manager's approach to investment. Directors receive detailed updates on market and regulatory developments and are provided periodically with training to enhance and refresh their knowledge.			
11	The Chairman (and the board) should be brought into the process of structuring a new launch at an early stage.	Principle 11 applies to the launch of new investment companies and is therefore not applicable to the Company.			
12	Boards and managers should operate in a supportive, co-operative and open environment.	Formal Board meetings provide important forums for the Directors and key members of the Manager's team to interact and for Directors to receive reports and provide challenge to the Manager but interaction between the Board and the Manager is not restricted to these meetings. Between meetings, the Manager continuously updates the Board on developments and responds to queries and requests by Directors as they arise. Informal meetings take place regularly between the Directors and the Manager and senior members of the Manager's team are also invited to the Board's annual strategy meeting.			
13	The primary focus at regular board meetings should be a review of investment performance and associated matters, such as gearing, asset allocation, marketing/investor relations, peer group information and industry issues.	At each quarterly meeting, the Board receives a report on the performance of the Company, its investments and the VCT sector (including competitors). The report also outlines compliance with the VCT compliance tests and includes forecasts for future periods, highlighting investment opportunities, operational matters and regulatory developments that will/may impact upon the Manager's management of the investment portfolio. The Board has agreed with the Manager specific KPIs that enable both parties to monitor compliance with the agreed Investment Policy and Risk Management framework. Directors regularly seek additional information from the Manager to supplement these reports and formally review the performance measures and KPIs at their annual strategy meeting.			
14	Boards should give sufficient attention to overall strategy.	The Board monitors performance against its agreed strategy on an ongoing basis and reviews its overall strategy, including the viability of the Company in its current form, at its annual strategy meeting.			
15	The Board should regularly review both the performance of, and contractual arrangements with, the manager (or executives of	The Management Engagement and Remuneration Committee reviews the overall performance of the Manager annually and considers both the appropriateness of the Manager's appointment and the contractual arrangements (including the structure and level of remuneration) with the Manager.			
	a self-managed fund).	The Board believe that the Manager's track record in the VCT sector remains strong and that its ability to continue to achieve strong results by adapting to an ever changing regulatory environment has been particularly impressive. In November 2018, the Investment Manager changed to Gresham House. The Board continued to review the performance of The Manager throughout the year. Due to the previous management team transfering to Gresham House and the continued good performance, the Board has concluded that the appointment of Gresham House remains in the best interests of shareholders as a whole.			

Corporate Governance

AIC Code	Principle	Evidence of compliance and/or explanation of departure from the Code				
16	The board should agree policies with the manager covering key operational issues.	Certain matters, including strategy, investment and dividend policies, gearing, and corporate governance procedures, are reserved for the approval of the Board. Under the terms of management agreement, the Board has delegated the management of the investment portfolio to the Manager. The management agreement sets out the matters over which the Manager has authority and the limits above which Board approval must be sought.				
		The Manager also provides or procures the provision of company secretarial, accounting, administrative and custodian services to the Company.				
		In the absence of explicit instructions from the Board, the Manager is empowered to exercise discretion in the use of the Company's voting rights. All shareholdings are voted, where practicable, in accordance with the Manager's own corporate governance policy, which is to seek to maximise shareholder value by constructive use of votes at company meetings and by endeavouring to use its influence as an investor with a principal approach to corporate governance.				
		The Board has considered the adequacy of arrangements by which staff of the Manager or Secretary of the Company may, in confidence, raise concerns within their respective organisations about possible improprieties in matters of financial reporting or other matters. It has concluded that adequate arrangements are in place for the proportionate and independent investigation of such matters and, where necessary, for appropriate follow-up action to be taken within their organisation.				
17	Boards should monitor the level of the share price discount or premium (if any) and, if desirable, take action to reduce it.	The Company has stated its aim to seek a mid-share price discount to NAV of no more than 5 per cent, but keeps the share price discount policy under continuous review. The performance of the Company's share price and the discount to NAV is monitored continuously and shares will be bought back depending on market conditions at the time and only where the Directors believe it to be in the best interests of all shareholders.				
18	The Board should monitor and evaluate other service providers.	The Board has established a framework for monitoring and evaluating the performance of its third party services providers and, on the Company's behalf, the Manager monitors the performance and systems and controls employed by the service providers. The Audit Committee receives service provider control reports from the Manager and the Board considers if a provider should be replaced.				
19	The Board should regularly monitor the shareholder profile of the company and put in place a	As a VCT, the Company's share register is made up almost entirely of retail shareholders and the Board, through the Manager, remains in constant engagement with wealth managers and brokers to inform their understanding of its investor base.				
	system for canvassing shareholder views for communicating the board's view to shareholders	The Company's Annual Report & Financial Statements provides the Board with an opportunity to report on the performance and outlook for the Company and to update shareholders on developments. At the AGM, shareholders have an opportunity to receive more detailed presentations from the Manager on specific investments and it also provides a forum to speak directly to the Directors and members of the Manager's team. The Directors welcome the views of shareholders and are happy to correspond directly with shareholders or make themselves available to meet shareholders. Shareholders seeking to communicate with the Board should contact the Manager in the first instance (see page 72 for contact details).				
		The 2019 AGM was held on 28 February 2019. The Company provided 21 days' notice, in accordance with the Companies Act 2006 and 20 working days' notice, as required under the AIC Code.				

AIC Code	Principle	Evidence of compliance and/or explanation of departure from the Code
20	The board should normally take responsibility for, and have direct involvement in, the content of communications regarding major corporate issues even if the manager is asked to act as spokesman.	The Board takes responsibility for approving the content and timing of communications regarding major corporate issues. Communications usually take the form of stock exchange announcements, press releases and direct correspondence with shareholders and the Board seeks the advice and guidance of the Manager when drafting such communications.
21	The board should ensure that shareholders are provided with sufficient information for them to understand the risk/reward balance to which they are exposed by holding the shares.	The Company's Annual Report is drafted to provide shareholders with sufficient information to understand the nature of their investment in the Company. The format and content of the annual report is updated each year in response to changes in best practice and to improve the quality of the information available to shareholders. Details of the Company's full portfolio as at 30 September 2019 can be found on pages 66 and 67. Under the AIC Code, the Company must provide an explanation regarding the prospects of the Company over a period of more than 12 months. The Company's viability statement can be found on pages 20 and 21.

The Board's Committees

The Board has delegated certain responsibilities to its Audit & Risk, Management Engagement & Remuneration and Nomination Committees. Given the size and nature of the Board it is felt appropriate that all Directors are members of the Committees. The Board has established formal terms of reference for each of the Committees which are available from the Company Secretary upon request. An outline of the remit of each of the Committees and their activities during the year are set out in the below table:

Audit & Risk Committee

Chairman: Malcolm Groat

Key responsibilities:

- 1. reviewing the content and integrity of the Annual Report and Half-Yearly Accounts;
- 2. reviewing the Company's internal control and risk management systems;
- 3. reviewing the remuneration and terms of appointment of the external auditor;
- 4. ensuring auditor objectivity and independence is safeguarded in the provision of non-audit services; and
- 5. providing a forum through which the auditor may report to the Board.

Throughout the financial year, the Committee received informative updates from the Manager to ensure compliance with General Data Protection Regulation ("GDPR"). As part of its oversight, the Manager reviewed the cyber security procedures and controls of its service providers to mitigate cyber risk. We will continue to receive updates and to work with the Manager to satisfy ourselves that procedures in place are robust and enable continuous compliance with GDPR.

During the year and as part of the audit strategy presentation by KPMG, the Committee discussed the valuation approach in respect of unlisted investments and the degree of judgement that was adopted as part of this process. KPMG provided a clear description of the work they undertook as part of the audit process to review these valuations.

The Committee reviewed the Annual Financial Statements and the significant area of focus was the valuation of unquoted investments. The Manager confirmed that the investment valuations had been performed consistently with prior years and in accordance with published industry guidelines, taking account of the latest available information about investee companies and

Corporate Governance

current market data. The Directors had met quarterly to assess the estimates and judgements made by the Manager in the valuations for their appropriateness.

Given the quantum of quoted investments, making up a significant portion of the Company's total assets, the Directors assessed the Manager's approach to valuation. The Manager and external auditor confirmed that such investments comprise liquid, quoted investments, the valuation of which is obtained from externally quoted prices.

The Committee oversees the operation of the Company's risk management and internal control systems. Procedures have been designed to identify and manage, rather than eliminate, risk. These procedures involve the maintenance of a risk register which records the risks to which the Company is exposed, including, among others, market, investment, operational and regulatory risks, and the controls employed to mitigate these risks. The residual risks are rated taking into account the impact of the mitigating factors. We identify changes and update the register as required and review this register at each Committee meeting. Where necessary, we also ensure that corrective action is taken.

During the year, we reviewed and agreed changes to the Risk Mapping Report and Risk Register. We carried out a formal review of the effectiveness of the risk management and internal control systems during the year and concluded that this remained appropriate.

The Committee receives a Service Provider Control Report from the Manager that provides an overview of the main risks identified by our third-party service providers and the mitigating actions put in place for these. In addition, the Committee approved the introduction of internal monitoring programmes for all procedures and controls; including investment, finance and operations. We believe this process provides additional rigour to the Committee's oversight and review of internal control and risk management processes.

The Committee also reviewed the need for an internal audit function. We considered the risk profile of the Company, the internal controls in place to mitigate these risks and the processes in place to provide confirmation that these controls were appropriate and effective. We concluded that the systems and procedures employed by the Manager provide sufficient assurance that a sound system of internal control, which safeguards shareholders' investment and the Company's assets, is maintained. We therefore believe that an internal audit function, specific to the Company, is not currently required.

In November 2016 the Company conducted a full audit tender process, following which KPMG were reappointed. The Company expects to repeat a tender process in 2024 in respect of the audit for the year ended 30 September 2025, in line with the latest Corporate Governance provisions and EU requirements. In accordance with the professional guidelines the senior statutory auditor is rotated after at most five years, and the current statutory auditor started working with the Company in 2016.

Following the implementation of the EU Audit Directive and in accordance with the FRC's Guidance on Audit Committees, the Committee previously approved a non-audit services policy to ensure that the auditor's independence and objectivity was not impaired. The policy outlines those services that the external auditor is prohibited from providing as well as those that require pre-approval from the Committee. During the year, the Committee approved KPMG's review of the Half Yearly Report and Accounts as a permissible non-audit service.

The Committee carefully considered the independence of KPMG and were satisfied that there was a clear division between audit and non-audit services and the implementation of this policy will ensure that this division is maintained going forward. The only non-audit service provided by KPMG is the review of the Half Yearly Report and Accounts. Being the only non-audit service provided by the Auditor, the Committee continues to believe that the value of this service does not represent a threat to independence.

Following a review of the effectiveness of the audit, the Committee was satisfied that KPMG had continued to carry out its duties in a diligent and professional manner, maintained a good knowledge of the VCT market and continued to provide a high level of service. A resolution to re-appoint KPMG as the Company's Auditor will be put to shareholders at the forthcoming AGM.

Audited Annual Report & Financial Statements for the year ended 30 September 2019

Looking ahead to the work that will be undertaken by the Committee in the next financial year, we will continue to work with our advisors to continue to understand the current impact of the legislative changes to ensure full compliance and that our policies in place provide the necessary comfort.

Management Engagement & Remuneration Committee

Chairman: John Davies

A summary of this Committee's key responsibilities and activities carried out during the year can be found in the Remuneration Report on page 33.

Nomination Committee

Chairman: John Davies

Key responsibilities:

- 1. Considering the appointments of additional Directors as and when considered appropriate;
- 2. Considering the resolutions relating to the re-election of directors; and
- 3. Considering the ongoing requirements of the Company and the need to have a balance of skills, experience, knowledge and diversity within the Board.

During the year the Nomination Committee reviewed the composition of the Board and Committee, including the chairmanship of each Committee. Anthony Townsend stepped down as Chairman of the Company in November 2018, following the change in management arrangements and remained as a Non-Executive Director. It was agreed that John Davies be appointed as Chairman of the Company with effect from 30 November 2018.

There was one Board appointment during the year. Sarah Fromson was appointed to the Board as a Non-Executive Director with effect from 1 October 2019. As part of the recruitment process, a job description was prepared, which considered the existing balance of skills and experience of the Board and gaps identified by the Board Evaluation. An external recruitment agency, Nurole, who do not have any connection with the Company, were engaged to assist in identifying potential candidates and were given a role profile outlining the skills, attributes and experience that the Board was looking for in a successful candidate. A range of candidates from various backgrounds and industries were considered and a short list was compiled. Those on the shortlist were then formally interviewed by the Nomination Committee. Following this process, the Committee concluded that Sarah Fromson was the best candidate for the role, with her wide experience of the investment management industry. On the recommendation of the Nomination Committee, the Board agreed the appointment.

During the year, in order to review the Board's performance, an evaluation was carried out by way of an interview with the Chairman. The Chairman's effectiveness was also assessed by the other Board members and views fed back to the Senior Independent Director. Following the evaluation, we remain satisfied with the performance of the Board, its Committees and that of individual Directors and Chairman.

The Committee annually reviews its size and structure of the Board and will continue to review succession planning and recruitment. When considering future appointments of Directors, the Nomination Committee, will look at the balance of skills, knowledge and experience, including gender diversity of the Board and will also take into account recommendations from the external board evaluations. The Committee will also consider the use of external consultants, as appropriate, when shortlisting candidates.

In accordance with the Articles of Association and best practice, all directors will be submitted for re-election on an annual basis.

Corporate Governance

The below table sets out the Directors' attendance at Board and Committee meetings held during the year ended 30 September 2019. In addition, the Board established sub-committees to approve financial statements and the payment of dividends. Other ad-hoc meetings were held as required. The Directors also attended quarterly meetings to consider in detail the valuations of the unquoted investments in the portfolio.

	Board of Directors (4 meetings held)		Audit Committee (2 meetings held)		Management Engagement and Remuneration Committee (1 meeting held)		Nomination Committee (1 meeting held)	
	Eligible	Attended	Eligible	Attended	Eligible	Attended	Eligible	Attended
John Davies	4	4	2	2	1	1	2	2
Anthony Townsend	4	4	2	2	1	1	2	2
lan Orrock	4	4	2	2	1	1	2	2
Malcolm Groat	4	4	2	2	1	1	2	2

Sarah Fromson was appointed as a Director on the 1 October 2019 and was not eligible to attend the meetings above.

Directors' Remuneration Report

Baronsmead Second Venture Trust plc

Audited Annual Report & Financial Statements for the year ended 30 September 2019

Directors' Remuneration Report

The Board has prepared this report in accordance with the requirements of the Large and Medium Sized Companies and Groups (Accounts and Reports) (Amendment) Regulations 2013.

The law requires the Company's auditor, KPMG, to audit certain of the disclosures provided. Where disclosures have been audited, they are indicated as such. The auditor's opinion is included in the 'Independent Auditor's Report' on pages 38 to 44.

An Ordinary resolution for the approval of this report will be put to the members at the forthcoming AGM.

Annual Statement from the Chairman of the Management Engagement and Remuneration Committee

The Management Engagement and Remuneration Committee is chaired by Mr Davies and comprises all the Directors of the Company. The Company has no executive Directors. With the exception of Mr Townsend, the remaining Non-Executive Directors are considered to be independent. The Management Engagement and Remuneration Committee's key responsibilities are:

- Determining and agreeing with the Board the remuneration policy for the Board and the fees cover for the Company's Chairman and Non-Executive Directors, within the limits set in the articles of Association; and
- 2. Reviewing the appropriateness of the Manager's appointment (including key executives thereof) together with the terms and conditions of the appointment. Due to this conflict of interest Mr Townsend abstains from discussions regarding the appointment and performance of the Manager.

Each year the Committee reviews the Directors' fees to make sure they are in line with others in the VCT industry, so that the Board can attract suitably qualified candidates to the Board. In addition, they have regard to the workload that individual Directors and the Chairman undertake as members of the Board. In recent years the Board has seen a significant increase in regulation in the industry which has, in turn, resulted in an increase in the workload of the Directors. This trend of ever increasing regulation seems set to continue. In addition, the

Directors spend a considerable amount of time monitoring the 80 per cent test, the other continuing VCT tests, and the VCT incentive scheme. They are also responsible for monitoring the key risks to the Company and for scrutiny of all costs. The Directors set the strategy for the Company's continuing success and decide when fundraising is appropriate. They then monitor the performance of the Company against the strategic objectives set.

Directors spend further time preparing for Board meetings, and the quarterly valuation meetings (at which a rigorous review of the unquoted investee companies is undertaken so as to arrive at the appropriate valuation) as well as a number of other ad hoc meetings. This work is in addition to the time taken up in the formal meetings of the Board.

Further details of the responsibilities of the Directors are provided in the Corporate Governance Statement on pages 25 to 32, all of which the Board believes should be taken into account when determining the remuneration of the Directors.

Directors' Fees

In November 2018, the Management Engagement and Remuneration Committee met to consider the level of Directors' fees and concluded that, having regard for the amount and quality of work that Directors were required to undertake and the increase in the complexity in the VCT industry, it was appropriate to change the Directors fees. Accordingly, the Directors' fees were increased from £27,000 to £28,000, the Audit Chairman's fee from £29,000 to £30,000, and the Chairman's fee was increased from £35,000 to £36,000.

In determining the remuneration of the Directors, the Company has regard inter alia, to the time spent by the Directors on matters concerning the Company, the comparative fees paid to Directors of other VCTs relative to the NAV of the VCT, the prevailing rate of Consumer Price Index ("CPI") at the time, feedback from shareholders and the performance of the Company's portfolio. The Management Engagement and Remuneration Committee considered the level of Directors' fees for the year ending 30 September 2019 and concluded that, the fees remained appropriate.

Directors' Remuneration Report

Directors' Remuneration Policy

Remuneration Policy

The Board's policy is that the remuneration of Non-Executive Directors' should reflect the experience of the Board as a whole, be fair and comparable to that of other relevant venture capital trusts that are similar in size and have similar investment objectives and structures. Furthermore, the level of remuneration should be sufficient to attract and retain the Directors needed to oversee properly the Company and to reflect the specific circumstances of the Company, the duties and responsibilities of the Directors and the value and amount of time committed to the Company's affairs.

The remuneration policy was approved by the members at the AGM held in 2017. In accordance with the regulations, an ordinary resolution to approve the Directors' remuneration policy will be put to Shareholders at the upcoming AGM on 27 February 2020, as required every three years. There are no proposed changes to the policy and if approved at the AGM, the policy will continue to the year ended 30 September 2020 and subsequent years.

The Directors are not eligible to receive pension entitlements, bonuses and no other benefits are provided. They are not entitled to participate in any long-term incentive plan or share option schemes. Fees are paid to the Directors on a monthly basis and are not performance related.

The Directors do not have service contracts; however their appointment letters do include a three month notice period. As a result, the Company's policy on termination payments is for a payment of three months in lieu for Directors that are not requested to work their notice period. Directors' terms and conditions for appointment are set out in letters of appointment which are available for inspection at the registered office at the Company and will be on display at the AGM.

Shareholders' views in respect of Directors' remuneration are communicated at the Company's AGM and are taken into account in formulating the Directors remuneration policy.

At the last AGM, over 90 per cent of shareholders voted for the resolution approving the Directors Remuneration Report (10 per cent) against. At the AGM held in 2017, when the remuneration policy was last put to a shareholder role, over 94 per cent voted for the resolution, (5 per cent against) showing significant shareholder support.

Directors' Tenure

The terms of Directors' appointments, as set out in their appointment letters, provide that Directors should retire and be subject to election at the first AGM after their appointment. As per the Company's Articles of Association, the Directors are thereafter obliged to retire by rotation, and to offer themselves for re-election by shareholders at least every three years after that. As agreed previously by the Nomination Committee, all Directors will submit themselves for annual re-election, in line with best practice.

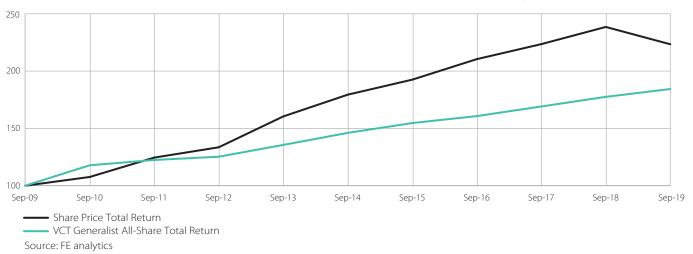
Annual Remuneration Report

Company performance

The Board is responsible for the Company's investment strategy and performance, although the management of the Company's investment portfolio is delegated to the Manager through the management agreement, as referred to in the 'Report of the Directors'. The graph overleaf compares, for the ten periods, the percentage change over each period in the share price total return (assuming all dividends are reinvested) to shareholders compared to the share price total return of approximately 44 generalist VCTs (source FE Analytics), which the Board considers to be the most appropriate benchmark for investment performance measurement purposes. An explanation of the performance of the Company is given in the Chairman's Statement and Manager's Review.

Once a year the Management Engagement and Remuneration Committee formally reviews the performance of the Manager and the appropriateness of its continuing appointment. At this meeting they review the performance of the fund and all aspects of the service provided by the Manager. They also review the terms and conditions of the appointment, including the level of the Manager's fees.

BSVT Share Price and the VCT Generalist Share Price Total Return Performance Graph



Directors' emoluments for the year (audited)

The Directors who served in the year received the following emoluments in the form of fees:

	Year to 30 September 2019 Fees £	Year to 30 September 2018 Fees £
John Davies (Chairman)†	34,667	27,000
Anthony Townsend*	29,333	35,000
lan Orrock	28,000	27,000
Malcolm Groat	30,000	29,000
Total	122,000	118,000

 $[\]ensuremath{^{\dagger}}$ John Davies was appointed as Chairman on 30 November 2018.

Relative Importance of Spend on Directors' Fees

The below table is required to be included in accordance with The Large and Medium Sized Companies and Groups (Accounts and Reports) (Amendment) Regulations 2008. It should be noted that the figures below are not directly comparable due to:

- the number of larger realisations completed, the proceeds of which were required to be returned to shareholders by way of an increased dividend in the prior period, due to VCT regulations;
- the final dividend for the prior year was paid within the current financial year; and
- the fundraising which was conducted in January 2019.

^{*} Anthony Townsend stepped down as Chairman on 30 November 2018 and remained as a non-executive director following the change of manager from Livingbridge VC LLP to Gresham House Asset Management Ltd.

Directors' Remuneration Report

Relative Importance of Spend on Directors' Fees

	Year to 30 September 2019 £	Year to 30 September 2018 £	Percentage change
Dividend paid during the period	17,171,000	16,375,000	4.86
Total Directors fees	122,000	118,000	3.39
Shares repurchased	3,985,000	4,410,000	(9.64)

Directors' Interests (audited)

The interests of the Directors in the shares of the Company, at the beginning and at the end of the year, or date of appointment, if later, were as follows:

	30 September 2019 Ordinary 10p shares	30 September 2018 Ordinary 10p shares
John Davies (Chairman)	157,206	133,760
Anthony Townsend	221,381	197,935
lan Orrock	110,291	51,675
Malcolm Groat	115,627	80,458
Sarah Fromson	0	0
Total	604,505	463,828

The changes in holdings of the Directors between 30 September and 21 November 2019, following their participation in the fund raising were as follows:

	21 November 2019 Ordinary 10p shares	30 September 2019 Ordinary 10p shares
John Davies (Chairman)	182,557	157,206
Anthony Townsend	221,381	221,381
lan Orrock	205,348	110,291
Malcolm Groat	147,312	115,627
Sarah Fromson	19,011	0
Total	775,609	604,505

Approved by the Board of Directors and signed by:

John Davies

Chairman of the Management Engagement and Remuneration Committee

22 November 2019

Statement of Directors Baronsmead Second Venture Trust plc Audited Annual Report & Financial Statements for the year and od 30 September 2010 Responsibilities

for the year ended 30 September 2019

Statement of Directors' Responsibilities in respect of the Annual Report and the Financial Statements

The Directors are responsible for preparing the Annual Report and the financial statements in accordance with applicable law and regulations.

Company law requires the Directors to prepare financial statements for each financial year. Under that law they have elected to prepare the financial statements in accordance with UK Accounting Standards, including FRS 102 The Financial Reporting Standard applicable in the UK and Republic of Ireland.

Under company law the Directors must not approve the financial statements unless they are satisfied that they give a true and fair view of the state of affairs of the company and of the profit or loss of the company for that period. In preparing these financial statements, the directors are required to:

- select suitable accounting policies and then apply them consistently;
- make judgements and estimates that are reasonable and
- state whether applicable UK Accounting Standards have been followed, subject to any material departures disclosed and explained in the financial statements;
- assess the Company's ability to continue as a going concern, disclosing, as applicable, matters related to going concern; and
- use the going concern basis of accounting unless they either intend to liquidate the Company or to cease operations, or have no realistic alternative but to do so.

The Directors are responsible for keeping adequate accounting records that are sufficient to show and explain the Company's transactions and disclose with reasonable accuracy at any time the financial position of the Company and enable them to ensure that its financial statements comply with the Companies Act 2006. They are responsible for such internal control as they determine is necessary to enable the preparation of financial statements that are free from material misstatement, whether due to fraud or error, and have general responsibility for taking such steps as are reasonably open to them to safeguard the assets of the Company and to prevent and detect fraud and other irregularities.

Under applicable law and regulations, the Directors are also responsible for preparing a Strategic Report, Directors' Report, Directors' Remuneration Report and Corporate Governance Statement that complies with that law and those regulations.

The Directors are responsible for the maintenance and integrity of the corporate and financial information included on the Company's website. Legislation in the UK governing the preparation and dissemination of financial statements may differ from legislation in other jurisdictions.

Responsibility statement of the directors in respect of the annual financial report

We confirm that to the best of our knowledge:

- the financial statements, prepared in accordance with the applicable set of accounting standards, give a true and fair view of the assets, liabilities, financial position and profit or loss of the Company taken as a whole; and
- the Strategic Report/Directors' Report includes a fair review of the development and performance of the business and the position of the issuer, together with a description of the principal risks and uncertainties that they face.

We consider the Annual Report and financial statements, taken as a whole, is fair, balanced and understandable and provides the information necessary for shareholders to assess the Company's position and performance, business model and strategy.

On behalf of the Board **John Davies** Chairman

22 November 2019



Independent auditor's report

to the members of Baronsmead Second Venture Trust plc

1. Our opinion is unmodified

We have audited the financial statements of Baronsmead Second Venture Trust plc ("the Company") for the year ended 30 September 2019 which comprise the Income Statement; Statement of Changes in Equity, Balance Sheet, Statement of Cash Flows and the related explanatory notes.

In our opinion the financial statements:

- give a true and fair view of the state of the Company's affairs as at 30 September 2019 and of its return for the year then ended;
- have been properly prepared in accordance with UK accounting standards, including FRS 102
 The Financial Reporting Standard applicable in the UK and Republic of Ireland; and
- have been prepared in accordance with the requirements of the Companies Act 2006.

Basis for opinion

We conducted our audit in accordance with International Standards on Auditing (UK) ("ISAs (UK)") and applicable law. Our responsibilities are described below. We believe that the audit evidence we have obtained is a sufficient and appropriate basis for our opinion. Our audit opinion is consistent with our report to the audit committee.

We were appointed as auditor by the shareholders on 23 March 2005. The period of total uninterrupted engagement is the 15 years ended 30 September 2019. We have fulfilled our ethical responsibilities under, and we remain independent of the Company in accordance with, UK ethical requirements including the FRC Ethical Standard as applied to listed public interest entities. No non-audit services prohibited by that standard were provided.

Overview				
Materiality: financial	£1.77m (2018	3: £2.01m)		
statements as a whole	1% (2018: 1%) of total assets			
Key Audit Matte	rs	vs 2018		
Event Driven	The impact of uncertainties due to the UK exiting the European Union on our audit	A		
Recurring risks	Valuation of unquoted investments	4>		
	Carrying value of quoted investments	4>		

2. Key audit matters: including our assessment of risks of material misstatement

Key audit matters are those matters that, in our professional judgment, were of most significance in the audit of the financial statements and include the most significant assessed risks of material misstatement (whether or not due to fraud) identified by us, including those which had the greatest effect on: the overall audit strategy; the allocation of resources in the audit; and directing the efforts of the engagement team. We summarise below the key audit matters, in decreasing order of audit significance, in arriving at our audit opinion above, together with our key audit procedures to address those matters and, as required for public interest entities, our results from those procedures. These matters were addressed, and our results are based on procedures undertaken, in the context of, and solely for the purpose of, our audit of the financial statements as a whole, and in forming our opinion thereon, and consequently are incidental to that opinion, and we do not provide a separate opinion on these matters.

The risk

uncertainties due to the UK exiting the

European Union on Refer to pages 16 and 17 (Principal Risks) and

The impact of

page 6 (Chairman's

our audit

Statement)

Subjective valuation

Unprecedented levels of uncertainty:

All audits assess and challenge the reasonableness of estimates, in particular as described in valuation of unquoted investments below, and related disclosures and the appropriateness of the going concern basis of preparation of the financial statements. All of these depend on assessments of the future economic environment and the Company's future prospects and performance.

In addition, we are required to consider the other information presented in the Annual Report including the principal risks disclosures and the viability statement and to consider the directors' statement that the annual report and financial statements taken as a whole is fair, balanced and understandable and provides the information necessary for shareholders to assess the Company's position and performance, business model and strategy.

Brexit is one of the most significant economic events for the UK and at the date of this report its effects are subject to unprecedented levels of uncertainty of outcomes, with the full range of possible effects unknown.

Our response

We developed a standardised firm-wide approach to the consideration of the uncertainties arising from Brexit in planning and performing our audits.

Our procedures included:

- Our Brexit knowledge: We considered the directors' assessment of Brexit-related sources of risk for the Company's business and financial resources compared with our own understanding of the risks. We considered the directors' plans to take action to mitigate the risks.
- Sensitivity analysis: When addressing valuation of unquoted investments we compared the directors' analysis to our assessment of the full range of reasonably possible scenarios resulting from Brexit uncertainty.
- Assessing transparency: As well as assessing individual disclosures as part of our procedures on valuation of unquoted investments we considered all of the Brexit related disclosures together, including those in the strategic report, comparing the overall picture against our understanding of the risks.

Our results: As reported under valuation of unquoted investments, we found the resulting estimates and related disclosures in respect of the degree of estimation and sensitivity to key assumptions made when valuing the unquoted investments to be acceptable. We also found disclosures in relation to going concern to be acceptable. However, no audit should be expected to predict the unknowable factors or all possible future implications for a company and this is particularly the case in relation to Brexit.



The risk

Valuation of unquoted investments

(£48.9m; 2018: £52.0m)

Refer to pages 29 and 30 (Audit Committee Report), page 50 and page 51 (accounting policy) and page 52 (financial disclosures).

Subjective valuation

27.57% of the company's total assets (by value) are held in investments where no quoted market price is available. Unquoted investments are measured at fair value, which is established in accordance with the International Private Equity and Venture Capital Valuation Guidelines by using measurements of value such as prices of recent orderly transactions, earnings multiples and net assets.

The effect of these matters is that, as part of our risk assessment, we determined that the valuation of unquoted investments has a high degree of estimation uncertainty, with a potential range of reasonable outcomes greater than our materiality for the financial statements as a whole The financial statements (note 3.3) disclose the sensitivity estimated by the Company.

Our response

Historical comparisons: Assessment of investment realisations in the period, comparing actual sales proceeds to prior year end valuations to understand the reasons for significant variances and determine whether they are indicative of bias or error in the company's approach to valuations.

Methodology choice: In the context of observed industry best practice and the provisions of the International Private Equity and Venture Capital Valuation Guidelines, we challenged the appropriateness of the valuation basis selected.

Our valuations experience: Challenging the investment manager on key judgements affecting investee company valuations, such as discount factors and the choice of benchmark for earnings multiples. We compared key underlying financial data inputs to external sources, investee company audited accounts and management information as applicable. Our work included consideration of events which occurred subsequent to the year end up until the date of this audit report.

Comparing valuations: Where a recent transaction has been used to value a holding, we obtained an understanding of the circumstances surrounding the transaction and whether it was considered to be on an arms-length basis and suitable as an input into a valuation.

Assessing transparency: Consideration of the appropriateness, in accordance with relevant accounting standards, of the disclosures in respect of unquoted investments and the effect of changing one or more inputs to reasonably possible alternative valuation assumptions.

Our results: We found the Company's valuation of unquoted investments to be acceptable (2018: acceptable).

Carrying value of quoted investments

(£117.0m; 2018: £146.6m)

Refer to pages 29 and 30 (Audit Committee Report), page 50 and page 51 (accounting policy) and page 52 (financial disclosures).

Low risk, high value

The company's portfolio of quoted investments makes up 66.01% of the company's total assets by value and is considered to be one of the key drivers of results. We do not consider these investments to be at a high risk of significant misstatement, or to be subject to a significant level of judgement because they comprise liquid, quoted investments. However, due to their materiality in the context of the financial statements as a whole, they are considered to be one of the areas which had the greatest effect on our overall audit strategy and allocation of resources in planning and completing our audit.

Our procedures included:

- Tests of detail: Agreeing the valuation of 100 per cent of investments in the portfolio to externally quoted prices.
- Enquiry of custodians: Agreeing 100 per cent of investment holdings in the portfolio to independently received third party confirmations from investment custodians.

Our results: We found the carrying amount of quoted investments to be acceptable (2018: acceptable).

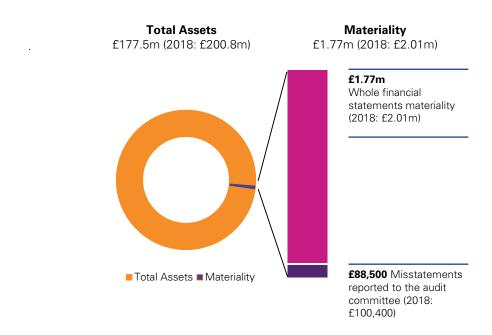


3. Our application of materiality and an overview of the scope of our audit

Materiality for the financial statements as a whole was set at £1.77m (2018: £2.01m), determined with reference to a benchmark of total assets, of which it represents 1% (2018: 1%).

We agreed to report to the Audit Committee any corrected or uncorrected identified misstatements exceeding £88.5k (2018: £100.4k), in addition to other identified misstatements that warranted reporting on qualitative grounds.

Our audit of the company was undertaken to the materiality level specified above and was performed at the administrator's offices in Exeter, the investment manager's office in London and our own offices in Edinburgh



4. We have nothing to report on going concern

The Directors have prepared the financial statements on the going concern basis as they do not intend to liquidate the Company or to cease its operations, and as they have concluded that the Company's financial position means that this is realistic. They have also concluded that there are no material uncertainties that could have cast significant doubt over its ability to continue as a going concern for at least a year from the date of approval of the financial statements ("the going concern period").

Our responsibility is to conclude on the appropriateness of the Directors' conclusions and, had there been a material uncertainty related to going concern, to make reference to that in this audit report. However, as we cannot predict all future events or conditions and as subsequent events may result in outcomes that are inconsistent with judgements that were reasonable at the time they were made, the absence of reference to a material uncertainty in this auditor's report is not a guarantee that the Company will continue in operation.

In our evaluation of the Directors' conclusions, we considered the inherent risks to the Company's business model and analysed how those risks might affect the Company's financial resources or ability to continue operations over the going concern period. We evaluated those risks and concluded that they were not significant enough to require us to perform additional audit procedures.

Based on this work, we are required to report to you if:

- we have anything material to add or draw attention to in relation to the directors' statement in Note 1 to the financial statements on the use of the going concern basis of accounting with no material uncertainties that may cast significant doubt over the Company's use of that basis for a period of at least twelve months from the date of approval of the financial statements; or
- the related statement under the Listing Rules set out on page 24 is materially inconsistent with our audit knowledge.

We have nothing to report in these respects, and we did not identify going concern as a key audit matter.



5. We have nothing to report on the other information in the Annual Report

The Directors are responsible for the other information presented in the Annual Report together with the financial statements. Our opinion on the financial statements does not cover the other information and, accordingly, we do not express an audit opinion or, except as explicitly stated below, any form of assurance conclusion thereon.

Our responsibility is to read the other information and, in doing so, consider whether, based on our financial statements audit work, the information therein is materially misstated or inconsistent with the financial statements or our audit knowledge. Based solely on that work we have not identified material misstatements in the other information, Strategic report and directors' report

Strategic report and directors' report

Based solely on our work on the other information:

- we have not identified material misstatements in the strategic report and the directors' report;
- in our opinion the information given in those reports for the financial year is consistent with the financial statements; and
- in our opinion those reports have been prepared in accordance with the Companies Act 2006.

Directors' remuneration report

In our opinion the part of the Directors' Remuneration Report to be audited has been properly prepared in accordance with the Companies Act 2006.

Disclosures of principal risks and longer-term viability

Based on the knowledge we acquired during our financial statements audit, we have nothing material to add or draw attention to in relation to:

- the directors' confirmation within the Viability Statement on pages 20 and 21 that they have carried out a robust assessment of the principal risks facing the Company, including those that would threaten its business model, future performance, solvency and liquidity;
- the Principal Risks disclosures describing these risks and explaining how they are being managed and mitigated; and
- the directors' explanation in the Viability Statement of how they have assessed the prospects of the Company, over what period they have done so and why they considered that period to be appropriate, and their statement as to whether they have a reasonable expectation that the Company will be able to continue in operation and meet its liabilities as they fall due over the period of their assessment, including any related disclosures drawing attention to any necessary qualifications or assumptions.

Under the Listing Rules we are required to review the Viability Statement. We have nothing to report in this respect.

Our work is limited to assessing these matters in the context of only the knowledge acquired during our financial statements audit. As we cannot predict all future events or conditions and as subsequent events may result in outcomes that are inconsistent with judgments that were reasonable at the time they were made, the absence of anything to report on these statements is not a guarantee as to the Company's longer-term viability.

Corporate governance disclosures

We are required to report to you if:

- we have identified material inconsistencies between the knowledge we acquired during our financial statements audit and the directors' statement that they consider that the annual report and financial statements taken as a whole is fair, balanced and understandable and provides the information necessary for shareholders to assess the Company's position and performance, business model and strategy; or
- the section of the annual report describing the work of the Audit Committee does not appropriately address matters communicated by us to the Audit Committee.

We are required to report to you if the Corporate Governance Statement does not properly disclose a departure from the eleven provisions of the UK Corporate Governance Code specified by the Listing Rules for our review.

We have nothing to report in these respects.



6. We have nothing to report on the other matters on which we are required to report by exception

Under the Companies Act 2006, we are required to report to you if, in our opinion:

- adequate accounting records have not been kept, or returns adequate for our audit have not been received from branches not visited by us; or
- the financial statements and the part of the Directors' Remuneration Report to be audited are not in agreement with the accounting records and returns; or
- certain disclosures of directors' remuneration specified by law are not made; or
- we have not received all the information and explanations we require for our audit.

We have nothing to report in these respects.

7. Respective responsibilities

Directors' responsibilities

As explained more fully in their statement set out on page 37, the directors are responsible for: the preparation of the financial statements including being satisfied that they give a true and fair view; such internal control as they determine is necessary to enable the preparation of financial statements that are free from material misstatement, whether due to fraud or error; assessing the Company's ability to continue as a going concern, disclosing, as applicable, matters related to going concern; and using the going concern basis of accounting unless they either intend to liquidate the Company or to cease operations, or have no realistic alternative but to do so.

Auditor's responsibilities

Our objectives are to obtain reasonable assurance about whether the financial statements as a whole are free from material misstatement, whether due to fraud, other irregularities, or error, and to issue our opinion in an auditor's report. Reasonable assurance is a high level of assurance, but does not guarantee that an audit conducted in accordance with ISAs (UK) will always detect a material misstatement when it exists. Misstatements can arise from fraud, other irregularities or error and are considered material if, individually or in aggregate, they could reasonably be expected to influence the economic decisions of users taken on the basis of the financial statements.

A fuller description of our responsibilities is provided on the FRC's website at www.frc.org.uk/auditorsresponsibilities.

Irregularities - ability to detect

We identified areas of laws and regulations that could reasonably be expected to have a material effect on the financial statements from our general commercial and sector experience and through discussion with the directors (as required by auditing standards). We communicated identified laws and regulations throughout our team and remained alert to any indications of non-compliance throughout the audit

The potential effect of these laws and regulations on the financial statements varies considerably.

Firstly, the Company is subject to laws and regulations that directly affect the financial statements including financial reporting legislation (including related companies legislation), and its qualification as a Venture Capital Trust under UK tax legislation, any breach of which could lead to the company losing various deductions and exemptions from UK corporation tax, and we assessed the extent of compliance with these laws and regulations as part of our procedures on the related financial statement items.

Secondly, the company is subject to many other laws and regulations where the consequences of non-compliance could have a material effect on amounts or disclosures in the financial statements, for instance through the imposition of fines or litigation. We identified the following areas as those most likely to have such an effect: the Listing Rules and certain aspects of company legislation recognising the financial and regulated nature of the Company's activities and its legal form. Auditing standards limit the required audit procedures to identify non-compliance with these laws and regulations to enquiry of the directors and inspection of regulatory and legal correspondence, if any. These limited procedures did not identify actual or suspected non-compliance.

Owing to the inherent limitations of an audit, there is an unavoidable risk that we may not have detected some material misstatements in the financial statements, even though we have properly planned and performed our audit in accordance with auditing standards. For example, the further removed noncompliance with laws and regulations (irregularities) is from the events and transactions reflected in the financial statements, the less likely the inherently limited procedures required by auditing standards would identify it. In addition, as with any audit, there remained a higher risk of non-detection of irregularities, as these may involve collusion, forgery, intentional omissions, misrepresentations, or the override of internal controls. We are not responsible for preventing noncompliance and cannot be expected to detect non-compliance with all laws and regulations.



8. The purpose of our audit work and to whom we owe our responsibilities

This report is made solely to the Company's members, as a body, in accordance with Chapter 3 of Part 16 of the Companies Act 2006. Our audit work has been undertaken so that we might state to the Company's members those matters we are required to state to them in an auditor's report and for no other purpose. To the fullest extent permitted by law, we do not accept or assume responsibility to anyone other than the Company and the Company's members, as a body, for our audit work, for this report, or for the opinions we have formed.

John Waterson (Senior Statutory Auditor) for and on behalf of KPMG LLP, Statutory Auditor

Chartered Accountants

Saltire Court 20 Castle Terrace Edinburgh EH1 2EG

22 November 2019



Income Statement

Baronsmead Second Venture Trust plcAudited Annual Report & Financial Statements for the year ended 30 September 2019

For the year ended 30 September 2019

		30	Year ended September 2		Year ended 30 September 2018		
	Notes	Revenue £'000	Capital £'000	Total £'000	Revenue £'000	Capital £'000	Total £′000
(Losses)/gains on investments	2.3	_	(14,442)	(14,442)	_	10,601	10,601
Income	2.5	3,258	-	3,258	5,634	_	5,634
Investment management fee	2.6	(1,079)	(3,236)	(4,315)	(1,221)	(3,662)	(4,883)
Other expenses	2.6	(695)	-	(695)	(649)	_	(649)
Profit/(loss) before taxation		1,484	(17,678)	(16,194)	3,764	6,939	10,703
Taxation	2.9	(41)	41	-	(240)	240	_
Profit/(loss) for the year, being total comprehensive income for the year		1,443	(17,637)	(16,194)	3,524	7,179	10,703
Return per ordinary share:							
Basic and diluted	2.2	0.64p	(7.87p)	(7.23p)	1.63p	3.32p	4.95p

All items in the above statement derive from continuing operations.

There are no recognised gains and losses other than those disclosed in the Income Statement.

The revenue column of the Income Statement includes all income and expenses. The capital column accounts for the realised and unrealised profit or loss on investments and the proportion of the management fee charged to capital.

The total column of this statement is the Statement of Total Comprehensive Income of the Company prepared in accordance with Financial Reporting Standards ("FRS") 102. The supplementary revenue return and capital return columns are prepared in accordance with the Statement of Recommended Practice issued in November 2014 and updated in January 2017 and February 2018 by the Association of Investment Companies ("AIC SORP").

Statement of Changes in Equity

For the year ended 30 September 2019

	Non-distributable reserves			Distributabl		
Notes	Called-up share capital £'000	Share R premium £'000	evaluation reserve £'000	Capital reserve £'000	Revenue reserve £'000	Total £'000
At 1 October 2018	23,279	20,080	47,205	105,243	3,583	199,390
(Loss)/profit on ordinary activities after taxation	_	_	(21,713)	4,076	1,443	(16,194)
Net proceeds of share issues, share buybacks & sale of shares from treasury	1,523	11,111	-	(3,283)	_	9,351
Dividends paid 2.4	-	-	-	(13,720)	(3,451)	(17,171)
At 30 September 2019	24,802	31,191	25,492	92,316	1,575	175,376

There were no share premium cancellation costs in the 2019 year.

For the year ended 30 September 2018

	Non-dis	Non-distributable reserves			Distributable Reserves		
Notes	Called-up share capital £'000	Share premium £'000	Revaluation reserve £'000	Capital reserve £'000	Revenue reserve £'000	Total £'000	
At 1 October 2017	20,904	-	38,412	125,783	1,590	186,689	
Profit/(loss) on ordinary activities after taxation	_	_	8,793	(1,614)	3,524	10,703	
Share premium cancellation costs	_	_	_	3	_	3	
Net proceeds of share issues, share buybacks & sale of shares from treasury	2,375	20,080	_	(4,085)	_	18,370	
Dividends paid 2.4	_	_	_	(14,844)	(1,531)	(16,375)	
At 30 September 2018	23,279	20,080	47,205	105,243	3,583	199,390	

77.05p

2.1

Company Number: 04115341

Balance Sheet

As at 30 September 2019

	Notes	As at 30 September 2019 £'000	As at 30 September 2018 £'000
Fixed assets			
	2.2	466.404	100 202
Investments	2.3	166,104	199,392
Current assets			
Debtors	2.7	406	322
Cash at bank		10,992	1,096
		11,398	1,418
Creditors (amounts falling due within one year)	2.8	(2,126)	(1,420)
Net current assets/(liabilities)		9,272	(2)
Net assets		175,376	199,390
Capital and reserves			
Called-up share capital	3.1	24,802	23,279
Share premium	3.2	31,191	20,080
Capital reserve	3.2	92,316	105,243
Revaluation reserve	3.2	25,492	47,205
Revenue reserve	3.2	1,575	3,583
Equity shareholders' funds	2.1	175,376	199,390
NAV per share			

The Financial Statements were approved by the board of Directors of Baronsmead Second Venture Trust plc on 22 November 2019 and were signed on its behalf by:

John Davies

- Basic and diluted

Chairman

92.10p

Statement of Cash Flows

For the year ended 30 September 2019

	Year ended 30 September	Year ended 30 September
	2019	2018
	£′000	£′000
Cash flows from operating activities		
Investment income received	3,411	5,568
Deposit interest received	- (4.465)	6 (4.003)
Investment management fees paid Other cash payments	(4,465) (710)	(4,803) (669)
Merger costs paid	(710)	(61)
Net cash (outflow)/inflow from operating activities	(1,764)	41
Cash flows from investing activities		
Purchases of investments	(17,175)	(38,005)
Disposals of investments	36,896	36,578
Net cash inflow/(outflow) from investing activities	19,721	(1,427)
Equity dividends paid	(17,171)	(16,375)
Net cash inflow/(outflow) before financing activities	786	(17,761)
Cash flows from financing activities		
Net proceeds of share issues, share buybacks & sale of shares from treasury	9,110	18,369
Net costs from merger	-	(6)
Share premium cancellation costs	-	(21)
Net cash inflow from financing activities	9,110	18,342
Increase in cash	9,896	581
Reconciliation of net cash flow to movement in net cash	0.006	501
Increase in cash Opening cash position	9,896 1,096	581 515
Closing cash at bank and on deposit	10,992	1,096
Reconciliation of (loss)/profit before taxation to net cash (outflow)/inflow from		
operating activities		
(Loss)/profit before taxation	(16,194)	10,703
Losses/(gains) on investments Decrease/(increase) in debtors	14,442 154	(10,601) (62)
(Decrease)/increase in creditors	(162)	(02)
Written off expenses from merger	(4)	· -
Net cash (outflow)/inflow from operating activities	(1,764)	41

Baronsmead Second Venture Trust plc

Audited Annual Report & Financial Statements for the year ended 30 September 2019

For the year ended 30 September 2019

We have grouped notes into sections under three key categories:

- 1. Basis of preparation
- 2. Investments, performance and shareholder returns
- 3. Other required disclosures

The key accounting policies have been incorporated throughout the notes to the Financial Statements adjacent to the disclosure to which they relate. All accounting policies are included within an outlined box.

1. Basis of Preparation

1.1 Basis of accounting

These Financial Statements have been prepared under FRS 102 'The Financial Reporting Standard applicable in the UK and Republic of Ireland' and in accordance with the Statement of Recommended Practice ("SORP") for investment trust companies and venture capital trusts issued by the Association of Investment Companies ("AIC") in November 2014 and updated in January 2017 and February 2018 and on the assumption that the Company maintains VCT status with HMRC.

The application of the Company's accounting policies requires judgement, estimation and assumptions about the carrying amount of assets and liabilities. These estimates and associated assumptions are based on historical experience and other factors that are considered to be relevant. Actual results may differ from these estimates.

After making the necessary enquiries, including those made during the preparation of the viability statement in the Strategic Report, the Directors believe that it is reasonable to expect that the Company will continue to be able to meet its liabilities as and when they fall due for a period of at least 12 months, therefore it is appropriate to apply the going concern basis in preparing the financial statements.

2. Investments, Performance and Shareholder Returns

Waighted average number

2.1 NAV per share

	Number of ordinary shares		Net asset value per share attributable			Net asset value attributable		
	30 September 30 September		30 September	30 September	30 September	30 September		
	2019	2018	2019	2018	2019	2018		
	number	number	pence	pence	£′000	£′000		
Ordinary shares								
(basic)	227,627,173	216,492,975	77.05	92.10	175,376	199,390		

2.2 Return per share

	of ordinary shares		ordinar	ry share	Net profit/(loss) after taxation		
	30 September 30 September 2019 2018		•		30 September 2019	30 September 2018	
	number	number	pence	pence	£′000	£′000	
Revenue Capital	224,063,666 224,063,666	216,041,017 216,041,017	0.64 (7.87)	1.63 3.32	1,443 (17,637)	3,524 7,179	
Total			(7.23)	4.95	(16,194)	10,703	

Doturn nor

2. Investments, Performance and Shareholder Returns (continued)

2.3 Investments

The Company has fully adopted sections 11 and 12 of FRS 102.

Purchases or sales of investments are recognised at the date of transaction at present value.

Investments are subsequently measured at fair value through Profit and Loss. For AIM-traded securities this is either bid price or the last traded price, depending on the convention of the exchange on which the investment is traded.

In respect of collective investment vehicles, which consists of investments in open ended investment companies authorised in the UK, this is the closing price.

In respect of unquoted investments, these are valued at fair value by the Directors using methodology which is consistent with the International Private Equity and Venture Capital Valuation guidelines ("IPEV").

Judgements

The key judgements in the fair valuation process are:

- i) The Manager's determination of the appropriate application of IPEV guidelines to each unquoted investment;
- ii) The Directors' consideration of whether each fair value is appropriate following detailed review and challenge. The judgement applied in the selection of the methodology used for determining the fair value of each unquoted investment can have a significant impact upon the valuation.

Estimates

The key estimate in the Financial Statements is the determination of the fair value of the unquoted investments. This estimate is key as it significantly impacts the valuation of the unlisted investments at the balance sheet date. The fair valuation process involves estimates using inputs that are unobservable (for which market data is unavailable). Fair value estimates are cross-checked to alternative estimation methods where possible to improve the robustness of the estimate. As the valuation outcomes may differ from the fair value estimates a price sensitivity analysis is provided in Other Price Risk Sensitivity in note 3.3 on page 59. The risk of an over or underestimation of fair values is greater when methodologies are applied using more subjective inputs.

Assumptions

The determination of fair value for unquoted investments involves key assumptions dependent upon the valuation methodology used. The primary methodologies applied are:

- i) Rebased Cost
- ii) Earnings Multiple
- iii) Offer Less 10 per cent

The Earnings Multiple approach involves more subjective inputs than the Rebased Cost and Offer approaches and therefore presents a greater risk of over or under estimation. Rebased cost approach involves holding the investment at the price set in the latest available funding round.

Audited Annual Report & Financial Statements for the year ended 30 September 2019

2. Investments, Performance and Shareholder Returns (continued)

2.3 Investments (continued)

The key assumptions for the Multiples approach are that the selection of comparable companies on which to determine earnings multiple (chosen on the basis of their business characteristics and growth patterns) and using either historic or forecast revenues (as considered most appropriate) provide a reasonable basis for identifying relationships between enterprise value and growth to apply in the determination of fair value. Other assumptions include the appropriateness of the discount magnitude applied for reduced liquidity and other qualitative factors. The assumption of offer less 10 per cent is in line with our internal valuation methodology.

Gains and losses arising from changes in the fair value of the investments are included in the Income Statement for the year as a capital item. Transaction costs on acquisition are included within the initial recognition and the profit or loss on disposal is calculated net of transaction costs on disposal.

The nature of the unquoted portfolio currently will influence the valuation technique applied. The valuation approach recognises that, as stated in the IPEV Guidelines, the price of a recent investment, if resulting from an orderly transaction, generally represents fair value as at the transaction date and may be an appropriate starting point for estimating fair value at subsequent measurement dates. However, consideration is given to the facts and circumstances as at the subsequent measurement date, including changes in the market or performance of the investee company. Milestone analysis is used where appropriate to incorporate the operational progress of the investee company into the valuation. Additionally, the background to the transaction must be considered. As a result, various multiples based techniques are employed to assess the valuations particularly in those companies with established revenues. All valuations are cross-checked for reasonableness by employing relevant alternative techniques.

All investments are initially recognised and subsequently measured at fair value. Changes in fair value are recognised in the Income Statement. The details of which are set out in the box above.

The methods of fair value measurement are classified into a hierarchy based on reliability of the information used to determine the valuation.

- Level 1 Fair value is measured based on quoted prices in an active market.
- Level 2 Fair value is measured based on directly observable current market prices or indirectly being derived from market prices.
- Level 3 Fair value is measured using a valuation technique that is not based on data from an observable market.

2. Investments, Performance and Shareholder Returns (continued)

2.3 Investments (continued)

	Year ended	Year ended
	30 September	30 September
	2019	2018
	£′000	£′000
Level 1		
Investments traded on AIM	63,807	89,504
Level 2		
Investments traded on AIM	7,749	_
Collective investment vehicles	45,618	57,896
Level 3		
Unquoted investments	48,930	51,992
	166,104	199,392

	Level 1	Lev	Level 2		
	Traded on AIM £'000	Traded on AIM £'000	Collective investment vehicles £'000	Unquoted £'000	Total £′000
Opening book cost Opening unrealised appreciation	69,749 19,755	_ _	43,525 14,371	38,913 13,079	152,187 47,205
Opening valuation	89,504	_	57,896	51,992	199,392
Movements in the year: Transfer between levels Purchases at cost Sale – proceeds – realised gains on sales Unrealised gains realised during the year Decrease in unrealised appreciation	(6,770) 3,440 (6,249) 1,322 656 (18,096)	6,770 1,673 - - - (694)	2,500 (13,160) - - (1,618)	- 10,437 (17,487) 1,221 4,072 (1,305)	- 18,050 (36,896) 2,543 4,728 (21,713)
Closing valuation	63,807	7,749	45,618	48,930	166,104
Closing book cost Closing unrealised appreciation/(depreciation)	62,148 1,659	8,443 (694)	32,865 12,753	37,156 11,774	140,612 25,492
Closing valuation	63,807	7,749	45,618	48,930	166,104
Equity shares Preference shares Loan notes Collective investment vehicles	63,807 - - -	7,749 - - -	- - - 45,618	23,990 948 23,992	95,546 948 23,992 45,618
Closing valuation	63,807	7,749	45,618	48,930	166,104

The gains and losses included in the above table have all been recognised in the Income Statement on page 45.

2. Investments, Performance and Shareholder Returns (continued)

2.4 Dividends

In accordance with FRS 102, dividends are recognised as a liability in the period in which they are declared.

	Year ended 30 September 2019			Year ended 30 September 2018		
	Revenue £'000	Capital £'000	Total £'000	Revenue £'000	Capital £'000	Total £′000
For the year ended 30 September 2019						
 Interim dividend of 3.0p per ordinary share paid on 27 September 2019 	-	6,819	6,819	_	_	_
For the year ended 30 September 2018						
 Final dividend of 4.5p per ordinary share paid on 8 March 2019 	3,451	6,901	10,352	_	_	_
 Interim dividend of 3.0p per ordinary share paid on 21 September 2018 	-	-	-	326	6,191	6,517
For the year ended 30 September 2017						
 Final dividend of 4.5p per ordinary share paid on 2 February 2018 	-	-	-	1,205	8,653	9,858
	3,451	13,720	17,171	1,531	14,844	16,375

2.5 Income

Interest income on loan notes and dividends on preference shares are accrued on a daily basis. Provision is made against this income where recovery is doubtful.

Where the terms of unquoted loan notes only require interest or a redemption premium to be paid on redemption, the interest and the redemption premium is recognised as income once redemption is reasonably certain. Until such date interest is accrued daily and included within the valuation of the investment. When a redemption premium is designed to protect the value of the instrument holder's investment rather than reflect a commercial rate of revenue return the redemption premium should be recognised as capital. The treatment of redemption premiums is analysed to consider if they are revenue or capital in nature on a company by company basis. A redemption premium of £74,000 was received in the year ended 30 September 2019.

Income from fixed interest securities and deposit interest is included on an effective interest rate basis.

Dividends on quoted shares are recognised as income when the related investments are marked ex-dividend and where no dividend date is quoted, when the Company's right to receive payment is established.

2. Investments, Performance and Shareholder Returns (continued)

2.5 Income (continued)

	Year ended 30 September 2019			Year ended 30 September 2018		
	Quoted securities £'000	Unquoted securities £'000	Total £′000	Quoted securities £'000	Unquoted securities £'000	Total £′000
Income from investments†						
Dividend income	1,184	84	1,268	1,250	_	1,250
Interest income	183	1,733	1,916	126	3,920	4,046
Redemption premium	-	74	74	-	332	332
	1,367	1,891	3,258	1,376	4,252	5,628
Other income‡						
Deposit interest			-			6
Total income			3,258			5,634

[†] All investments have been included at fair value through profit or loss on initial recognition, therefore all investment income arises on investments at fair value through profit or loss.

2.6 Investment management fee and other expenses

All expenses are recorded on an accruals basis.

Management fees are allocated 25 per cent income and 75 per cent capital derived in accordance with the board's expected split between long term income and capital returns. Performance fees are allocated 100 per cent to capital.

	Year ended 30 September 2019			Year ended 30 September 2018		
	Revenue	Capital	Total	Revenue	Capital	Total
	£'000	£'000	£′000	£'000	£′000	£′000
Investment management fee	1,079	3,236	4,315	1,221	3,662	4,883
Performance fee	-	-	-	-	-	
	1,079	3,236	4,315	1,221	3,662	4,883

The management agreement may be terminated by either party giving 12 months notice of termination.

The Manager, Gresham House, receives a fee of 2.5 per cent per annum of the net assets of the Company, calculated and payable on a quarterly basis. The collective investment vehicles, Micro Cap and Multi Cap, are also managed by Gresham House. Arrangements are in place to avoid the double charging of fees.

The Manager is entitled to a performance fee when the total return on net proceeds of the ordinary shares exceeds 8 per cent per annum (on a simple basis). The Manager is entitled to 10 per cent of the excess. The amount of any performance fee which is paid in respect of a calculation period shall be capped at 5 per cent of the shareholders' funds at the end of the calculation period. No performance fee is payable for the year ended 30 September 2019 (2018: £nil).

[‡] Other income on financial assets not included at fair value through profit or loss.

2. Investments, Performance and Shareholder Returns (continued)

2.6 Investment management fee and other expenses (continued)

Other expenses

	Year ended	Year ended
	30 September	30 September
	2019	2018
	£′000	£′000
Directors' fees	122	118
Secretarial and accounting fees paid to the Manager	172	166
Remuneration of the auditors and their associates:		
– audit	28	29
 other services supplied pursuant to legislation (interim review) 	5	5
Merger costs	-	6
Other	368	325
	695	649

Information on Directors' remuneration is given in the Directors' emoluments table on page 35.

Charges for other services provided by the Auditors in the year ended 30 September 2019 were in relation to the interim review. The Audit Committee reviews the nature and extent of non-audit services to ensure that independence is maintained. The Directors consider that the Auditors were best placed to provide such services.

2.7 Debtors

2.7 Deptors		
	As at 30 September 2019	As at 30 September 2018
	£′000	£′000
Prepayments and accrued income	168	322
Amounts due from brokers	238	_
	406	322
2.8 Creditors (amounts falling due within one year)		
	As at 30 September 2019 £'000	As at 30 September 2018 £′000
Management, secretarial and accounting fees due to the Manager Amounts due to brokers	1,146 875	1,296
Other creditors	105	124
	2,126	1,420

2. Investments, Performance and Shareholder Returns (continued)

2.9 Tax

UK corporation tax payable is provided on taxable profits at the current rate.

Provision is made for deferred taxation, without discounting, on all timing differences and is calculated using substantively enacted tax rates.

This is subject to deferred tax assets only being recognised if it is considered more likely than not that there will be suitable profits from which the future reversal of the underlying timing differences can be deducted.

A reconciliation of the tax charge/(credit) to the profit/(loss) before taxation is shown below:

	Year ended 30 September 2019			Year ended 30 September 2018		
	Revenue £'000	Capital £'000	Total £′000	Revenue £'000	Capital £′000	Total £′000
Profit/(loss) before taxation	1,484	(17,678)	(16,194)	3,764	6,939	10,703
Corporation tax at 19.0 per cent (2018: 19.0 per cent) Effect of:	282	(3,359)	(3,077)	715	1,319	2,034
Non-taxable gains Non-taxable dividend income	– (241)	2,744 -	2,744 (241)	– (238)	(2,014) –	(2,014) (238)
Non-deductible expenses Losses carried forward	- -	- 574	- 574	(238)	- 455	217
Tax charge/(credit) for the year	41	(41)	-	240	(240)	_

At 30 September 2019 the Company had surplus management expenses of £13,588,622 (2018: £10,670,581) which have not been recognised as a deferred tax asset. This is because the Company is not expected to generate taxable income in a future year in excess of the deductible expenses of that future year and, accordingly, the Company is unlikely to be able to reduce future tax liabilities through the use of existing surplus expenses. Due to the Company's status as a VCT, and the intention to continue meeting the conditions required to obtain approval in the foreseeable future, the Company has not provided deferred tax on any capital gains and losses arising on the revaluation or disposal of investments.

Audited Annual Report & Financial Statements for the year ended 30 September 2019

3. Other Required Disclosures

3.1 Called-up share capital

Allotted, called-up and fully paid:

227,627,173 ordinary shares of 10p each in circulation* at 30 September 2019	22,763
20,393,155 ordinary shares of 10p each held in treasury at 30 September 2019	(2,039)
(970,000) ordinary shares of 10p each sold from treasury during the year	97
5,064,941 ordinary shares of 10p each repurchased during the year and held in treasury	(506)
16,298,214 ordinary shares of 10p each held in treasury at 30 September 2018	(1,630)
248,020,328 ordinary shares of 10p each listed at 30 September 2019	24,802
15,229,139 ordinary shares of 10p each issued during the year	1,523
232,791,189 ordinary shares of 10p each listed at 30 September 2018	23,279
Ordinary shares	£′000

^{*} Carrying one vote each.

The 15,229,139 ordinary shares were issued at an average price of 85.3p.

During the year the Company bought back into treasury 5,064,941 ordinary shares, representing 2.2 per cent of the ordinary shares in issue at the beginning of the financial year. During the year the Company also sold 970,000 shares from treasury.

Treasury shares

When the Company re-acquires its own shares, they are currently held as treasury shares and not cancelled.

Shareholders have authorised the board to re-issue treasury shares at a discount to the prevailing NAV subject to the following conditions:

- It is in the best interests of the Company;
- Demand for the Company's shares exceeds the shares available in the market;
- A full prospectus must be produced if required; and
- HMRC will not consider these 'new shares' for the purposes of the purchasers' entitlement to initial income tax relief.

3.2 Reserves

Gains and losses on realisation of investments of a capital nature are dealt with in the capital reserve. Purchases of the Company's own shares to be either held in treasury or cancelled are also funded from this reserve. 75 per cent of management fees are allocated to the capital reserve in accordance with the board's expected split between long term income and capital returns.

3. Other Required Disclosures (continued)

3.2 Reserves (continued)

	Distri	butable reser	ves	Non-distributable reserves		
	Capital reserve £'000	Revenue reserve £'000	Total £′000	Share premium £'000	Revaluation reserve* £'000	Total £'000
At 1 October 2018	105,243	3,583	108,826	20,080	47,205	67,285
Gross proceeds of share issue	_	-	_	11,468	_	11,468
Purchase of shares for treasury	(3,985)	_	(3,985)	_	_	_
Sale of shares from treasury	722	_	722	_	_	-
Expenses of share issues and buybacks	(20)	_	(20)	(357)	_	(357)
Reallocation of prior year unrealised gains	4,728	_	4,728	_	(4,728)	(4,728)
Realised gain on disposal of investments#	2,543	_	2,543	_	_	-
Net decrease in value of investments#	_	_	_	_	(16,985)	(16,985)
Management fee charged to capital#	(3,236)	_	(3,236)	_	_	-
Taxation relief from capital expenses#	41	_	41	_	_	-
Profit after taxation#	_	1,443	1,443	_	_	-
Dividends paid in the year	(13,720)	(3,451)	(17,171)	_	-	
At 30 September 2019	92,316	1,575	93,891	31,191	25,492	56,683

^{*} Changes in fair value of investments are dealt with in this reserve.

Distributable reserves may also include any net unrealised gains on investments whose prices are quoted in an active market and deemed readily realisable in cash.

Share premium is recognised net of issue costs.

The Company does not have any externally imposed capital requirements.

3.3 Financial instruments risks

The Company's financial instruments comprise equity and fixed interest investments, cash balances and liquid resources including debtors and creditors. The Company holds financial assets in accordance with its investment policy to invest in a diverse portfolio of UK growth businesses.

The Company's investing activities expose it to a range of financial risks. These key risks and the associated risk management policies to mitigate these risks are described overleaf.

[#] The total of these items is £(16,194,000), which agrees to the total loss for the year.

3. Other Required Disclosures (continued)

3.3 Financial instruments risks (continued)

Market risk

Market risk includes price risk on investments and interest rate risk on investments and other financial assets and liabilities.

Price Risk

The investment portfolio is managed in accordance with the policies and procedures described on pages 18 to 21 of the Strategic Report.

Investments in unquoted companies, by their nature, usually involve a higher degree of risk than investments in companies quoted on a recognised stock exchange. The Company aims to mitigate these risks by diversifying the portfolio across business sectors and asset classes.

Investments in companies listed on the AIM market usually involve a higher risk than investments in larger companies quoted on a recognised stock exchange. The spread between the buying and selling price of such shares may be wide and the price used for valuation may be limited and many may not be achievable. The valuation of the Portfolios and opportunities for realisation of AIM-traded investments with the portfolios may also depend on stock market conditions.

The Company aims to reduce these risks by diversifying the portfolio across business sectors and asset classes. The Board monitors the portfolio on a quarterly basis.

Valuation methodology includes the application of earnings multiples derived from either listed companies with similar characteristics or recent comparable transactions. Therefore the value of the unquoted element of the portfolio may also indirectly be affected by price movements on the listed exchanges.

Price Sensitivity

The fair valuation of unquoted investments is influenced by the estimates, assumptions and judgements made in the fair valuation process (see note 2.3 on pages 50 and 51). A sensitivity analysis is provided below which recognises that the valuation methodologies employed involve different levels of subjectivity in their inputs. The sensitivity analysis below applied a wider range of input variable sensitivity to the earnings multiple method due to the increased subjectivity involved in the use of this method compared to the rebased cost method, which refers to the price of a recent investment.

Security	Valuation basis	Key variable inputs	Fair Value £'000	Sensitivity %	Impact £'000	% of Net Assets
	Rebased cost	Latest funding round price	16,857	+/-10	1,686	+/-1.0
Unquoted	Earnings Multiple	Estimated sustainable earnings Selection of comparable companies Application of illiquidity discount Probability estimation of Liquidation event*	32,074	+/-20	6,415	+/-3.7
	Offer less 10%	Current offer price received for sale Discount applied to offer	-	+/-10	_	_
Quoted AIM & CIV	Latest share price	N/A**	71,556	+/-10%	7,156	+/-4.1

^{*} A liquidation event is typically a company sale or an initial public offering (IPO).

^{**}Latest share price is set by the market.

3. Other Required Disclosures (continued)

3.3 Financial instruments risks (continued)

Interest rate risk

The Company has the following investments in fixed rate financial assets:

	As at 30 September 2019			As a	at 30 September	2018
			Weighted			Weighted
		Weighted	average		Weighted	average
		average	time for		average	time for
	Total	interest	which rate	Total	interest	which rate
	investment	rate	is fixed	investment	rate	is fixed
	£′000	%	years	£′000	%	years
Fixed rate loan note securities	23,992	8.66	3.11	29,483	9.32	2.11
Floating rate sterling liquidity funds	17,530	-	-	30,690	-	_
Cash at bank and on deposit	10,992	-	-	1,096	-	_
	52,514			61,269		

Movements in interest rates would not significantly affect net assets attributable to the Company's Shareholders and total profits due to the interest rate income received from floating rate notes being less than 1 per cent of total investment.

Credit risk

Credit risk refers to the risk that a counterparty will default on its obligation resulting in a financial loss to the Company. The Investment Manager monitors credit risk on an ongoing basis.

At the reporting date, the Company's financial assets exposed to credit risk amounted to the following:

	As at	As at
	30 September	30 September
	2019	2018
	£′000	£′000
Cash at bank and on deposit	10,992	1,096
Interest, dividends and other receivables	406	322
	11,398	1,418

Credit risk on unquoted loan stock held within unlisted investments is considered to be part of market risk as disclosed earlier in the note.

Credit risk arising on transactions with brokers relates to transactions awaiting settlement. Risk relating to unsettled transactions is considered to be small due to the short settlement period involved and the high credit quality of the brokers used. The Board monitors the quality of service provided by the brokers used to further mitigate this risk.

Audited Annual Report & Financial Statements for the year ended 30 September 2019

3. Other Required Disclosures (continued)

3.3 Financial instruments risks (continued)

Credit risk (continued)

All the assets of the Company which are traded on a recognised exchange are held by JP Morgan Chase ("JPM"), the Company's custodian. The board monitors the Company's risk by reviewing the custodian's internal controls reports as described in the Corporate Governance section of this report.

The cash held by the Company is held by JPM. The board monitors the Company's risk by reviewing regularly the internal control reports. Should the credit quality or the financial position of the bank deteriorate significantly the Investment Manager will seek to move the cash holdings to another bank.

There were no significant concentrations of credit risk to counterparties at 30 September 2019 or 2018. No individual investment in a portfolio company exceeded 5.6 per cent of the net assets attributable to the Company's shareholders at 30 September 2019 (2018: 4.9 per cent).

Liquidity risk

The Company's financial instruments include investments in unquoted companies which are not traded in an organised public market, all of which generally may be illiquid. AIM traded equity investments also carry a degree of liquidity risk. As a result, the Company may not be able to liquidate quickly some of its investments in these instruments at an amount close to their fair value in order to meet its liquidity requirements, or to respond to specific events such as deterioration in the creditworthiness of any particular issuer.

The Company's liquidity risk is managed on an ongoing basis by the Investment Manager. The Company's overall liquidity risks are monitored on a quarterly basis by the Board.

The Company maintains sufficient investments in cash and readily realisable securities to pay accounts payable and accrued expenses. At 30 September 2019 these investments were valued at £28,522,000 (2018: £31,786,000).

3.4 Investments in Associates

The Company has chosen not to rebut the presumption that the following holdings are investments in associates, owing to the proportion of equity held and representation on the board representing significant influence over the operations of the company. The investments held are held as part of an investment portfolio, and are therefore measured at fair value through profit and loss, as detailed in note 2.3 rather than using the equity method, as permitted by Section 14 of FRS 102:

Name	Location	Class of Shares held	% of Equity	Profit (£m) No	et Assets (£m)	Results for year ended
Happy Days Consultancy	UK	A Ordinary	31.46	(1.9)	(8.2)	31 December 2018
Armstrong Craven	UK	A, B & C Ordinary	24.02	(0.2)	(0.1)	31 December 2018

3. Other Required Disclosures (continued)

3.5 Related parties

Related party transactions include Management, Secretarial, Accounting and Performance fees payable to the Manager, Gresham House, as disclosed in notes 2.6 and 2.8, and fees paid to the Directors along with their shareholdings as disclosed in note 2.6. In addition, the Manager operates a VCT incentive scheme, detailed in the Management retention section of the Strategic Report on pages 19 and 20, whereby employees of the Manager are entitled to participate in all eligible unquoted investments alongside the Company.

During October and November 2018, Livingbridge VC LLP received £Nil (2018: £16,000) advisory fees, £62,000 (2018: £356,000) directors' fees for services provided to companies in the investment portfolio and incurred abort costs of £50,000 (2018: £42,000) with respect to investments attributable to Baronsmead Second Venture Trust plc.

For the remainder of the year, Gresham House Asset Management Ltd received £121,000 (2018: £Nil) advisory fees, £232,000 (2018: £Nil) directors' fees for services provided to companies in the investment portfolio and incurred abort costs of £26,000 (2018: £Nil) with respect to investments attributable to Baronsmead Second Venture Trust plc.

A related party relationship exists between Baronsmead Second Venture Trust plc and Happy Days Consultancy, owing to the significant influence held over the operations of the company. As at 30 September 2019, the loan balance stood at £6,144,000, including £2,381,000 of capitalised interest.

A related party relationship exists between Baronsmead Second Venture Trust plc and Armstrong Craven, owing to the significant influence held over the operations of the company. As at 30 September 2019, the loan balance stood at £973,000, including £97,000 of capitalised interest.

The Company also holds an investment in Gresham House plc, as part of its quoted portfolio. This investment was made in November 2014, prior to the change of investment manager. For further details on this please refer to the Full Investment Portfolio in the Appendices.

3.6 Segmental reporting

The Company has one reportable segment being investing in primarily a portfolio of UK growth businesses, whether unquoted or traded on AIM.

3.7 Post balance sheet events

The following events occurred between the balance sheet date and the signing of these financial statements:

- 12 million shares were issued on 21 November 2019 at an allotment price of 78.9p under the current offer
- Three full realisations: CR7 Services, realising proceeds of £Nil and making a return of 0.0x cost; Brady, realising proceeds of £0.02 million and making a return of 0.0x cost; and APC Technology Group, realising proceeds of £0.03 million and making a return of 0.3x cost
- Two partial realisations: STM Group, realising proceeds of £0.1 million and making a return of 0.8x cost; and Ideagen, realising proceeds of £2.3 million and making a return of 4.9x cost
- One new investment, Funding Xchange, and two follow on investments, Storyshare Holdings & Tribe, completed totalling £1.2 million
- Purchased 523,908 Ordinary Shares of 10p at a price of 74p per share to be held in Treasury.

Baronsmead Second Venture Trust plc



Audited Annual Report & Financial Statements for the year ended 30 September 2019

Investment policy

The Company's investment policy is to invest primarily in a diverse portfolio of UK growth businesses, whether unquoted or traded on AIM, which are substantially based in the UK, although many of these investees may have some trade overseas.

Investments are made selectively across a range of sectors in companies that have the potential to grow and enhance their value and which will diversify the portfolio.

The Company will make investments in accordance with the prevailing VCT legislation which places restrictions, inter alia, on the type and age of investee companies as well as the maximum amount of investment that such investee companies may receive.

Investment securities

The Company invests in a range of securities including, but not limited to, ordinary and preference shares, loan stocks, convertible securities, and permitted non-qualifying investments as well as cash. Unquoted investments are usually structured as a combination of ordinary shares and loan stocks or preference shares, while AIM-traded investments are primarily held in ordinary shares. No single investment may represent more than 15 per cent (by VCT value) of the Company's total investments.

Liquidity

Pending investment in VCT qualifying investments, the Company's cash and liquid funds are held in permitted non-qualifying investments.

Investment style

Investments are selected in the expectation that the application of private equity disciplines including active management of the investments will enhance value and enable profits to be realised on the sale of investments.

Co-investment

The Company typically invests alongside Baronsmead Venture Trust plc in companies sourced by Gresham House.

The Manager's members and staff invest in unquoted investments alongside the Company. This scheme is in line with current practice of private equity houses and its objective is to attract, recruit, retain and incentivise the Manager's team and is made on terms which align the interests of shareholders and the Manager.

Borrowing powers

Should it be required the Company's policy is to use borrowing for short term liquidity purposes only up to a maximum of 25 per cent of the Company's gross assets, as permitted by the Company's articles of association.

Appendices

Dividend History in the Last Ten Years



^{*} Includes proposed final dividend of 3.5p.

Dividends Paid Since Launch

			Ordinary share		
Period ended	Revenue (p)	Capital (p)	Dividend History per ordinary share (p)	Cumulative dividends (p)	Average total dividend per ordinary share (p)
31/12/2001	2.30	0.00	2.30	2.30	2.30
31/12/2002	2.80	0.00	2.80	5.10	2.55
31/12/2003	2.20	2.00	4.20	9.30	3.10
31/12/2004	1.20	3.30	4.50	13.80	3.45
31/12/2005	2.00	3.50	5.50	19.30	3.86
31/12/2006	1.75	4.75	6.50	25.80	4.30
31/12/2007	2.30	5.20	7.50	33.30	4.76
31/12/2008	2.40	5.10	7.50	40.80	5.10
31/12/2009	1.20	6.30	7.50	48.30	5.37
31/12/2010	2.00	5.50	7.50	55.80	5.58
31/12/2011	1.65	5.85	7.50	63.30	5.75
31/12/2012	0.50	7.00	7.50	70.80	5.90
31/12/2013	3.00	4.50	7.50	78.30	6.02
31/12/2014	1.95	15.05	17.00	95.30	6.81
31/12/2015	0.90	6.60	7.50	102.80	6.85
30/09/2016	0.00	17.00	17.00	119.80	7.61
30/09/2017	0.60	6.90	7.50	127.30	7.60
30/09/2018	0.15	7.35	7.50	134.80	7.59
30/09/2019*	0.65	5.85	6.50	141.30	7.54

^{*} Includes proposed final dividend of 3.5p. Estimated revenue and capital split based on number of shares at 30 September 2019.

Performance Record Since Launch

			Ordinary share		
Period ended	Total net assets £m	NAV per share (p)	Share price (p)	NAVTR per share (p)*	Ongoing charges (%)†
31/12/2001	31.1	93.85	88.00	101.21	2.9
31/12/2002	32.1	94.85	85.50	105.35	3.3
31/12/2003	33.0	97.15	90.00	112.65	3.1
31/12/2004	35.1	106.38	92.50	125.64	3.5
31/12/2005	56.2	117.31	100.50	144.77	3.5
31/12/2006	66.5	130.77	116.50	169.27	3.4
31/12/2007	65.2	120.44	111.50	170.56	3.4
31/12/2008	55.1	102.72	90.50	149.56	3.0
31/12/2009	52.9	97.50	86.25	159.89	3.1
31/12/2010	64.6	106.60	94.25	180.19	3.0
31/12/2011	60.1	100.16	91.25	189.74	3.0
31/12/2012	74.6	111.62	105.38	217.38	3.0
31/12/2013	74.9	113.40	106.25	245.38	3.0
31/12/2014	76.6	101.72	95.00	257.18	2.9
31/12/2015	79.2	106.46	101.00	288.38	3.0
30/09/2016	140.9	92.17	87.13	295.75	2.9
30/09/2017	186.7	94.61	89.50	313.53	2.7
30/09/2018	199.4	92.10	87.75	330.59	2.7
30/09/2019	175.4	77.05	74.50	303.80	2.7

^{*} Net asset value total return (gross dividends reinvested). Source: Gresham House Asset Management Ltd.

Cash Returned to Shareholders

Year subscribed	Cash invested (p)	Income tax reclaim (p)	Net cash invested (p)	Cumulative dividends paid* (p)	Return on cash invested (%)
2001 (January)	100.0	20.0	80.0	141.3	161.3
2005 (March) – C share†	100.0	40.0	60.0	99.5	139.5
2010 (March)	103.1	30.9	72.2	93.0	120.2
2012 (December)	117.4	35.2	82.2	75.0	93.9
2014 (March)	112.4	33.7	78.7	55.0	78.9
2016 (February)	107.2	32.2	75.0	38.5	65.9
2017 (October)	97.5	29.2	68.2	18.5	49.0
2019 (February)	85.3	25.6	59.7	11.0	42.9

The total return could be higher for those shareholders who were able to defer a capital gain on subscription and the net sum invested may be less.

[†] Figures from 31 December 2012 onwards are based on the new AIC guidelines for the calculation of ongoing charges.

[†] Dividends paid to C shareholders post conversion have been adjusted by the conversion ratio (0.85642528).

^{*} Includes proposed final dividend of 3.5p.

Appendices

Full Investment Portfolio

		Original	Accounting	30 September 2019	30 September 2018		% of Equity held by Baronsmead	% of Equity
		Book cost [†]	Book cost [†]	Valuation	Valuation	% of net	Second Venture	% or Equity held by
Company	Sector	£′000	£′000	£′000	£'000	assets	Trust plc	all funds#
Unquoted								
Carousel Logistics Ltd	Business Services	2,336	2,967	9,812	5,929	5.6	14.7	26.7
Happy Days Consultancy Ltd	Healthcare & Education	4,180	4,482	6,144	6,214	3.5	31.5	57.2
Pho Holdings Ltd	Consumer Markets	2,422	3,435	5,391	5,052	3.1	15.8	28.6
Glide Ltd	TMT	2,500	2,731	4,892	3,750	2.8	4.0	8.1
Ten10 Group Ltd	Business Services	2,331	2,626	4,185	3,375	2.4	11.4	20.8
Custom Materials Ltd (trading as Moteefe)	TMT	1,952	1,952	3,664	1,054	2.1	8.9	16.1
IWP Holdings Ltd	Business Services	1,587	1,587	1,587	_	0.9	4.2	9.0
SilkFred Ltd	Consumer Markets	966	966	1,585	865	0.9	2.8	5.0
Vinoteca Ltd	Consumer Markets	1,054	1,054	1,054	-	0.6	6.7	14.3
Your Welcome Ltd	TMT	1,030	1,030	1,030	368	0.6	8.3	15.6
Armstrong Craven Ltd	Business Services	905	1,622	972	4,079	0.6	24.0	43.7
TravelLocal Ltd	Consumer Markets	795	795	795	_	0.5	4.5	9.5
SecureCloud+ Ltd	TMT	789	789	789	789	0.4	8.8	16.6
RockFish Group Ltd	Consumer Markets	789	789	789	-	0.4	6.6	12.5
Cisiv Ltd	TMT	789	789	789	_	0.4	9.3	17.5
Tribe Digital Holdings Pty Ltd	TMT	788	788	788	_	0.4	3.5	6.7
CMME Group Ltd	Consumer Markets	1,137	1,204	678	2,375	0.4	7.6	13.9
Storyshare Holdings Ltd	TMT	605	605	605		0.4	18.3	34.9
Samuel Knight International Ltd	Business Services	795	795	595	_	0.3	7.0	15.0
Rainbird Technologies Ltd	TMT	789	789	592	_	0.3	4.1	7.8
Equipsme (Holdings) Ltd	Business Services	579	579	579	421	0.3	5.9	11.2
Yappy Ltd	Consumer Markets	530	530	530	-	0.3	7.8	16.7
Pointr Ltd	TMT	526	526	526	526	0.3	2.8	5.3
Key Travel Ltd	Business Services	255	255	286	263	0.2	0.0	0.0
Munnypot Ltd	TMT	273	273	273	273	0.2	1.5	2.7
CR7 Services Ltd	TMT	2,209	2,209	0	2,306	0.0	1.9	3.4
InterQuest Group plc	Business Services	620	726	0	0	0.0	2.2	4.3
Labrador Ltd	TMT	263	263	0	263	0.0	3.2	6.0
Total unquoted	TIVII	33,794	37,156	48,930	203	27.9	3.2	0.0
<u> </u>		33,/94	37,130	40,930		27.9		
AIM	TMT	1,650	2.467	0.050	0.747	Г 1	2.0	F.O.
Ideagen plc		1,650	2,467	8,950	9,747	5.1	2.8	5.0
Bioventix plc	Healthcare & Education	391	1,190	5,517	6,621	3.1	2.9	5.3
Cerillion plc	TMT	2,200	2,432	4,979	4,689	2.8	9.8	17.8
Inspired Energy plc	Business Services	861	2,682	4,133	5,748	2.4	3.8	6.4
Netcall plc	TMT	2,616	5,983	3,994	9,245	2.3	10.3	17.2
IDOX plc	TMT	1,028	2,972	3,496	3,915	2.0	2.5	3.9
Synnovia plc (formerly Plastics Capital plc)	Business Services	2,539	2,673	3,106	2,800	1.8	6.5	10.6
Anpario plc	Healthcare & Education	662	2,239	3,068	4,602	1.8	4.1	6.0
CloudCall Group plc	TMT	2,608	2,478	2,777	1,695	1.6	7.2	13.0
Dods (Group) plc	TMT	3,268	4,253	2,673	4,318	1.5	7.4	12.3
Everyman Media Group plc	Consumer Markets	956	1,010	2,098	2,583	1.2	1.6	2.9
Vianet Group plc	Business Services	2,092	1,724	1,907	1,824	1.1	5.8	9.5
Diaceutics plc	Healthcare & Education	1,590	1,590	1,904	-	1.1	3.0	5.7
Entertainment Al plc	TMT	1,590	1,590	1,767	-	1.0	7.1	13.3
Wey Education plc	Healthcare & Education	523	516	1,567	2,090	0.9	10.9	19.9
IXICO plc	Healthcare & Education	825	825	1,473	766	0.8	6.3	11.4
Driver Group plc	Business Services	1,529	1,747	1,466	2,288	0.8	5.6	9.8
CentralNic Group plc	TMT	1,122	1,354	1,382	1,468	0.8	1.6	2.9
Property Franchise Group plc	Consumer Markets	838	1,032	1,325	1,174	0.8	3.2	5.9
SysGroup plc	TMT	1,579	1,578	937	1,089	0.5	5.1	9.3

Full Investment Portfolio (continued)

		Original Book cost†	Accounting Book cost [†]	30 September 2019 Valuation	30 September 2018 Valuation	% of net	% of Equity held by Baronsmead Second Venture	% of Equity held by
Company	Sector	£′000	£′000	£′000	£′000	assets	Trust plc	all funds#
AIM (continued)								
Begbies Traynor Group plc	Business Services	545	513	936	870	0.5	0.9	1.8
Access Intelligence plc	Business Services	716	716	932	933	0.5	2.9	5.2
Fulcrum Utility Services Ltd	Business Services	438	1,650	917	2,230	0.5	1.6	1.8
Eden Research plc	Business Services	1,100	1,105	885	1,127	0.5	5.2	9.4
Castleton Technology plc	TMT	247	499	849	943	0.5	1.1	2.1
Rosslyn Data Technologies plc	TMT	527	527	842	995	0.5	6.1	11.0
Belvoir Lettings plc	Consumer Markets	919	826	797	789	0.5	2.2	3.9
The Panoply Holdings plc	TMT	660	660	758	_	0.4	1.8	3.4
Beeks Financial Cloud Group plc	TMT	413	413	709	1,040	0.4	1.6	2.9
Fusion Antibodies plc	Healthcare & Education	550	550	436	456	0.3	3.0	5.5
Open Orphan plc (formerly Venn Life Sciences Holdings plc)	Healthcare & Education	1,496	1,488	432	342	0.2	2.8	5.1
Gama Aviation plc	Business Services	1,004	1,171	416	1,104	0.2	0.9	1.7
Scholium Group plc	Consumer Markets	1,100	682	407	495	0.2	8.1	14.7
Collagen Solutions plc	Healthcare & Education	551	551	386	305	0.2	2.5	4.5
STM Group plc	Business Services	466	418	374	938	0.2	1.1	2.2
LoopUp Group plc	TMT	616	640	339	2,402	0.2	1.1	2.0
Science In Sport plc	Consumer Markets	352	330	309	428	0.2	0.5	0.9
PCI-PAL plc	TMT	495	495	286	275	0.2	2.6	4.7
KRM22 plc	TMT	550	550	275	594	0.2	2.9	5.2
Gresham House plc*	Business Services	137	145	273	229	0.2	0.2	0.3
Synectics plc	Business Services	481	373	273	363	0.2	1.0	2.1
MXC Capital Ltd	Business Services	276	308	220	143	0.1	0.3	0.6
I-nexus Global plc	TMT	688	688	218	618	0.1	2.9	5.4
Tasty plc	Consumer Markets	2,033	6,085	160	701	0.1	3.5	5.4
One Media iP Group plc	TMT	276	180	122	163	0.1	2.0	3.6
Hawkwing plc (formerly TLA Worldwide plc)	Business Services	2,136	3,429	106	637	0.1	7.4	12.5
Brady plc	TMT	653	702	99	729	0.1	1.3	2.0
Zoo Digital Group plc	TMT	817	586	82	127	0.0	0.1	0.3
Adept4 plc	TMT	535	359	81	55	0.0	1.4	2.6
Totally plc	Healthcare & Education	86	197	45	114	0.0	0.3	0.5
Mi-Pay Group plc	Business Services	800	474	42	61	0.0	1.4	2.8
APC Technology Group plc	Business Services	2,638	946	31	23	0.0	0.2	0.3
Total AIM		54,768	70,591	71,556		40.8	3.1	
Collective investment vehicles		- 1,1 - 1	,	,				
LF Gresham House UK Micro Cap Fund		6,189	10,335	22,573	24,229	12.9		
BlackRock Sterling Liquidity Fund		8,765	8,765	8,765	15,345	5.0		
JPMorgan Sterling Liquidity Fund		8,765	8,765	8,765	15,345	5.0		
LF Gresham House UK Multi Cap Fund		2,500	2,500	2,999	2,977	1.7		
LF Gresham House UK Smaller Companies Fund	1	2,500	2,500	2,516	2,5,7	1.4		
Total collective investment vehicles		28,719	32,865	45,618		26.0		
Total investments		117,281	140,612	166,104		94.7		
Net current liabilities		117,201	170,012	9,272		5.3		
Net assets				175,376		100.0		

[†] The original cost column provides the combined cost of investments made by BVCT3, BVCT4 and BVCT5 prior to the merger of the three VCT's to become BSVT. This is included for information purposes for shareholders reviewing the portfolio.

The accounting cost column ties into the investment note on page 52 of these accounts. For investments owned before the assets of BVCT 4 and BVCT 5 were acquired by BVCT 3 the accounting book cost is a sum of the original cost of the investment held in BVCT 3 and the market value of the investment in BVCT 4 & BVCT 5 at the date of each of the mergers.

[#] All funds managed by the same investment manager, Gresham House Asset Management Ltd.

^{*} Acquired November 2014, pre change of Investment Manager on 30 November 2018.

Glossary

AIM	The Alternative Investment Market, a sub-market of the London Stock Exchange
	designed to help smaller companies access capital from the public market.
Annual Dividend Yield	The rate of dividend paid/declared for financial year divided by opening net
	asset value per share.
Book Cost (Original)	Total acquisition value, including transaction costs, less the value of any
	disposals or capitalised distributions allocated on a weighted average cost basis.
Book Cost (Accounting)	The original book cost of an asset, rebased to the value at which it was used in
	a subsequent transaction, such as a transfer between entities.
Collective Investment Vehicle	An entity which allows investors to pool their money, investing the pooled
	funds on their behalf.
Discount/Premium	If the share price is lower than the NAV per share it is said to be trading at a
	discount. The size of the Company's discount is calculated by subtracting the
	share price from the NAV per share and is usually expressed as a percentage of
	the NAV per share. If the share price is higher than the NAV per share, this
	situation is called a premium.
EBITDA	Earnings before Interest, Tax, Depreciation and Amortisation – a proxy for the
	cash flow generated by a business, most commonly used for businesses that do
	not (yet) generate operating or shareholder profits.
IFA	Independent Financial Advisors, professionals who offer independent advice to
	their clients and recommend suitable financial products.
Key Performance Indicators ("KPIs")	A measurable value that demonstrates how effectively the Company is
	achieving core business objectives.
NAV	The total value of all the Company's assets, at current market value, having
	deducted all liabilities at their carrying value.
NAV per share	Total Net Asset Value divided by the number of shares.
NAV total return	A measure showing how the Net Asset Value has performed over a period of
	time, taking into account both capital returns and dividends paid to
	shareholders.
Return on Cash Invested to shareholders	The amount of cash returned to shareholders through income tax reclaimed,
	and cumulative dividends paid, expressed as a percentage of the initial
	investment.
Shares Held in Treasury	Shares in the Company repurchased by itself, reducing the number of freely
	traded shares.
SME	Small and medium-sized entities. These are independent companies which
	meet two of the three recognition criteria for small or medium companies
	according to EU Legislation.
TMT	Technology, Media and Telecommunications
Total Assets	All assets, both current and non-current. An asset is an economic resource
	owned by an entity that can lead to an increase in economic value.
VCT Value	The value of an investment when acquired, rebased if the holding is added to or
	any payment is made which causes an increase or decrease in its value.
80 per cent test	Ensuring that the Company meets the requirement to hold 80 per cent of its investments in qualifying holdings.

Baronsmead Second Venture Trust plc

Audited Annual Report & Financial Statements for the year ended 30 September 2019

NAV total return reconciliation	Q1	Q2	Q3	Q4
Opening NAV Total return (p)	330.6	291.4	304.8	312.1
NAV movement (p)	(12.3)	(0.9)	2.5	(6.4)
Dividend (p)	0.0	5.4	0.0	3.7
Total return (p)	(12.3)	4.5	2.5	(2.7)
Change in NAV Total return (p)	(39.2)	13.4	7.3	(8.3)
Closing NAV Total return (p)	291.4	304.8	312.1	303.8

AIC methodology: The NAV total return to the investor, including the original amount invested (rebased to 100) from launch, assuming that dividends paid were reinvested at the NAV of the Company at the time the shares were quoted ex-dividend

Shareholder Information and Contact Details

Warning to Shareholders

Many companies are aware that their shareholders have received unsolicited phone calls or correspondence concerning investment matters. These are typically from "brokers" based overseas who target UK shareholders offering to sell them what often turn out to be worthless or high risk shares in US or UK investments. They can be very persistent and extremely persuasive. Shareholders are therefore advised to be very wary of any unsolicited advice, offers to buy shares at a discount or offers for free company reports.

Please note that it is very unlikely that either the Company or the Company Registrar, Computershare, would make unsolicited telephone calls to shareholders and that any such calls would relate only to official documentation already circulated to shareholders and never in respect of investment "advice".

If you are in any doubt about the veracity of an unsolicited phone call, please call either the Company or the Registrar at the numbers provided below.

Shareholder Account Queries

The Registrar for **Baronsmead Second Venture Trust plc** is Computershare Investor Services PLC ("Computershare"). The Registrar will deal with all of your queries with regard to your shareholder account, such as:

- Change of address
- Latest share price
- Your current share holding balance
- Your payment history, including any outstanding payments
- Your payment options (cheque, direct payment to your bank/building society account, reinvestment)
- Paper or electronic communications
- Request replacement cheques or share certificates (for which there may be additional administrative and other charges)

You can contact Computershare with your queries in several ways:

Telephone:	0800 923 1534	 This is an automated self-service system It is available 24 hours a day, 7 days a week You should have your Shareholder Reference Number ("SRN") to hand, which is available on your share certificate and dividend tax voucher and which you should always keep confidential for security reasons Press '0' if you wish to speak to someone
		The Contact Centre in Bristol is available on UK business days between 8.30am – 5.00pm Monday to Friday
On-line:	Investor Centre www.investorcentre.co.uk	 Computershare's secure website, Investor Centre, allows you to manage your own shareholding online You will need to register to use this service on the Investor Centre website You should have your SRN to hand, which is available on your share certificate and dividend tax voucher and which you should always keep confidential for security reasons
Email:	web.queries@computershare.co.uk	
Post:	Computershare Investor Services PLC The Pavilions Bridgwater Road Bristol BS99 6ZZ	

Baronsmead Second Venture Trust plc

Audited Annual Report & Financial Statements for the year ended 30 September 2019

Share Price

The Company's shares are listed on the London Stock Exchange. The mid-price of the Company's shares is given daily in the Financial Times in the Investment Companies section of the London Share Service. Share price information can also be obtained from the link on the Company's website and many financial websites.

Calendar

27 February 2020 Annual General Meeting

May 2020 Announcement and posting of Interim report for the six months to 31 March 2020

November 2020 Announcement of final results for year to 30 September 2020

Additional Information

The information provided in this report has been produced in order for shareholders to be informed of the activities of the Company during the period it covers. Gresham House Asset Management Ltd does not give investment advice and the naming of companies in this report is not a recommendation to deal in them.

Baronsmead Second Venture Trust plc is managed by Gresham House Asset Management Ltd which is Authorised and regulated by the FCA. Past performance is not necessarily a guide to future performance. Stock markets and currency movements may cause the value of investments and the income from them to fall as well as rise and investors may not get back the amount they originally invested. Where investments are made in unquoted securities and smaller companies, their potential volatility may increase the risk to the value of, and the income from, the investment.

Secondary Market in the Shares of Baronsmead Second Venture Trust plc

The Company's shares can be bought and sold in the same way as any other quoted company on the London Stock Exchange via a stockbroker.

The market makers in the shares of Baronsmead Second Venture Trust plc are:

Panmure Gordon & Co. 020 7886 2500 (the Company's broker)

Winterflood 020 3400 0251

Qualifying investors* who invest in the existing shares of the Company can benefit from:

- Tax free dividends;
- Realised gains are not subject to capital gains tax (although any realised losses are not allowable);
- No minimum holding period; and
- No need to include VCT dividends in annual tax returns.

The UK tax treatment of VCTs is on a first in first out basis and therefore tax advice should be obtained before shareholders dispose of their shares and also if they deferred a capital gain in respect of new shares acquired prior to 6 April 2004.

 $^{^{*}}$ UK income tax payers, aged 18 or over, who acquire no more than £200,000 worth of VCT shares in a tax year.

Corporate Information

Directors

John Davies (Chairman)[‡] Anthony Townsend Ian Orrock[‡] Malcolm Groat^{*} Sarah Fromson

Secretary

Gresham House Asset Management Ltd

Registered Office

5 New Street Square London EC4A 3TW

Investment Manager

Gresham House Asset Management Ltd 5 New Street Square London EC4A 3TW

Registered Number

04115341

Registrars and Transfer Office

Computershare Investor Services PLC The Pavilions Bridgwater Road Bristol BS99 6ZZ Tel: 0800 923 1534

Brokers

Panmure Gordon & Co One New Change London EC4M 9AF Tel: 020 7886 2500

Auditor

KPMG LLP Saltire Court 20 Castle Terrace Edinburgh EH1 2EG

Solicitors

Dickson Minto W.S. Broadgate Tower 20 Primrose Street London EC2A 2EW

VCT Status Adviser

PricewaterhouseCooper LLP 1 Embankment Place London WC2N 6RH

Website

www.baronsmeadvcts.co.uk

[‡] Chairman of Management Engagement and Remuneration Committee, Chairman of the Nomination Committee

^{*} Chairman of the Audit Committee

[†] Senior Independent Director

